



## **Disclaimer**

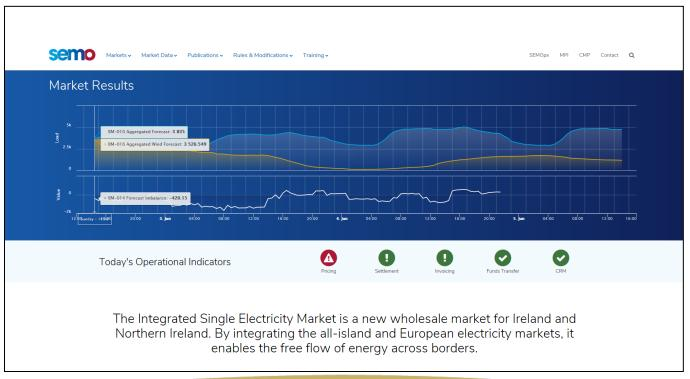
- Whilst every effort is made to provide information that is useful and care has been taken in the preparation of the information, EirGrid and SONI give no warranties or representations, expressed or implied, of any kind, with respect to the contents of this document, including without limitation, its quality, accuracy and completeness.
- Prior to taking business decisions, interested parties should not rely on the data set out in this document as a substitute for obtaining separate and independent advice in relation to the matters covered by this document. Information in this document does not amount to a recommendation or advice in respect of any possible investment. The use of information contained within this document for any form of decision making is done at the user's own risk. This should be read in conjunction with the Capacity Market Code.
- EirGrid and SONI and their respective advisers, consultants and other contributors to this document (or their respective associated companies, businesses, partners, directors, officers or employees) hereby exclude to the fullest extent permitted by law, all and any liability for any errors, omissions, defects or misrepresentations in the information contained in this document, or for any loss or damage suffered by persons who use or rely on such information (including by reason of negligence, negligent misstatement or otherwise).





### Introduction

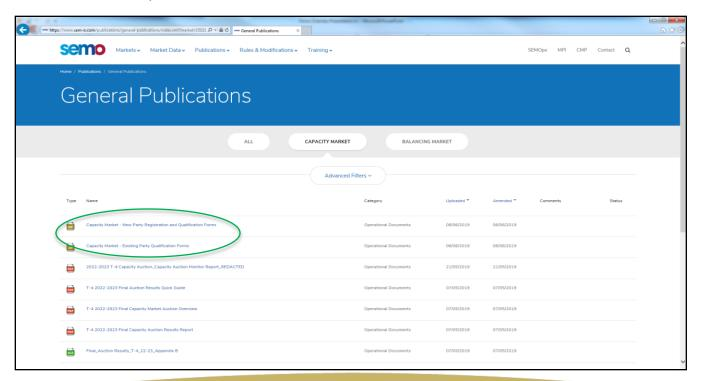
- Capacity Market page on the SEMO website (for CM information and additional resources)
- https://www.sem-o.com/





## Introduction

 Capacity Market Publications page on the SEMO website (for CM Registration and Qualification Forms)





## Where to find the Forms?

 Registration and Qualification Forms can be downloaded here:





## **Upcoming Key Dates**

Table 1 from Capacity Auction Timetable – 2020/2021 T-1 Capacity Auction

Category	Appendix C	Event	Date & Time
Qualification	A.3	Exception Application Date	28/06/2019
Qualification	A.4	Qualification Application Date	28/06/2019
Qualification	A.5	Provisional Qualification Results Date	30/08/2019

Table 1 from Capacity Auction Timetable – 2021/2022 T-2 Capacity Auction

Category	Appendix C	Event	Date & Time
Qualification	A.3	Exception Application Date	28/06/2019
Qualification	A.4	Qualification Application Date	28/06/2019
Review	A.5	Provisional Qualification Results Date	30/08/2019



## nitial Auction Information Pack

Initial Auction Information Pack for 2020/2021 T-1 Capacity Auction

<a href="https://www.sem-o.com/documents/general-publications/Initial-Auction-Information-Pack\_IAIP2021T-1.pdf">https://www.sem-o.com/documents/general-publications/Initial-Auction-Information-Pack\_IAIP2021T-1.pdf</a>

Initial Auction Information Pack for 2021/2022 T-2 Capacity Auction
<a href="https://www.sem-o.com/documents/general-publications/Initial-Auction-Information-Pack\_IAIP2122T-2.pdf">https://www.sem-o.com/documents/general-publications/Initial-Auction-Information-Pack\_IAIP2122T-2.pdf</a>

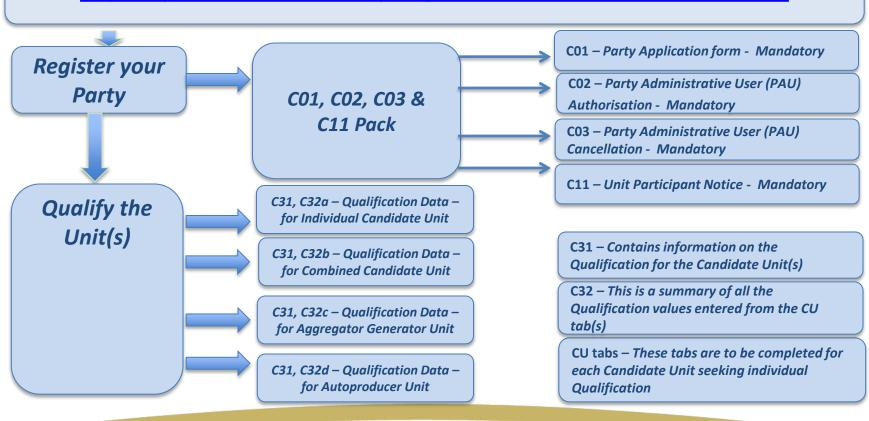
#### The IAIPs contain information on:

- De-Rating Curves
- Final Capacity Requirement
- Locational Capacity Constraints
- Auction Price Cap
- Performance Securities
- Increase and Decrease Tolerance
- Capacity Auction Timetable



## **Breakdown of Qualification Packs**

**Capacity Market - New Party Registration and Qualification Forms** 





## **Breakdown of Qualification Packs**

#### Capacity Market – Existing Party Qualification Forms



New or Existing Capacity?
A Unit is classified as Existing if it is commissioned under the relevant Grid Code, i.e. has an Op Cert to the value applied for.

C11 - Unit Participant Notice - Mandatory

CO2 – Party Administrative User (PAU) Authorisation - Mandatory

CO3 – Party Administrative User (PAU)
Cancellation - Mandatory

C31 – Contains information on the Qualification for the Candidate Unit(s)

C32 – This is a summary of all the Qualification values entered from the CU tab(s)

CU tabs – These tabs are to be completed for each Candidate Unit seeking individual Qualification



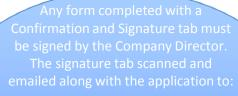


# Implementation Plans for New Capacity

- An Implementation Plan must be completed for each Candidate Unit seeking to qualify New Capacity in the current Capacity Action - Capacity Market Code Section <u>E.7.5.</u>
- Implementation Plan forms are located within the Qualification Packs which can be downloaded from the SEMO website.
- Please refer to <u>Section J.2</u> of the Capacity Market Code for details of required Implementation Plan content.







#### CapacityMarket@sem-o.com

(for Existing Parties Qualification Forms)

#### CapacityMarketRegistration@

sem-o.com (for new Parties
 Registration Forms)

If you have any questions specific to your qualification forms, please ensure you submit them to the Capacity Market email address before the Qualification deadline.

Guidance notes are included along with some data entry cells to ensure full understanding of what is being requested.

"Read Me" guide in the first tab. It provides an explanation of what each form contains and details about completing it.





## Capacity Market Platform (CMP)

- All Capacity Auctions will take place via an online program known as the Capacity Market Platform (CMP). CMP is provided by the vendor Unicorn Systems.
- Access to CMP is granted through the registration process. All users will require a <u>user name</u>, <u>password</u> and <u>digital certificate</u> in order to log into the CMP successfully.
- There are 3 types of user access:
- Capacity Market Participant Trading User (CMP Guide)
  <a href="https://www.sem-o.com/documents/general-publications/Capacity-Market-CMPT-Guide.pdf">https://www.sem-o.com/documents/general-publications/Capacity-Market-CMPT-Guide.pdf</a>
- Capacity Market Participant Reporting User (CMP Guide)
  <a href="https://www.sem-o.com/documents/general-publications/Capacity-Market-CMPR-Guide.pdf">https://www.sem-o.com/documents/general-publications/Capacity-Market-CMPR-Guide.pdf</a>
- Capacity Market Participant Administrator User (CMP Guide)
  <a href="https://www.sem-o.com/documents/general-publications/Capacity-Market-CMPA-Guide.pdf">https://www.sem-o.com/documents/general-publications/Capacity-Market-CMPA-Guide.pdf</a>



## Capacity Market Platform (CMP)

#### Tips for accessing CMP successfully:

- Please open the browser using Google Chrome.
- ✓ The related Certificate should appear on the screen. Please ensure you select the correct Certificate.
- ✓ Click on "Guest" this will bring you to login page. If you have selected the correct Certificate the Username will be pre-populated. Note If the user name has not pre-populated and you type it in, this will disable your account.
- ✓ Please insert your password.
- ✓ CMP opens.





## **Capacity Market Platform (CMP)**

- ✓ Each CMPA User is responsible for managing user access as required on behalf of the Party. In order to have CMPA access, the Participant must be a Party Authorised User (PAU) or have been granted CMPA access. A PAU form is completed with the Registration Pack.
- CM Team will set up only PAUs for a Party granting them full access to CMP, including CMPA rights:
  - PAU sends an email to the <u>Capacity Market Mailbox</u> requesting access to CMP.
  - PAU will be issued a digital Certificate to install onto their PC along with a guide to installing.
  - > PAU then sends the Serial number and valid to/from dates of the Certificate.
  - CM Team complete the PAU set up.
- Subsequently, a PAU maintains user access on behalf of the Party and only Certificates are requested from the CM Team, as per the CMPA guide.
- ✓ Please ensure that requests relating to CMP access come directly from the affected user or from the PAU.
- ✓ Please note the same digital Certificate is used for <u>both</u> BM and CM Platforms. Therefore, please do not request the Certificates twice from different teams, in order to avoid access issues.
- If you have recently requested and installed a new Certificate, please ensure to forward details (the Serial number and valid to/from dates), so that your access to CMP can be updated.
- Note You are able to use the same cert on several computers. Details on the steps to follow can be provided on request.
- Users will not be required to access the CMP until the Provisional Qualification Results Date. We recommend users log into the CMP a week or two before the Provisional Qualification Results Date to ensure access.



## **Questions**





## **Useful Links**

- CMC and CM Agreed Procedures
- 2020/2021 T-1 Capacity Auction <u>Timetable</u>
- 2021/2022 T-2 Capacity Auction <u>Timetable</u>
- 2020/2021 T-1 Capacity Auction Initial Auction Information Pack
- 2021/2022 T-2 Capacity Auction Initial Auction Information Pack
- Capacity Market A Helicopter Guide to Understanding the Capacity Market
- Capacity Market The Quick Guide to Understanding Qualification
- Capacity Market A Helicopter Guide for the Capacity Auction
- Capacity Market Platform CMP Access User Guide Symantec Troubleshooting
- Export, Import and Renew Security Certificates PKI



## **Capacity Market Contact Details**



#### **Email Correspondence directly to Capacity Market Operations Front Office:**

<u>CapacityMarket@sem-o.com</u> for Qualification queries <u>CapacityMarketRegistration@sem-o.com</u> for Registration queries



#### **Phone Correspondence for I-SEM Project:**

**ROI:** 1800 726772 **NI:** 0800 0726772

International: +353 (1) 2370584

Subscribe to Email Alerts for the Capacity Market.

