

Table of Contents

1.	EXECUTIVE SUMMARY	4
2.	MONTHLY STATISTICS	5
	CODE BREACHES	
	JOINING AND TERMINATING PARTIES AND UNITS	_
	SUSPENSION OF PARTICIPANTS	
3.	FINANCIAL STATISTICS	
	TOTAL CHARGES FOR EACH CURRENCY	
	TOTAL PAYMENTS FOR EACH CURRENCY	
	TOTAL BALANCING COSTS	
	CUMULATIVE IMPERFECTIONS COSTS VS BUDGET	10 11
	FINANCIAL CHANGES BETWEEN INITIAL SETTLEMENT AND SUBSEQUENT RERUNS	
	3.1.1 Energy Market	
	3.1.2 Capacity Market	
4.	HELPDESK CALL STATISTICS	21
5.	DISPUTES AND QUERIES	22
	5.1.2 Data Queries	
	5.1.3 Settlement Queries	. 22
6.	CENTRAL SYSTEMS	23
	6.1 Proportion of Default Data Used	23
	6.2 PROPORTION OF ESTIMATED METER DATA USED IN INITIAL SETTLEMENT AND RESETTLEMENT	_
	6.3 LIST OF SYSTEM ERRORS AND RE-RUNS	
	6.3.2 System Errors	
	6.4 OPERATIONAL TIMINGS	
	6.4.1 MSP Postings August 2015	
	6.4.2 MSP Algorithms	
	6.4.3 Settlement Postings August 2015	.28 20
	6.5.2 Release SEM R2.7.0 (To be deployed 2 nd October 2015)	
7.		
•	7.1 DISASTER RECOVERY/BUSINESS CONTINUITY TESTS	
	7.3 COMMUNICATIONS OR SYSTEMS FAILURES	
	7.4 DENIAL OF SERVICE ATTACKS	30
	7.5 SUBMISSION OF PARAMETERS TO RAS FOR APPROVAL	30
8.	APPENDIX A: DETAIL OF CODE BREACHES	31
	MARKET PARTICIPANT	
	DATA PROVIDER	_
	SEMO - PRICING AND SCHEDULING	
	SEMO - SETTLEMENTS	_
	SEMO - CREDIT MANAGEMENT	
	SEMO - OTHER	
9.	APPENDIX B: LIST OF QUERIES BY TYPE	33
10.	APPENDIX C: LIST OF ALL SYSTEM ERRORS AND FAILURES	34
11.	APPENDIX D: DETAILS OF OPERATIONAL TIMINGS	35
	MARKET SCHEDULE AND PRICE RUNS	
	SETTLEMENT RUNS	

12.	APPENDIX E: IMPERFECTIONS CHARGE	.37
13.	APPENDIX F: DEFAULT COMMERCIAL OFFER DATA USED	.47
14.	APPENDIX G: TOTAL CHARGES AND PAYMENTS DATA	.51
15.	APPENDIX H: FULL BALANCING COSTS	.54
	Trading MarketCapacity Market	
16.	APPENDIX I: MSP ALGORITHMS	.56

1. Executive Summary

This Single Electricity Market Operator's (SEMO) report covers the month of operation of August 2015 and is published in accordance with the Single Electricity Market (SEM) Committee decision and Clause 2.144 of the Trading and Settlement Code.

During the month of August 2015, Settlements had no late publications as per the Trading and Settlement code.

146 general queries were received in August 2015. During the same period 144 general queries were resolved.

There were 11 defaults by Participants during August 2015. The largest of these was an Energy Initial invoice for €105, 954.16 which was remedied the same day.

Formal queries continue to be answered well within the timelines stipulated in the Trading and Settlement (Code).

2. Monthly Statistics

Code Breaches

Breaches of the Trading & Settlement Code were noted in the following areas.

Code Breaches							
	Area Major Minor						
Data Providers		-	2				
Market Participants	Pricing & Scheduling	-	-				
	Settlement	-	-				
	Funds Transfer						
	-	-					
SEMO	Pricing & Scheduling	-	2				
	Settlement	-	-				
	Funds Transfer	-	-				
	Credit Risk Management	-	-				
	Other	-	-				
Total		10	4				

Table 1 - Code Breaches

Further details of each of the code breaches noted above are set out in Appendix A

Key:

- Major Breach late publishing of invoices, default notices issued for non-payment or similar.
- Minor Breach deadlines not met, but no financial implication to Participants. This includes late posting of pricing and settlement runs.

Joining and Terminating Parties and Units

No new Parties joined the Market in August 2015.

There were no terminating parties in August 2015.

There was one new unit effective in the Market in August 2015.

- PT_400168 - Captured Carbon - EWIC Interconnector Unit

There was one unit which de-registered from the Market in August 2015.

- PT_400030/GU_400310 - North Wall Generator Unit

Suspension of Participants

There have been no Suspension Orders issued by the Market Operator at this time.

3. Financial Statistics

Total Charges for Each Currency

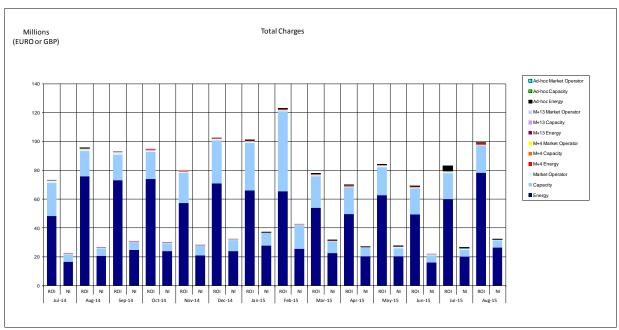


Figure 1 - Total Charges for Each Currency

Market	August 2015		
	ROI	NI	
Energy	€78,361,586	£26,593,706	
Capacity	€18,780,407	£4,803,877	
Market Operator	€706,070	£717,392	
M+4 Energy	€980,270	£96,278	
M+4 Capacity	€57,625	£20,146	
M+4 Market Operator	€1,114	£294	
M+13 Energy	€78,107	£11,711	
M+13 Capacity	€15,467	£2,659	
M+13 Market Operator	€705	£109	
Ad-hoc Energy	€100,608	£1,580	
Ad-hoc Capacity	€0	£0	
Ad-hoc Market Operator	€0	£0	
Total	€99,081,958	£32,247,753	

Table 2 - Total Charges for Each Currency

Notes relating to Table 2 and 3:

- Month of inclusion based on Invoice Date.
- Amounts are after application of Settlement Reallocations.
- Previous month's data is available in <u>Appendix G</u>.

Millions (EURO or GBP) | Mathoc Market Operator | Mathoc Capacity | Mathoc Energy | Mills Sengry | Mills Sengr

Total Payments for Each Currency

Figure 2 - Total Payments for Each Currency

Market	August 2015		
	ROI	NI	
Energy	€78,593,342	£18,174,076	
Capacity	€17,976,727	£5,392,404	
M+4 Energy	€1,942	£13,263	
M+4 Capacity	€806,816	£191,650	
M+4 Market Operator	€62,842	£15,986	
M+13 Energy	€1,062	-£295	
M+13 Capacity	€78,107	£11,711	
M+13 Market Operator	€15,447	£2,643	
Ad-hoc Energy	€705	£110	
Ad-hoc Capacity	€0	£0	
Ad-hoc Market Operator	€0	£0	
Total	€97,536,988	€23,801,549	

Table 3 - Total Payments for Each Currency

Total Balancing Costs

Balancing Costs arise in the Energy and Capacity markets when the summed payments to the SEM from Participants in respect of their Supplier Units do not meet the summed payments to Participants from the SEM in respect of their Generator Units.

Although, it is intended the Energy Payments and Energy Charges should be balanced through the mechanism of the Error Supplier Unit in each jurisdiction, because Energy Payments are made against Market Schedule Quantities while the Error Supplier Unit volumes are calculated against Metered Generation, the different application of Loss Factors means that there is frequently an imbalance between the Energy Payments and Energy Charges.

With regard to the Energy Settlement, the Balancing Costs have been calculated as follows for the entire month:




Table 4 - Balancing Costs for Energy Settlement

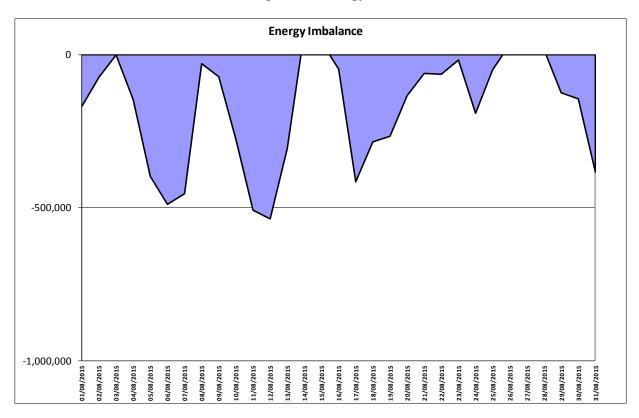


Figure 3 - Energy Imbalances

The full Balancing Cost of the SEM is determined by the summation of the daily payment amounts for Energy Imbalance, Constraint Payments, Uninstructed Imbalance Payments, and Imperfections Charges combined with the weekly Make Whole Payments and Testing Charges.

Historical values for testing charges have been provided in Appendix E.

The figures for the full Balancing Cost of the SEM since the last Market Operator report are shown below, as well as the VAT Balancing Costs.

In tables 5 and 6 below:

- Positive values indicate Payments were greater than Charges.
- Negative values indicate Charges were greater than Payments.

Date Of Invoice	Week No	SEM Balancing Costs	VAT Balancing Costs
07/08/2015	30	-€671,249.86	€93,842.84
14/08/2015	31	€203,990.07	€52,391.21
21/08/2015	32	-€1,689,320.99	€200,605.60
28/08/2015	33	-€1,328,918.96	€198,118.33

Table 5 - Balancing Costs for Trading Payments and Charges

SEM Balancing Costs are provided based on daily exchange rates, VAT Balancing Costs are based on the Invoicing day exchange rate. VAT Balancing costs exclude Currency Cost related VAT.

It is intended that the algorithms set out in the Trading and Settlement Code will lead to a balanced Capacity Market. However, rounding precisions within the systems may result in an imbalance being introduced into the equations. This imbalance may lead to funding requirements to ensure that all payments out are made as per the terms of the Code.

With regard to the Capacity Settlement, the Balancing Costs have been as follows:

August 2015			
Capacity Charges	-€37,942,112.60		
Capacity Payments	37,941,835.45		
Balancing Costs	-€277.15		
VAT	-€7,300.66		

Table 6 - Balancing Costs for Capacity Settlement

Historical figures, the current financial year full Balancing Costs for both Trading and Capacity are provided in Appendix H. VAT Balancing costs exclude Currency Cost related VAT.

Total Currency Costs

Currency Costs in the SEM are calculated with respect to the difference in Exchange Rates due to two components:

1) Invoice Currency Costs: - in respect of the difference between the Trading Day Exchange Rate (and Annual Capacity Exchange Rate in respect of Capacity Settlement) and the Exchange Rate on the Date of Invoice (being the date of issue of the Invoice) for Trading Payments and Charges.

2) Payment Period Currency Costs: - in respect of the difference between the Exchange Rates between the Date of Invoice and the Date of Payment.

Although the Code uses the term Currency Cost, the currency differences may end up as a benefit or a cost to the Participant depending on how the Exchange Rate fluctuates between the Billing Period, Invoice Date and Payment Date. In the table below, where this value is positive this means there was an overall benefit to Participants, negative values mean there was an overall cost to Participants resulting from trading in two currencies. Figures are shown in Sterling (£).

Last Date Of Billing Period	Date Of Invoice	Week No	Currency Costs For Energy Settlement (Invoice and Payment)	Currency Cost Adjustment for Inter- jurisdictional SRAs	Total Currency Cost
01/08/2015	07/08/2015	30	£9,383.59	£14,995.05	£24,378.63
08/08/2015	14/08/2015	31	-£28,410.60	-£18,406.48	-£46,817.08
15/08/2015	21/08/2015	32	-£30,588.68	£326.19	-£30,262.49
22/08/2015	28/08/2015	33	-£24,659.45	-£33,114.07	-£57,773.52

Table 7 - Total Currency Costs for Trading Payments and Charges

The Total Currency Cost figures detailed above show the Currency Cost for each Billing Period including Invoice Currency Costs, Payment Period Currency Costs, and Inter-jurisdictional SRA Currency Costs.

Over the period of this report Currency Costs for each week represented a benefit to Participants of up to £24,378.63 and a cost of £57,773.52. Whether Currency Costs are a cost or benefit to Participants is directly related to whether the currency is rising or falling between the billing period, invoice date and payment dates.

Settlement Reallocation Agreements between the two currency zones continue to present volatility in the Currency Costs that appear in the Energy market each week. The value of these adjustments is detailed separately above in each Billing Period.

The Currency Costs, for the current financial year, with respect to Initial Capacity Settlement are set out below. Figures are shown in Sterling (£).

Date Of Invoice	Capacity Month	Currency Costs For Capacity Settlement
09/09/2015	Aug 2015	-£50,152.42

Table 8 - Total Currency Costs for Capacity Payments and Charges

Cumulative Imperfections Costs Vs Budget

The value of Cumulative Imperfections Costs Vs Budget is calculated as the sum of Total Constraint Payments, Total Uninstructed Imbalance Payments, Total Testing Charges and

Total Make Whole Payments, as compared against the Total Imperfections Charges, being the weekly budget for these Imperfections Costs.

These values have been collected across the months since the start of the new financial year, 1st October 2014. The values expressed in Euros are as follows.

This table makes use of the values taken from the Initial Settlement Run of Trading payments and charges.

Total Constraint	Total Uninstructed	Total Make Whole	
Payments	Imbalance	Payments	Total Imperfections
€159,826,737.06	-€2,258,116.57	€5,625,681.24	-€169,103,907.98

Table 9 – Cumulative Imperfections Costs Vs Budget

Note: The Total Constraints Payment figure above has been updated to contain Interconnector Unit Gate variables.

This is demonstrated in the figure below.

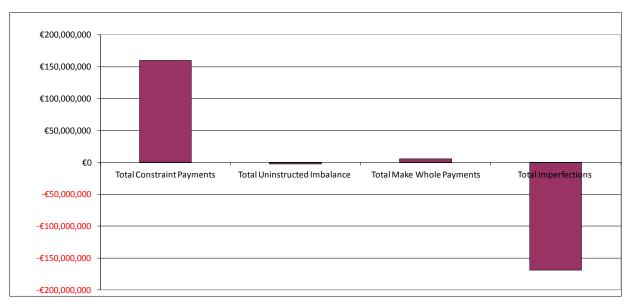


Figure 4 - Cumulative Imperfections Costs Vs Budget

The daily and weekly data that comprised these values is shown in Appendix E.

Financial Changes between Initial Settlement and Subsequent Reruns

The following graphs provide a breakdown of resettlement amounts for the M+4 resettlement period of April 2015 and M+13 resettlement period of July 2014 for Energy and Capacity.

3.1.1 Energy Market

Note: - For Figure 6, 8, 9, net values are shown.

Positive amounts indicate net additional payments by Participants (Charges).

 Negative amounts indicate net additional payment to be made <u>to</u> Participants (Payments).

The reverse is true for Figure 7 & 10

M+4 Resettlement

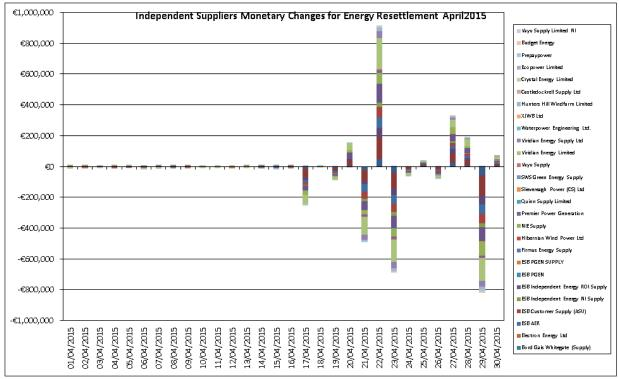


Figure 5 - Independent Suppliers Monetary Changes for Energy Resettlement - April 2015

The above variances relates purely to rounding for Participants between Initial and M+4 Resettlement.

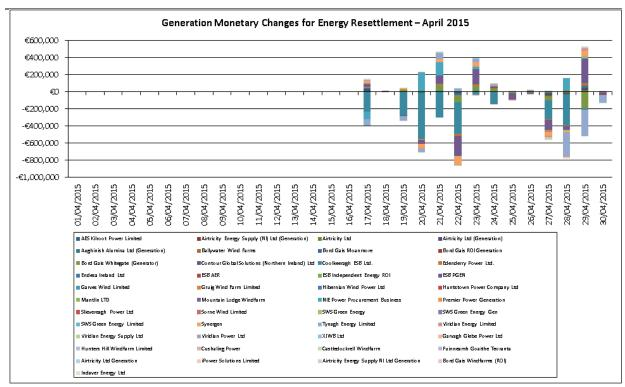


Figure 6 - Generation Monetary Changes for Energy Resettlement - April 2015

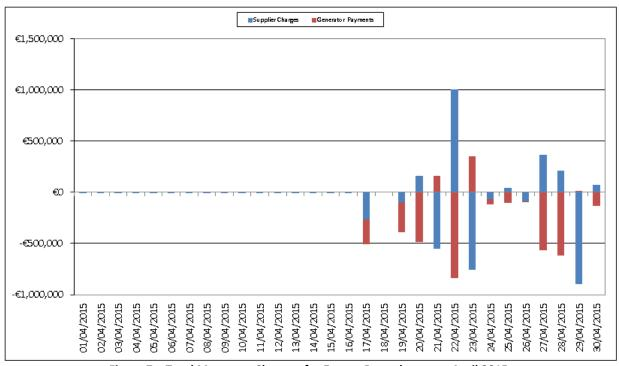


Figure 7 – Total Monetary Changes for Energy Resettlement – April 2015

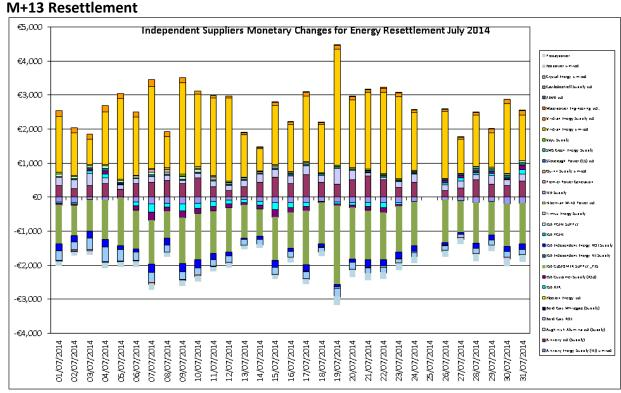


Figure 8 - Independent Suppliers Monetary Changes for Energy Resettlement - July 2014

The above variances relates purely to rounding for Participants between M+4 and M+13 Resettlement.

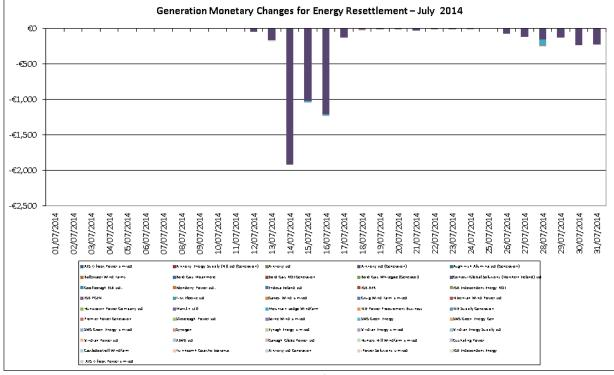


Figure 9 - Generation Monetary Changes for Energy Resettlement - July 2014

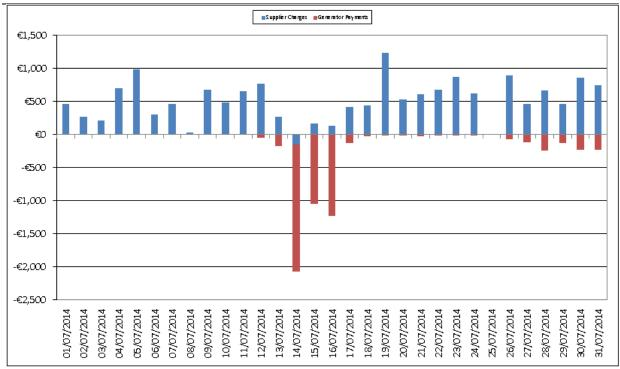


Figure 10 - Total Monetary Changes for Energy Resettlement - July 2014

3.1.2 Capacity Market

Note: - For Figure 12, 13 & 16 net values are shown.

- Positive amounts indicate net additional payments by Participants (Charges).
- Negative amounts indicate net additional payment to be made <u>to</u> Participants (Payments)

The reverse is true for Figure 14 & 22.

The changes in Capacity are graphed below showing the variance in monetary terms as opposed to percentage terms. As the Jurisdictional Error Supply Units can be significantly affected by resettlement, this is more reflective of the monetary redistribution in M+4 and M+13. Please also note that as of June 2011 the Jurisdictional Error Supply Unit (ROI) is now a Retail Supply unit. The Jurisdictional Error Supply Unit (NI) is unchanged.

M+4 Resettlement

Under resettlement, charges originally attributed to the Jurisdictional Error Supplier Units, have now been redistributed among Market Participants.



Figure 11 - Independent Suppliers Monetary Changes for Capacity Resettlement - April 2015

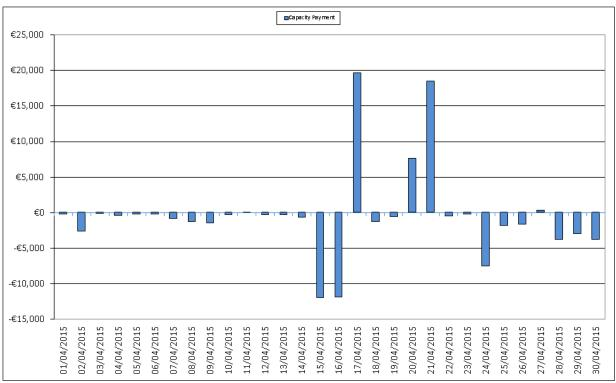


Figure 12 - All Generation Monetary Change for Capacity Resettlement - April 2015

The changes above are driven by updated meter data for Autonomous Price Taker Generators.

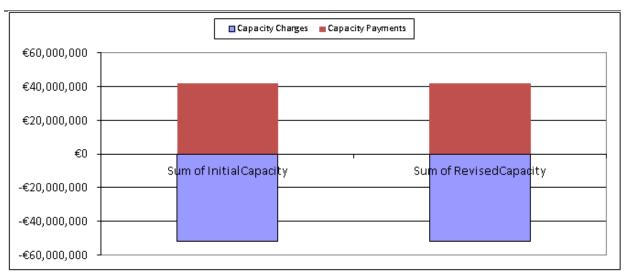


Figure 13 - Comparison of Distribution of Monetary Amounts between Capacity Initial and Resettlement April 2015

The above graph demonstrates that due to all the individual changes to payment and charge amounts on a Supplier or Generator Unit basis, the overall Capacity Market resettlement Charge and Payment amounts have not changed due to resettlement.

M+13 Resettlement ■ Capacity Charges €300 €250 €200 €150 €100 €50 €0 -€50 -€100 02/07/2014 09/07/2014 11/07/2014 20/07/2014 26/07/2014 01/07/2014 03/07/2014 04/07/2014 05/07/2014 06/07/2014 08/07/2014 10/07/2014 13/07/2014 14/07/2014 15/07/2014 16/07/2014 17/07/2014 19/07/2014 21/02/2014 22/07/2014 23/07/2014 27/07/2014 28/07/2014 29/07/2014 30/07/2014 31/07/2014 07/07/2014 12/07/2014 18/07/2014 24/02/2014 25/07/2014

Figure 14 - Independent Suppliers Monetary Changes for Capacity Resettlement – July 2014

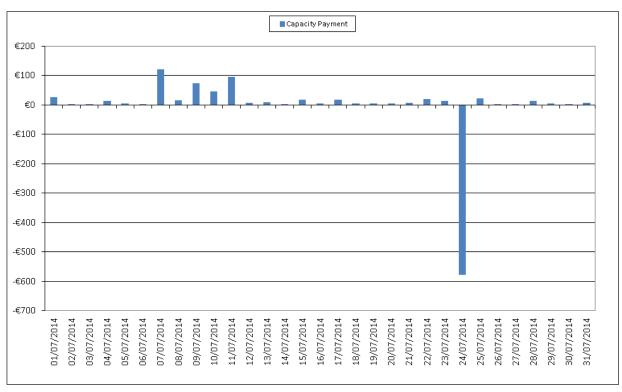


Figure 15 - All Generation Monetary Change for Capacity Resettlement - July 2014

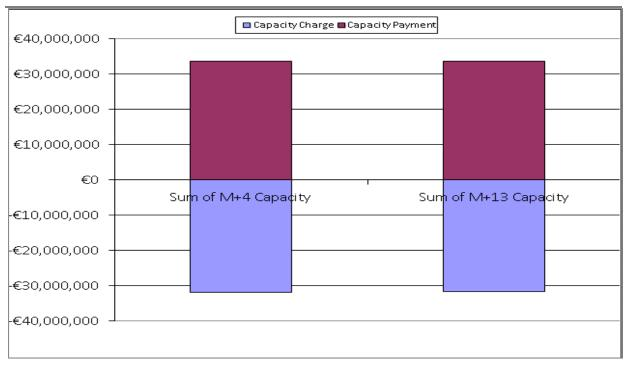


Figure 16 - Comparison of Distribution of Monetary Amounts between M+4 Capacity Resettlement and M+13

Capacity Resettlement – July 2014

The above graph demonstrates despite all the individual changes to payment and charge amounts on a Supplier or Generator Unit basis, the overall Capacity Market resettlement Charge and Payment amounts have not changed due to resettlement.

4. Helpdesk Call Statistics

The statistics presented in Table 10 - Helpdesk Call Statistics covers the month of August 2015.

Market Helpdesk Report: 01/08/15 to 31/08/15

	Received	Resolved within the period	Not Resolved	Resolved in the period	Resolution Time (Working Days)	Resolved On Time
Normal	144	132	12	142	0.92	140
Important	2	2	0	2	0.90	2
Urgent	0	0	0	0	0.00	0
Settlement	2	1	1	1	3.13	1
Credit	0	0	0	0	0.00	0
Dispute	1	0	1	0	0.00	0
Data	1	1	0	1	2.00	1
Total/Average	150	136	14	146	1.39	144

Table 10 - Helpdesk Statistics

Definitions:

- Resolved within the Period refers to queries raised and resolved within the calendar month of August 2015.
- Resolved in the Period refers to queries resolved within August 2015, and includes queries raised before this time.
- Resolution Time (Working Days) refers to average time to resolve, in working days, for this category of query. It is calculated based on all queries for the category, not just August 2015.
- Not Resolved refers to queries raised but not resolved within August 2015.
- *Urgent* are general queries which may have an impact on market operations. SEMO has an internal objective to resolve these within 3 working days; however, this is not mandated service level under the Trading & Settlement Code.
- Disputes are where a dispute has been raised over the outcome of a data or settlement query.

The average resolution time for General Queries has decreased slightly by 0.02 working days in August 2015 to 0.93 from 0.95 working days in May 2015. SEMO has a metric to resolve General Queries within 20 Working Days. These include queries received over the phone and e-mail. There were no queries logged in August 2015 that took over 20 working days to resolve.

Data and Settlement Queries generally continue to be responded to within the timelines required by the Code, i.e. one calendar month. No Formal Query timeline extensions were required during August 2015 with regard to formal Settlement Queries.

5. Disputes and Queries

5.1.1 Disputes

There was one Dispute raised during the month of August 2015.

5.1.2 Data Queries

There was one formal Data Queries raised during the month of August 2015.

5.1.3 Settlement Queries

There were two formal Settlement Queries raised in August 2015. Of the two, one was upheld and have all been resolved.

Торіс	Number Of Queries
Cost Recovery	1
Settlement values for Under Generation	1

Table 11 - Upheld Settlement Queries by topic

- One query relating to cost recovery was raised, this query was not upheld.
- One query relating to settlement values for Under Generation was raised and this was deemed to be of Low Materiality. This will be corrected within M+4 re-settlement.

Unresolved Queries

There are no unresolved data queries and no unresolved settlement queries as at the 10^{th} September 2015.

A full list of all the Data and Settlement queries raised is contained in Appendix B.

6. Central Systems

6.1 Proportion of Default Data Used

On review of the Commercial Offer Data used in the MSP runs, 67.68% of data used was submitted by Participants through the normal Bid-Offer process. 32.32% of the data used was based on Standing Commercial Offer Data. 0.0% of the data used was based on adjusted offer data. None of the data used was based on Default Commercial Offer Data (Default differs from Standing in that it is based on the initial Default data submitted during registration process and not on more recent Standing Data submitted by the Participant through the Market Participant Interface). Details by unit are provided in <u>Appendix F</u>.

6.2 Proportion of Estimated Meter Data used in Initial Settlement and Resettlement

This is not calculable presently.

6.3 List of System Errors and Re-runs

6.3.1 Re-Pricing and Resettlement Runs

There were no Re-Price runs carried out in August 2015.

There were seven Resettlement runs carried out in August 2015.

6.3.2 System Errors

There were 2 Settlement Market Application defects found in August 2015.

SET-SEMO148	DSU-FLG import not working correctly for TS_500034
ABB2015-141154	Install of Oracle Client 11.2.0.4 is missing sqlldr.exe
	program, required for automated export
	of displays

Table 12 – System Errors

Details are provided in Appendix C: List of All System Errors and Failures

6.4 Operational Timings

This section lists the operation timings of MSP software runs and Settlement runs.

There are five run types for MSP software,

- Ex-Ante 1 Indicative, run on Trading Day 1 calendar day,
- Ex-Ante 2 Indicative, run on Trading Day 1 calendar day,
- With In Day 1 Indicative, run on Trading Day,
- Ex-Post Indicative, run on Trading Day + 1 calendar day, and
- Ex-Post Initial, run on Trading Day + 4 calendar days.

The following tables and graphs provide details for the postings of the MSP for August 2015.

6.4.1 MSP Postings August 2015

Process	On Time	< 1 hr late	> 1 hr late	Not done
Gate Close EA	31-31	0	0	0
Post EA1	30-31	1	0	0
Post EA2	30-31	0	0	1
Post WD1	31-31	0	0	0
Post EP1	31-31	0	0	0
Post EP2	31-31	0	0	0

Table 13 - Operational Timings

Process	On Time	< 1 hr late	> 1 hr late	Not done
Gate Close	100%	0%	0%	0%
Post EA1	99%	1%	0%	0%
Post EA2	99%	0%	0%	1%
Post WD1	100%	0%	0%	0%
Post EP1	100%	0%	0%	0%
Post EP2	100%	0%	0%	0%

Table 14 - Operational Timings (% on time)

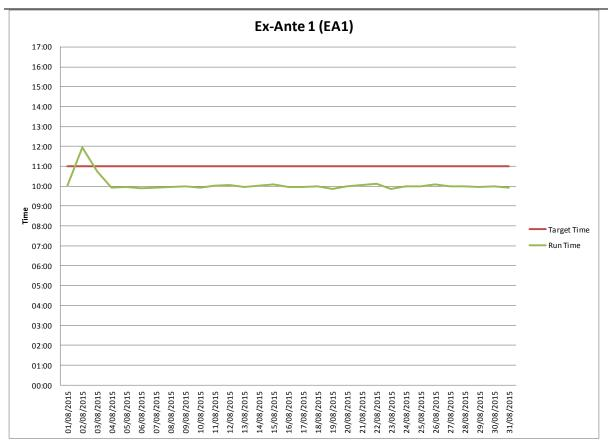


Figure 17 - Ex-Ante 1



Figure 18 - Ex-Ante 2

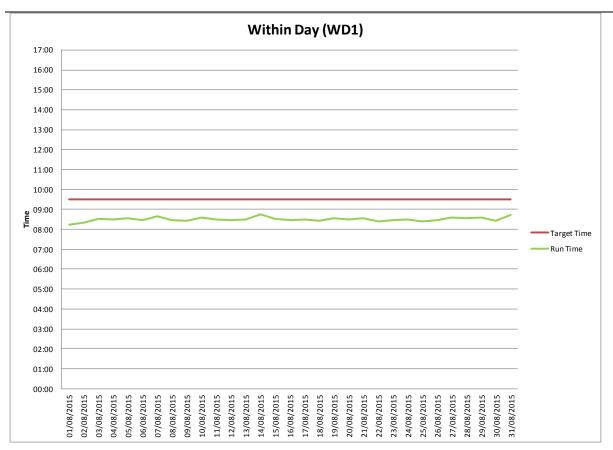


Figure 19 - Within Day 1

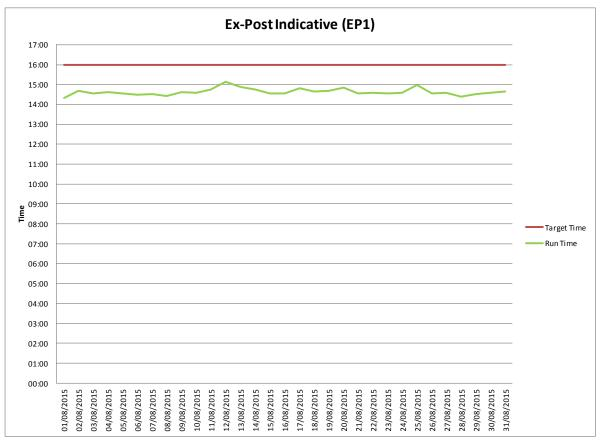


Figure 20 - Ex-Post Indicative

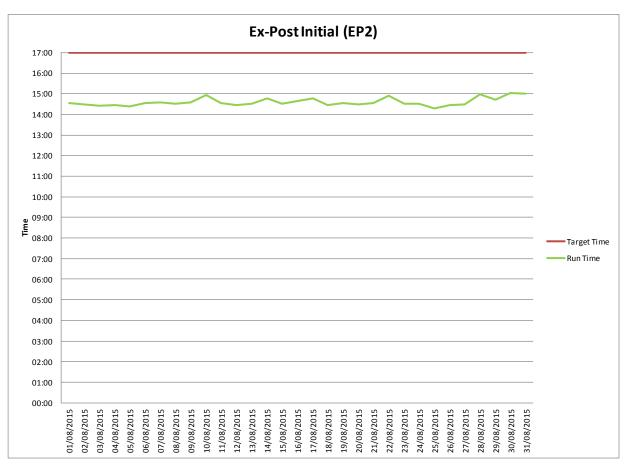


Figure 21 - Ex-Post Initial

Details of the operational timings of the Market System and Price (MSP) runs and Gate Closure are provided in <u>Appendix D</u>.

6.4.2 MSP Algorithms

The Market Operator has two different certified solvers used to determine Unit Commitment. These solvers use the Lagrangian Relaxation (LR) and Mixed Integer Programming (MIP) methodologies.

The primary solver used in the SEM is Lagrangian Relaxation (LR). Under certain schedule outcomes where a significant pricing event is observed, the MSP software is re-run using the Mixed Integer Programming (MIP) solver. The outcomes of the two solvers are compared. Where solution determined using the MIP solver provides a better overall solution, this solution may be selected for publishing. An updated policy document on the use of MIP has been published and is available on the SEMO website <a href="https://example.com/here-running-mailto-provides-ru

In August 2015, there were four instances of publishing with the MIP solver.

A detail of historical runs and dates where the MIP algorithm has been used for published results is provided in <u>Appendix I</u>.

6.4.3 Settlement Postings August 2015

The publication timings for Settlement runs are provided below.

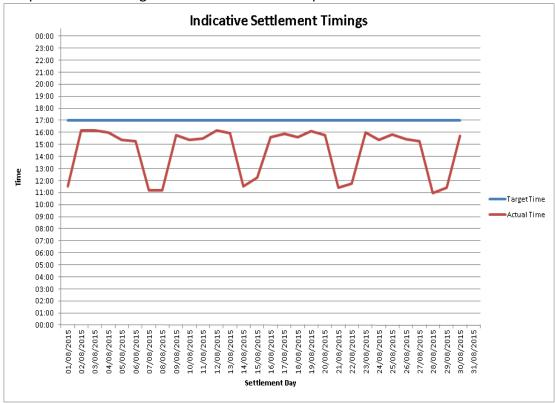


Figure 22 - Indicative Settlement Postings

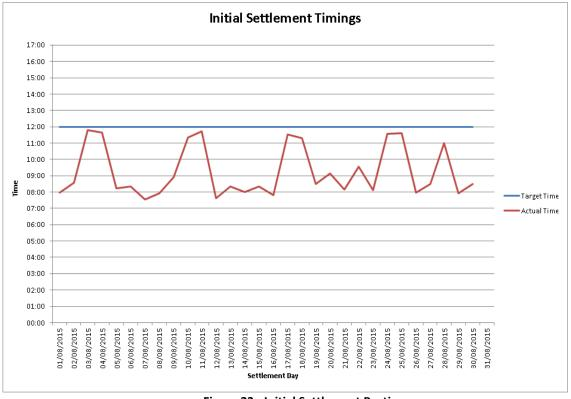


Figure 23 - Initial Settlement Postings

Further details of any delays noted above are provided in Appendix A

6.5.1 Release SEM R2.6.0 (Proposed Deployment: May 15th 2015)

SEM R2.6.0 went live on Friday May 15th with no issues

6.5.2 Release SEM R2.7.0 (To be deployed 2nd October 2015)

SEM 2.7.0 release will contain the following:

- Data collection and reporting under REMIT, the EU Regulation on wholesale energy market integrity and transparency;
- Mod_09_14 (Amendment to Make Whole Payments for Interconnector Units) which was approved at Extraordinary Mods Meeting 60; and
- A number of technical changes to ensure the Central Market Systems remain aligned with supported third-party products.

7. Occasional Components

7.1 Disaster Recovery/Business Continuity Tests

There were no scheduled Business Continuity tests performed during August 2015.

7.3 Communications or Systems Failures

There were no system issues during August 2015.

One issue was reported with respect to TSO meter feeds: -

On August 16th, it was reported that the SONI meters feed had not been received in SEM systems. SEM systems were verified and all was working fine. SONI IS confirmed that there had been an issue with the meter data and that it would be re-sent once corrected.

7.4 Denial of Service Attacks

There was no Denial of Service Attacks during August 2015.

7.5 Submission of Parameters to RAs for Approval

The following yearly reports were submitted to the Regulatory Authorities in line with SEMO's obligations under the T&SC:

- 1. MSP Software Penalty Parameters Report 2016
- 2. Credit Cover Parameters Report 2016

8. Appendix A: Detail of Code Breaches

Market Participant

	•							
10/08/2015	Money In	Timing	Participant	Payment Default	G.A.E.L Force Power Limited (PT_400069) defaulted on a Week 13 2015 M+4 VMOC invoice	Participant error	A default letter was issued	Major
12/08/2015	Money In	Timing	Participant	Payment Default	Crystal Energy Ltd PT_400081 defaulted on a Week 14 2015 M+4 Energy Invoice	Particpant Error	A default Letter was issued	Major
12/08/2015	Money In	Timing	Participant	Payment Default	Dan Twomey Waterpower Engineering Ltd. PT_400045 defaulted on a Week 30 2015 Initial & Week 14 2015 M+4	Participant Error	A default letter was issued	Major
14/08/2015	Money In	Timing	Participant	Payment Default	Powerhouse Generation Ltd defaulted on a July 2015 FMOC invoice	Participant Error	A default letter was issued	Major
17/08/2015	Money In	Timing	Participant	Payment Default	Arden Energy Limited PT_400149 defaulted on a July 2015 Initial Capacity Invoice.	Participant Error	A default letter was issued	Major
17/08/2015	Money In	Timing	Participant	Payment Default	Aughrim Power Supply Limited PT_400119 defaulted on a July 2015 Initial Capacity Invoice.	Participant Error	A default letter was issued.	Major
17/08/2015	Money In	Timing	Participant	Payment Default	Bruckana Wind Farm PT_400132 defaluted on july 2015 initial capacity invoice.	Participant Error	A default letter was issued.	Major
17/08/2015	Money In	Timing	Participant	Payment Default	Mount Lucas Supply Ltd PT_400135 defaulted on a july 2015 initial capacity invoice.	Participant Error	A default letter was issued.	Major
19/08/2015	Money In	Timing	Participant	Payment Default	Dunmore Power Supply Ltd PT_400071 defaulted on Week 15 2015 M+4 Energy Invoice	Participant Error	A default letter was issued	Major
19/08/2015	Money In	Timing	Participant	Payment Default	Budget Energy Ltd PT_500056 defaulted on a Week 28 2014 M+13 Energy Invoice	Particpant Error	A default letter was issued	Major

Table 15 - Code Breaches - Market Participants

Data Provider

01/08/2015	EA1	Timing	EirGrid MDP			The Ex-Ante1 (EA1) Market Schedule, for Trade Date 02/08/2015, could not be generated. This was due to the non-receipt of the EirGird Wind Forecast file which was required for the ExAnte 1 (EA1) run type.	The EirGrid Wind Forecast was received at 11:53, on Operational Date 01/08/2015, enabling the publication of the Ex Ante 1 (EA1) Market Schedule, for Trade Date 02/08/2015, at 11:55.	Minor
01/08/2015	EA1	Timing	EirGrid TSO	File Submission	The Eirgrid Wind Forecast file for Trade Date 02/08/2015 was not recieved by the required time of 09:30.	The Eirgrid Wind Forecast file was not received due to an ongoing internal Eirgrid TSO system error.	The Eirgrid Wind Forecast file was received at 11:53.	Minor

Table 16 - Code Breaches - Data Providers

SEMO - Pricing and Scheduling

								_
02/08/2015	WD1	Quality	SEMO System	A revision was required to set Within Day (WD1) EWIC MIUNs to zero for Trade Date 02/08/2015.	The MIUN calculator produced an error and a revised file was required.	Revised EWIC MIUNs were published at 10:40.	Minor	
05/08/2015	EA1	Quality	SEMO System	A revision was required for Ex-Ante 1 (EA1) EWIC MIUNs for Trade Date 06/08/2015.	The MIUN calculator produced an error and a revised file was required.	Revised EWIC MIUNs were published by 10:50.	Minor	

Table 17 - Code Breaches - Pricing and Scheduling

SEMO - Settlements

There were no issues to report in August 2015

SEMO - Funds Transfer

There were no issues to report in August 2015

SEMO - Credit Management

There were no issues to report in August 2015

SEMO – Other

There were no issues to report in August 2015

9. Appendix B: List of Queries by Type

Summary Title	Description	ID	Logged On	Date sent to MP	Туре
	We would like to query the settlement on 1st March 2015. PPB believe that we should have received a payment				
Settlement Payments/ Charges	for the difference between SMP and bid price (SMP-bid*total MSQ) for one of our generator units (GU500131)	PY_000034 (NIE Energy)	2015-08-04	2015-08-07	Settlement
	period ending 18:00 to period ending 20:00. Please can you double check the settlement was correct on this				
Capacity	The indicative Capacity PIR data for 01/07/2015 for obth of our Sus PT_500026 and PT_500036 appears to	PY_000035 (Power nl)	2015 08 05	2015 08 07	Data
Сараску	contain either a formula or publication error throughout the day. The NDA values for all intervals cannot be		2015-08-05 2015-08-07	Data	
PUGDOG	GU_401780 and GU_401770 (PT_400151) did not have any proce under generation or price over generation	PY_000068 (BRI Green	2015 08 31	2015 00 02	Settlement
F00D00	values for the impacted date range	Energy Limited)	2013-00-31	2013-03-02	Settienient

Table 18 - Formal Queries

10. Appendix C: List of All System Errors and Failures

The definitions of the statuses used for the List of All System Errors and Failures are:

- In Progress: Fix being identified and implemented.
- Resolved: Fix has been implemented, but reruns have not been performed.
- Closed: Required reruns have been performed and error-failure has been completely rectified.

Note: Items in the List of All System Errors and Failures that have status 'Closed' in this month's report will not appear in subsequent Monthly Market Operator Reports as they are no longer open issues.

Issue No.	Description	Effect	Fixed from	Re-Pricing	Resettlement	Status
SET-SEMO148	DSU-FLG import not working correctly for TS_500034	-	-	N	N	-
ABB2015- 141154	Install of Oracle Client 11.2.0.4 is missing sqlldr.exe program, required for automated export of displays			N	N	

Table 19 - List of System Errors and Failures

11. Appendix D: Details of Operational Timings

Market Schedule and Price Runs

	EA1 Postings		EA2 Postings		WD1 Postings		EP1Postings		EP2 Postings	
Operational Day	Target	Actual	Target	Actual	Target	Actual	Target	Actual	Target	Actual
01/08/2015	11:00	10:02	13:00	11:57	09:30	08:14	16:00	14:19	17:00	14:34
02/08/2015	11:00	11:57	13:00	Cancelled	09:30	08:19	16:00	14:40	17:00	14:29
03/08/2015	11:00	10:45	13:00	11:48	09:30	08:31	16:00	14:33	17:00	14:26
04/08/2015	11:00	09:55	13:00	11:59	09:30	08:29	16:00	14:37	17:00	14:28
05/08/2015	11:00	09:58	13:00	12:02	09:30	08:33	16:00	14:33	17:00	14:23
06/08/2015	11:00	09:53	13:00	12:00	09:30	08:28	16:00	14:29	17:00	14:34
07/08/2015	11:00	09:56	13:00	12:04	09:30	08:40	16:00	14:32	17:00	14:35
08/08/2015	11:00	09:57	13:00	11:57	09:30	08:28	16:00	14:26	17:00	14:32
09/08/2015	11:00	09:59	13:00	11:56	09:30	08:26	16:00	14:37	17:00	14:35
10/08/2015	11:00	09:56	13:00	11:57	09:30	08:35	16:00	14:35	17:00	14:57
11/08/2015	11:00	10:02	13:00	12:02	09:30	08:29	16:00	14:45	17:00	14:34
12/08/2015	11:00	10:04	13:00	11:56	09:30	08:27	16:00	15:08	17:00	14:28
13/08/2015	11:00	09:57	13:00	11:56	09:30	08:30	16:00	14:53	17:00	14:31
14/08/2015	11:00	10:01	13:00	12:02	09:30	08:45	16:00	14:44	17:00	14:46
15/08/2015	11:00	10:05	13:00	11:59	09:30	08:32	16:00	14:33	17:00	14:32
16/08/2015	11:00	09:57	13:00	11:59	09:30	08:28	16:00	14:34	17:00	14:38
17/08/2015	11:00	09:57	13:00	11:57	09:30	08:30	16:00	14:49	17:00	14:47
18/08/2015	11:00	09:59	13:00	11:56	09:30	08:26	16:00	14:39	17:00	14:28
19/08/2015	11:00	09:52	13:00	11:55	09:30	08:34	16:00	14:40	17:00	14:34
20/08/2015	11:00	09:59	13:00	11:57	09:30	08:30	16:00	14:50	17:00	14:29
21/08/2015	11:00	10:04	13:00	11:50	09:30	08:33	16:00	14:33	17:00	14:34
22/08/2015	11:00	10:07	13:00	12:02	09:30	08:24	16:00	14:36	17:00	14:55
23/08/2015	11:00	09:51	13:00	11:49	09:30	08:27	16:00	14:33	17:00	14:31
24/08/2015	11:00	09:59	13:00	12:03	09:30	08:29	16:00	14:36	17:00	14:32
25/08/2015	11:00	10:00	13:00	11:57	09:30	08:24	16:00	14:58	17:00	14:17
26/08/2015	11:00	10:05	13:00	11:57	09:30	08:27	16:00	14:34	17:00	14:27
27/08/2015	11:00	09:59	13:00	11:58	09:30	08:36	16:00	14:35	17:00	14:30
28/08/2015	11:00	10:00	13:00	11:57	09:30	08:33	16:00	14:23	17:00	14:59
29/08/2015	11:00	09:57	13:00	11:51	09:30	08:35	16:00	14:31	17:00	14:42
30/08/2015	11:00	09:59	13:00	11:51	09:30	08:26	16:00	14:35	17:00	15:02
31/08/2015	11:00	09:56	13:00	11:54	09:30	08:43	16:00	14:38	17:00	15:00

Table 20 - MSP Runs

Settlement Runs

		INDICATIVE				INITIAL		
Trading	Target	Actual	Target	Actual	Trading	Actual	Target	Actual
Day	Date	Date	Time	Time	Day	Date	Time	Time
01/08/2015	02/08/2015	03/08/2015	17:00	11:30	01/08/2015	06/08/2015	12:00	12:05
02/08/2015	03/08/2015	04/08/2015	17:00	16:09	02/08/2015	07/08/2015	12:00	09:28
03/08/2015	04/08/2015	05/08/2015	17:00	16:08	03/08/2015	08/08/2015	12:00	08:28
04/08/2015	05/08/2015	06/08/2015	17:00	15:59	04/08/2015	09/08/2015	12:00	08:37
05/08/2015	06/08/2015	07/08/2015	17:00	15:21	05/08/2015	10/08/2015	12:00	08:51
06/08/2015	07/08/2015	08/08/2015	17:00	15:16	06/08/2015	11/08/2015	12:00	08:19
07/08/2015	08/08/2015	09/08/2015	17:00	11:11	07/08/2015	12/08/2015	12:00	11:30
08/08/2015	09/08/2015	10/08/2015	17:00	11:12	08/08/2015	13/08/2015	12:00	11:39
09/08/2015	10/08/2015	11/08/2015	17:00	15:45	09/08/2015	14/08/2015	12:00	08:04
10/08/2015	11/08/2015	12/08/2015	17:00	15:24	10/08/2015	15/08/2015	12:00	08:07
11/08/2015	12/08/2015	13/08/2015	17:00	15:30	11/08/2015	16/08/2015	12:00	08:04
12/08/2015	13/08/2015	14/08/2015	17:00	16:08	12/08/2015	17/08/2015	12:00	07:52
13/08/2015	14/08/2015	15/08/2015	17:00	15:55	13/08/2015	18/08/2015	12:00	07:46
14/08/2015	15/08/2015	16/08/2015	17:00	11:31	14/08/2015	19/08/2015	12:00	12:36
15/08/2015	16/08/2015	17/08/2015	17:00	12:14	15/08/2015	20/08/2015	12:00	12:44
16/08/2015	17/08/2015	18/08/2015	17:00	15:36	16/08/2015	21/08/2015	12:00	08:18
17/08/2015	18/08/2015	19/08/2015	17:00	15:54	17/08/2015	22/08/2015	12:00	08:08
18/08/2015	19/08/2015	20/08/2015	17:00	15:35	18/08/2015	23/08/2015	12:00	08:18
19/08/2015	20/08/2015	21/08/2015	17:00	16:07	19/08/2015	24/08/2015	12:00	09:07
20/08/2015	21/08/2015	22/08/2015	17:00	15:46	20/08/2015	25/08/2015	12:00	08:42
21/08/2015	22/08/2015	23/08/2015	17:00	11:26	21/08/2015	26/08/2015	12:00	11:17
22/08/2015	23/08/2015	24/08/2015	17:00	11:43	22/08/2015	27/08/2015	12:00	11:46
23/08/2015	24/08/2015	25/08/2015	17:00	16:00	23/08/2015	28/08/2015	12:00	07:52
24/08/2015	25/08/2015	26/08/2015	17:00	15:22	24/08/2015	29/08/2015	12:00	09:05
25/08/2015	26/08/2015	27/08/2015	17:00	15:51	25/08/2015	30/08/2015	12:00	07:52
26/08/2015	27/08/2015	28/08/2015	17:00	15:25	26/08/2015	31/08/2015	12:00	08:28
27/08/2015	28/08/2015	29/08/2015	17:00	15:15	27/08/2015	01/09/2015	12:00	08:41
28/08/2015	29/08/2015	30/08/2015	17:00	10:56	28/08/2015	02/09/2015	12:00	11:56
29/08/2015	30/08/2015	31/08/2015	17:00	11:26	29/08/2015	03/09/2015	12:00	12:05
30/08/2015	31/08/2015	01/09/2015	17:00	15:42	30/08/2015	04/09/2015	12:00	08:33
31/08/2015	01/09/2015	02/09/2015	17:00	16:04	31/08/2015	05/09/2015	12:00	08:45

Table 21 – Settlement Runs

12. Appendix E: Imperfections Charge

This appendix provides daily data for the Constraint Payments, Uninstructed Imbalance Payments and Imperfections Charges, and as well as the weekly values of Make Whole Payments and Testing Charges.

The following table is updated to take account of the values calculated in the Initial Settlement runs only.

Historical information will be shown in Appendix E until completion of the current financial year. Information prior to that can be found in previous Monthly Market Operator Reports.

Date Constraint Payments		Uninstructed Imbalance Payments	Imperfections Charges	
01/10/2014	€227,003.16	€4,663.19	-€497,010.43	
02/10/2014	€735,796.33	-€19,882.49	-€485,485.43	
03/10/2014	€614,655.29	€10,871.94	-€504,078.89	
04/10/2014	€431,006.78	-€7,434.77	-€448,528.17	
05/10/2014	€824,385.72	€10,977.87	-€414,125.03	
06/10/2014	€656,891.36	-€20,536.24	-€496,825.27	
07/10/2014	€271,569.15	€7,652.10	-€515,909.62	
08/10/2014	€317,802.51	-€36,024.01	-€520,694.36	
09/10/2014	€271,129.06	-€14,582.31	-€525,428.89	
10/10/2014	€442,983.70	-€26,317.26	-€517,313.97	
11/10/2014	€311,801.03	€11,849.83	-€473,083.86	
12/10/2014	€401,470.02	-€7,407.00	-€451,034.95	
13/10/2014	€353,395.99	-€24,498.55	-€513,674.01	
14/10/2014	€358,013.74	-€19,066.88	-€523,546.32	
15/10/2014	€428,117.82	-€853.11	-€511,064.60	
16/10/2014	€310,763.65	-€12,618.38	-€513,456.78	
17/10/2014	€483,353.64	-€5,253.97	-€495,989.17	
18/10/2014	€1,079,153.36	€23,841.90	-€428,037.24	
19/10/2014	€506,373.44	-€2,840.01	-€416,208.56	
20/10/2014	€565,796.01	-€13,121.95	-€490,614.73	
21/10/2014	€722,480.43	€17,262.53	-€491,996.93	
22/10/2014	€622,659.96	-€35,249.53	-€515,127.40	
23/10/2014	€299,585.53	€2,462.07	-€513,013.48	
24/10/2014	€505,499.46	-€8,503.06	-€505,991.61	
25/10/2014	€899,840.05	€24,936.45	-€439,804.29	
26/10/2014	€867,189.29	-€8,010.50	-€428,234.85	
27/10/2014	€739,332.30	€6,690.55	-€444,796.70	
28/10/2014	€553,302.80	-€61,012.80	-€519,037.78	
29/10/2014	€754,919.24	-€6,314.82	-€530,046.54	
30/10/2014	€636,202.61	-€3,395.44	-€513,730.14	
31/10/2014	€508,522.20	-€17,778.71	-€506,014.82	
01/11/2014	€546,540.25	-€6,912.86	-€457,086.94	
02/11/2014	€318,890.98	-€12,990.39	-€443,511.55	
03/11/2014	€569,073.38	-€4,244.85	-€532,442.41	
04/11/2014	€669,098.98	-€16,550.06	-€528,960.67	
05/11/2014	€546,197.90	-€18,613.60	-€550,138.29	
06/11/2014	€637,275.88	-€14,424.86	-€537,063.83	
07/11/2014	€382,071.17	-€11,250.48	-€531,305.30	
08/11/2014	€416,600.72	-€18,592.20	-€500,732.00	
09/11/2014	€324,554.00	-€6,024.57	-€481,392.83	
10/11/2014	€506,959.62	-€12,756.86	-€540,675.17	
11/11/2014	€305,371.45	-€44,629.39	-€565,550.06	

12/11/2014	€532,498.02	-€28,281.20	-€554,600.49
13/11/2014	€345,990.75	-€17,901.27	-€553,923.16
14/11/2014	€343,466.61	-€1,320.38	-€534,716.18
15/11/2014	€494,457.91	€3,019.64	-€499,765.88
16/11/2014	€360,376.17	€7,373.68	-€482,898.42
17/11/2014	€553,003.49	-€24,556.35	-€545,895.52
18/11/2014	€415,247.34	€4,362.82	-€543,481.42
19/11/2014	€534,047.47	-€12,653.01	-€548,548.06
20/11/2014	€548,216.05	-€26,506.42	-€571,397.50
21/11/2014	€351,743.55	-€34,277.81	-€542,644.18
22/11/2014	€402,367.39	-€15,880.02	-€504,134.67
23/11/2014	€543,674.52	-€9,757.73	-€492,515.83
24/11/2014	€436,153.86	-€3,275.68	-€568,242.69
25/11/2014	€252,433.54	-€17,224.01	-€582,837.38
26/11/2014	€268,639.50	-€6,672.97	-€590,843.52
27/11/2014	€477,133.30	-€17,221.50	-€571,833.74
28/11/2014	€514,059.40	-€24,958.57	-€548,216.58
29/11/2014	€466,095.46	-€17,684.09	-€518,324.65
30/11/2014	€426,493.00	€228.22	-€497,681.99
01/12/2014	€425,729.84	-€17,667.29	-€564,559.17
02/12/2014	€608,884.75	-€9,337.96	-€580,266.39
03/12/2014	€506,617.59	-€48,599.53	-€604,794.55
04/12/2014	€524,348.76	-€26,701.42	-€598,118.36
05/12/2014	€461,085.09	-€25,561.67	-€572,477.87
06/12/2014	€568,753.24	-€12,613.70	-€516,202.71
07/12/2014	€484,127.53	€2,302.13	-€486,982.31
08/12/2014	€885,938.85	-€37,551.38	-€584,787.94
09/12/2014	€718,257.00	-€19,795.27	-€567,508.60
10/12/2014	€694,745.69	-€28,671.71	-€573,652.69
11/12/2014	€523,434.14	-€5,545.19	-€588,404.70
12/12/2014	€674,997.85	-€30,954.05	-€590,328.30
13/12/2014	€574,892.66	-€14,185.39	-€545,225.54
14/12/2014	€628,744.88	-€7,460.18	-€494,683.75
15/12/2014	€586,494.13	-€52,410.95	-€589,165.45
16/12/2014	€596,239.45	-€17,823.19	-€593,950.92
17/12/2014	€709,290.15	-€19,551.47	-€567,440.23
18/12/2014	€896,816.00	€2,905.28	-€554,081.45
19/12/2014	€995,932.96	€4,662.09	-€543,943.87
20/12/2014	€505,276.32	€4,952.12	-€510,278.41
21/12/2014	€1,032,186.15	€3,856.82	-€470,790.42
22/12/2014	€783,718.05	€19,779.93	-€528,728.17
23/12/2014	€580,782.79	€13,315.83	-€531,858.69
24/12/2014	€522,323.53	-€1,231.24	-€497,446.95
25/12/2014	€365,691.72	€1,963.64	-€464,366.17
26/12/2014	€540,788.12	-€8,172.04	-€457,472.59
27/12/2014	€646,748.39	€14,909.59	-€472,798.28
28/12/2014	€607,407.31	€7,022.19	-€497,727.79
29/12/2014	€555,367.66	€7,365.97	-€524,246.05
30/12/2014	€640,363.39	€14,384.93	-€505,239.86
31/12/2014	€603,204.62	€25,349.47	-€482,895.60
01/01/2015	€1,183,313.74	€22,302.55	-€432,637.80
02/01/2015	€719,060.46	€7,180.94	-€488,863.06
03/01/2015	€347,426.55	€22,383.30	-€509,883.65
04/01/2015	€368,525.85	€17,445.50	-€492,762.63

05/01/2015	€858,552.99	-€57,810.06	-€547,249.34
06/01/2015	€846,901.18	€24,062.40	-€565,026.70
07/01/2015	€754,789.55	€18,197.44	-€553,124.60
08/01/2015	€738,052.46	€5,912.21	-€560,161.59
09/01/2015	€799,401.56	€25,467.67	-€544,123.83
10/01/2015	€471,870.80	€23,541.24	-€489,886.95
11/01/2015	€804,037.00	€7,957.03	-€475,707.54
12/01/2015	€532,334.91	-€28,660.44	-€547,621.88
13/01/2015	€657,677.89	€13,214.17	-€585,068.72
14/01/2015	€769,303.38	-€3,725.21	-€591,675.05
15/01/2015	€571,780.65	€11,193.51	-€586,646.16
16/01/2015	€716,352.94	-€13,748.94	-€590,495.78
17/01/2015	€377,678.95	€8,181.35	-€550,070.38
18/01/2015	€166,250.30	-€3,020.40	-€514,226.93
19/01/2015	€698,080.04	-€37,908.42	-€609,509.53
20/01/2015	€437,319.37	-€40,386.17	-€614,164.65
21/01/2015	€667,403.57	-€48,191.01	-€614,449.45
22/01/2015	€542,321.93	-€24,334.20	-€614,473.92
23/01/2015	€461,543.80	-€1,291.99	-€571,701.09
24/01/2015	€375,088.02	€3,285.01	-€529,114.19
25/01/2015	€370,985.65	-€4,188.67	-€488,904.88
26/01/2015	€761,148.58	-€5,809.04	-€566,069.74
27/01/2015	€496,305.71	€3,197.27	-€578,227.32
28/01/2015	€679,942.31	-€5,819.24	-€567,278.15
29/01/2015	€842,221.29	-€19,380.22	-€582,068.03
30/01/2015	€498,670.69	-€9,939.77	-€568,791.17
31/01/2015	€621,711.25	€5,481.92	-€512,025.64
01/02/2015	€465,811.18	-€7,159.85	-€522,488.66
02/02/2015	€600,896.72	-€25,058.44	-€612,427.31
03/02/2015	€622,108.61	-€646.83	-€612,448.65
04/02/2015	€680,810.77	€3,948.07	-€619,315.92
05/02/2015	€524,358.46	-€557.07	-€614,409.37
06/02/2015	€507,125.10	-€3,973.79	-€600,953.78
07/02/2015	€552,603.96	-€3,844.92	-€533,253.15
08/02/2015	€513,181.80	-€8,706.01	-€526,790.04
09/02/2015	€721,677.70	-€75,869.33	-€603,738.54
10/02/2015	€612,792.69	-€54,689.56	-€615,533.69
11/02/2015	€397,523.20	-€49,206.80	-€612,372.90
12/02/2015	€584,234.54	-€49,200.80	-€012,372.90 -€589,104.96
13/02/2015	€581,694.45 €510,204.02	-€18,426.02	-€571,753.77
14/02/2015	€519,304.93 €402.543.48	-€11,018.35	-€524,311.37 -£482,429,93
15/02/2015	€402,543.48 €520.027.68	€350.55	-€482,429.93
16/02/2015	€539,037.68 €543.064.44	-€34,021.35	-€564,140.28
17/02/2015	€542,064.44 €602.635.88	-€575.68	-€567,853.68
18/02/2015	€602,625.88	-€7,288.26	-€546,880.62
19/02/2015	€512,519.51	€18,470.83	-€556,672.04
20/02/2015	€592,720.94 €633.840.01	-€10,749.31	-€567,934.87
21/02/2015	€632,840.91	€17,014.71	-€511,712.83
22/02/2015	€870,894.49 6674.860.17	€1,282.86	-€484,230.97
23/02/2015	€674,860.17 6513.106.06	-€5,480.97	-€557,984.41
24/02/2015	€512,106.06	-€7,870.22	-€569,013.81
25/02/2015	€642,952.47	-€31,481.05	-€567,195.52
26/02/2015	€488,203.62	-€68,355.71	-€541,080.48
27/02/2015	€702,055.03	-€278,358.30	-€551,568.91

28/02/2015	€763,470.11	-€156,795.83	-€490,683.19
01/03/2015	€521,607.45	-€1,843.99	-€477,581.24
02/03/2015	€574,380.29	€2,997.71	-€557,667.72
03/03/2015	€465,527.51	-€2,048.31	-€573,855.61
04/03/2015	€672,189.01	€6,050.68	-€574,853.34
05/03/2015	€652,850.86	€16,461.89	-€552,313.54
06/03/2015	€1,016,583.70	€12,741.03	-€526,556.29
07/03/2015	€1,025,731.02	€13,689.73	-€474,408.71
08/03/2015	€522,444.74	-€3,358.29	-€467,929.55
09/03/2015	€788,584.21	€13,340.73	-€530,097.21
10/03/2015	€719,928.31	€40,709.75	-€553,987.99
11/03/2015	€585,235.02	€5,483.05	-€544,302.02
12/03/2015	€621,873.73	-€7,818.95	-€556,429.84
13/03/2015	€658,937.97	-€12,692.12	-€565,741.37
14/03/2015	€513,997.92	€7,537.57	-€517,626.10
15/03/2015	€311,076.74	-€262.33	-€488,699.49
16/03/2015	€490,729.57	€17,637.03	-€560,146.36
17/03/2015	€550,876.37	€8,938.80	-€511,875.67
18/03/2015	€692,759.79	-€4,300.73	-€570,055.70
19/03/2015	€453,060.58	-€5,904.10	-€570,613.33
20/03/2015	€462,873.92	-€11,030.72	-€552,391.25
21/03/2015	€365,859.05	-€10,426.20	-€500,588.32
22/03/2015	€495,861.85	-€3,545.94	-€464,195.55
23/03/2015	€294,666.60	€24,633.51	-€526,351.50
24/03/2015	€532,310.91	€7,538.93	-€541,752.72
25/03/2015	€608,060.75	-€12,063.88	-€555,691.03
26/03/2015	€683,010.24	€2,898.03	-€534,954.70
27/03/2015	€516,305.02	€9,377.91	-€548,088.10
28/03/2015	€907,722.70	€14,362.92	-€460,979.15
29/03/2015	€899,801.32	€13,302.90	-€428,717.12
30/03/2015	€640,827.85	-€22,435.70	-€531,755.11
31/03/2015	€859,838.48	-€27,058.43	-€528,117.64
01/04/2015	€353,637.82	-€12,755.18	-€547,054.68
02/04/2015	€192,564.04	€26,214.78	-€557,637.09
03/04/2015	€553,060.03	€10,436.03	-€500,000.76
04/04/2015	€188,464.90	-€5,482.97	-€488,079.61
05/04/2015	€376,683.46	€379.94	-€449,913.28
06/04/2015	€202,881.78	€2,293.71	-€448,845.81
07/04/2015	€308,271.01	€18,476.58	-€502,814.72
08/04/2015	€302,925.86	€13,910.21	-€508,761.17
09/04/2015	€388,531.87	-€28,047.02	-€507,515.49
10/04/2015	€335,602.84	€3,276.78	-€492,195.74
11/04/2015	€409,832.29	€5,238.81	-€442,683.63
12/04/2015	€190,518.56	-€12,820.94	-€448,514.54
13/04/2015	€447,662.36	-€23,674.74	-€508,077.79
14/04/2015	€251,250.57	-€10,941.74	-€507,702.32
15/04/2015	€474,602.23	-€25,636.21	-€530,083.82
16/04/2015	€403,876.45	-€24,892.87	-€525,533.02
17/04/2015	€374,249.83	-€13,527.90	-€511,462.70
18/04/2015	€597,380.44	€9,054.50	-€444,810.59
19/04/2015	€387,461.71	€17,416.77	-€440,742.77
20/04/2015	€442,459.81	-€12,755.47	-€508,182.03
21/04/2015	€493,310.34	-€5,008.63	-€510,643.59
22/04/2015	€557,304.39	€2,298.79	-€506,655.91
	, -	, -	, -

23/04/2015 €409,459.95 -€8,601.93	-€509,587.22
24/04/2015 €506,069.75 -€1,035.74	-€507,855.55
25/04/2015 €334,715.22 €13,997.02	-€453,162.94
26/04/2015 €479,230.14 €5,427.75	-€444,641.14
27/04/2015 €405,033.18 -€2,812.88	-€504,278.12
28/04/2015 €384,277.88 €2,065.56	-€518,165.93
29/04/2015 €604,102.38 -€3,220.00	-€519,247.75
30/04/2015 €556,531.80 -€9,801.76	-€524,181.83
01/05/2015 €481,056.45 €14,256.54	-€506,269.58
02/05/2015 €459,045.41 €969.91	-€460,134.78
03/05/2015 €385,827.96 €3,504.75	-€437,509.01
04/05/2015 €328,172.19 €1,749.49	-€433,467.59
05/05/2015 €490,272.15 -€14,555.23	-€507,273.77
06/05/2015 €298,647.42 €4,735.81	-€506,162.49
07/05/2015 €261,995.15 €12,217.90	-€529,138.93
08/05/2015 €519,824.39 -€46,342.80	-€529,331.82
09/05/2015 €398,072.55 €2,899.03	-€470,310.55
10/05/2015 €712,118.71 -€1,357.23	-€416,297.12
11/05/2015 €846,733.77 €4,545.48	-€465,910.40
12/05/2015 €210,609.57 -€3,956.63	-€491,547.73
13/05/2015 €457,670.09 -€1,496.75	-€510,924.30
14/05/2015 €232,238.95 -€8,374.10	-€500,940.75
15/05/2015 €446,672.92 -€38,149.99	-€500,906.52
16/05/2015 €584,364.58 €3,138.79	-€431,219.09
17/05/2015 €509,347.00 €8,657.31	-€422,799.73
18/05/2015 €510,890.21 -€3,158.96	-€483,590.87
19/05/2015 €438,287.72 -€12,950.64	-€487,900.79
20/05/2015 €320,302.80 -€48,000.36	-€509,103.25
21/05/2015 €368,276.73 €8,879.24	-€513,657.93
22/05/2015 €228,566.54 -€15,259.46	-€502,528.10
23/05/2015 €354,957.10 -€19,310.70	-€456,898.21
24/05/2015 €552,078.42 €8,110.94	-€419,257.50
25/05/2015 €180,744.22 -€33,577.18	-€490,878.14
26/05/2015 €284,412.73 -€3,046.42	-€499,993.65
27/05/2015 €365,880.58 -€23,900.75	-€499,128.31
28/05/2015 €311,952.87 €7,341.90	-€488,790.58
29/05/2015 €528,545.53 €6,357.53	-€482,950.81
30/05/2015 €563,213.22 -€2,268.16	-€446,780.31
31/05/2015 €498,594.49 €1,093.74	-€399,769.50
01/06/2015 €903,037.05 -€372.60	-€430,963.73
02/06/2015 €225,558.98 -€9,102.27	-€481,644.89
03/06/2015 €163,230.43 €15,407.21	-€506,857.57
04/06/2015 €258,492.55 -€1,419.41	-€502,536.80
05/06/2015 €561,484.29 -€4,219.30	-€466,612.95
06/06/2015 €476,969.41 -€4,158.39	-€420,172.46
07/06/2015 €221,952.59 -€12,964.68	-€428,162.71
08/06/2015 €417,820.22 -€8,108.21	-€490,599.26
09/06/2015 €99,349.26 -€20,427.00	-€502,037.06
10/06/2015 €362,947.70 -€8,565.70	-€497,822.35
11/06/2015 €368,034.49 -€8,598.44	-€496,067.65
12/06/2015 €344,759.44 -€2,316.77	-€490,098.72
13/06/2015 €293,330.88 €9,421.81	-€432,822.16
14/06/2015 €243,977.92 €4,826.00	-€416,471.54
15/06/2015 €146,788.10 -€16,508.90	-€489,169.93

	,		
16/06/2015	€355,793.59	€8,987.44	-€491,232.75
17/06/2015	€350,471.59	€819.68	-€487,101.21
18/06/2015	€526,343.78	-€5,323.88	-€477,763.32
19/06/2015	€241,052.93	€7,739.33	-€486,582.07
20/06/2015	€397,112.32	-€4,839.02	-€433,410.02
21/06/2015	€383,030.12	€10,111.36	-€401,553.37
22/06/2015	€311,691.23	-€13,245.52	-€478,363.90
23/06/2015	€201,144.41	-€4,762.89	-€498,388.85
24/06/2015	€308,129.06	€4,185.85	-€501,724.92
25/06/2015	€467,910.15	€1,370.27	-€491,764.74
26/06/2015	€611,400.32	€5,841.53	-€473,888.59
27/06/2015	€567,227.30	€4,476.00	-€425,354.30
28/06/2015	€383,903.78	€5,553.99	-€394,717.39
29/06/2015	€524,586.93	-€9,068.11	-€472,168.43
30/06/2015	€230,790.65	€20,373.51	-€481,923.33
01/07/2015	€211,388.80	-€20,146.09	-€510,326.45
02/07/2015	€339,805.38	€889.95	-€496,404.89
03/07/2015	€325,431.49	-€3,650.04	-€468,381.26
04/07/2015	€443,596.50	-€17,205.37	-€416,941.95
05/07/2015	€73,501.54	€11,552.57	-€416,906.61
06/07/2015	€352,681.32	-€2,050.12	-€471,180.34
07/07/2015	€448,168.25	-€10,962.23	-€474,938.89
08/07/2015	€379,486.52	€3,189.07	-€473,290.48
09/07/2015	€208,276.81	-€11,951.60	-€492,201.22
10/07/2015	€299,675.21	-€623.08	-€466,671.41
11/07/2015	€287,017.04	€9,741.89	-€412,913.18
12/07/2015	€320,596.70	€4,162.99	-€411,987.47
13/07/2015	€519,992.38	-€2,325.68	-€463,482.63
14/07/2015	€134,256.13	-€20,002.97	-€481,013.97
15/07/2015	€259,314.93	-€19,184.61	-€486,278.97
16/07/2015	€484,087.19	-€2,749.84	-€471,316.81
17/07/2015	€695,851.98	€6,697.92	-€438,904.75
18/07/2015	€168,216.10	-€6,493.15	-€413,889.48
19/07/2015	€207,034.48	€19,571.53	-€410,064.13
20/07/2015	€467,803.18	-€1,436.06	-€456,540.63
21/07/2015	€200,767.21	-€1,704.54	-€482,416.59
22/07/2015	€342,605.34	-€7,223.70	-€481,851.45
23/07/2015	€136,249.23	-€3,552.45	-€482,732.48
24/07/2015	€192,104.33	-€4,457.57	-€474,900.40
25/07/2015	€278,390.39	-€2,466.13	-€427,488.34
26/07/2015	€328,451.20	€5,898.94	-€396,016.62
27/07/2015	€551,809.44	€7,891.24	-€463,308.21
28/07/2015	€483,135.01	-€19,097.17	-€466,890.40
29/07/2015	€296,168.81	€2,006.11	-€466,804.69
30/07/2015	€126,495.13	-€2,156.66	-€483,664.70
31/07/2015	€224,653.33	-€77.43	-€462,031.29
01/08/2015	€490,441.17	-€7,456.25	-€420,696.84
02/08/2015	€788,800.78	-€829.41	-€389,063.38
03/08/2015	€953,062.07	€9,474.22	-€395,296.33
04/08/2015	€193,415.10	-€7,620.28	-€443,036.32
05/08/2015	€606,845.84	€4,986.04	-€481,650.52
06/08/2015	€88,182.48	-€6,318.96	-€483,541.76
07/08/2015	€248,470.53	-€2,690.38	-€477,257.43
08/08/2015	€423,193.78	-€7,958.11	-€417,177.90
<u> </u>		<u> </u>	<u>, , , , , , , , , , , , , , , , , , , </u>

09/08/2015	€302,900.53	-€2,791.64	-€404,070.92
10/08/2015	€55,658.59	€3,217.73	-€466,858.34
11/08/2015	€331,509.19	-€7,625.32	-€494,735.23
12/08/2015	€52,083.69	-€24,637.97	-€497,827.84
13/08/2015	€199,147.86	-€1,372.00	-€494,513.30
14/08/2015	€338,953.92	€26,369.65	-€480,188.50
15/08/2015	€326,475.49	-€13,725.28	-€437,291.28
16/08/2015	€349,075.44	€4,050.47	-€423,824.78
17/08/2015	€331,092.39	-€18,684.75	-€492,508.72
18/08/2015	€452,458.98	-€13,463.69	-€502,438.57
19/08/2015	€254,252.28	-€4,645.57	-€497,513.21
20/08/2015	€243,058.58	-€7,456.50	-€487,239.62
21/08/2015	€401,054.66	-€16,372.37	-€478,735.84
22/08/2015	€28,488.71	€349.50	-€449,916.34
23/08/2015	€311,603.54	-€23,984.35	-€428,987.11
24/08/2015	€390,127.25	-€12,373.83	-€474,575.29
25/08/2015	€165,318.33	-€669.01	-€493,844.04
26/08/2015	€208,590.36	-€6,626.99	-€494,604.90
27/08/2015	€404,622.90	€11,709.12	-€482,937.48
28/08/2015	€195,088.67	€5,261.50	-€471,903.87
29/08/2015	€164,998.45	-€14,180.67	-€438,449.17
30/08/2015	€368,373.41	-€10,275.96	-€432,463.91
31/08/2015	€139,232.30	-€9,138.38	-€490,331.19

Table 22 - Constraint Payments, Uninstructed Imbalance Payments, and Imperfections Charges

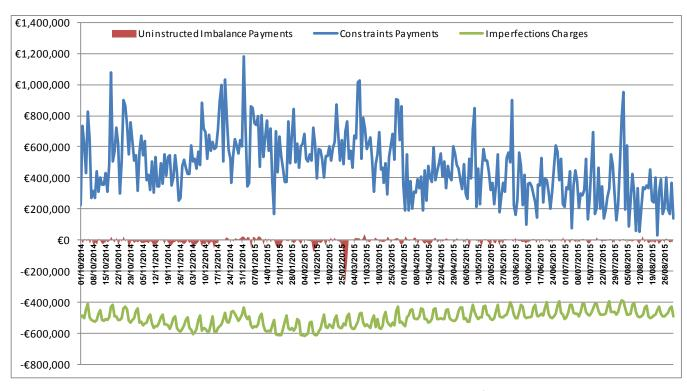


Figure 24 - Constraint Payments, Uninstructed Imbalance Payments, and Imperfections Charges

Week No	Make Whole
	Payments
38	€202,188.33
39	€225,015.64
40	€280,671.13
41	€186,568.53
42	€159,900.73
43	€172,804.93
44	€117,287.97
45	€69,322.58
46	€151,346.18
47	€116,593.30
48	€89,395.20
49	€75,360.41
50	€169,324.41
51	€121,591.48
52	€55,670.15
1	€80,155.98
2	€72,635.72
3	€117,670.85
4	€162,664.95
5	€78,694.34
6	€58,735.16
7	€160,187.55
8	€132,758.27
9	€44,275.22
10	€38,818.26
11	€92,533.35
12	€117,780.87
13	€92,533.35
14	€117,780.87
15	€148,719.02
16	€83,282.89
17	126855.95
18	38218.98
19	15114.03
20	172476.22
21	€111,559.70
22	€135,469.70
23	€236,977.70
24	€127,221.90
25	€236,977.70
26	€127,221.90
27	€25,408.91
28	€107,131.31
29	€50,813.07
30	€75,404.96
31	€36,982.64
32	€90,947.26
33	€184,843.50
<u> </u>	· · · · · · · · · · · · · · · · · · ·

Table 23 - Make Whole Payments

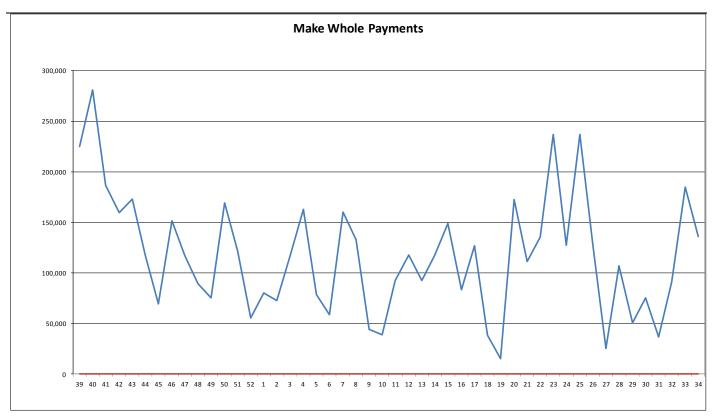


Figure 25 - Make Whole Payments

Week No	Testing Charges
39	-€64,349.25
40	-€23,212.88
41	-€8,173.18
42	-€106,220.13
43	-€106,488.24
44	-€74,217.72
45	-€13,149.01
46	€31,147.27
47	-€34,993.39
48	-€8,926.09
49	-€31,711.41
50	-€91,587.25
51	-€43,797.04
52	€0.00
1	-€69,863.70
2	€0
3	€0
4	€0
5	-€116,570.26
6	-€15,192.63
7	-€9,394.34
8	-€56,342.39
9	-€76,534.54
10	-€86,286.41
11	-€75,941.02
12	€0.00
13	-€75,941.02
14	€0.00

15	€0.00
16	€0.00
17	€0.00
18	€0.00
19	€0.00
20	€0.00
21	€0.00
22	€0.00
23	-€39,276.80
24	€0.00
25	€0.00
26	€0.00
27	€0.00
28	€0.00
29	-€349.99
30	-€8,090.56
31	-€2,475.91
32	-€6,695.09
33	-€11,664.32

Table 24 - Testing Charges

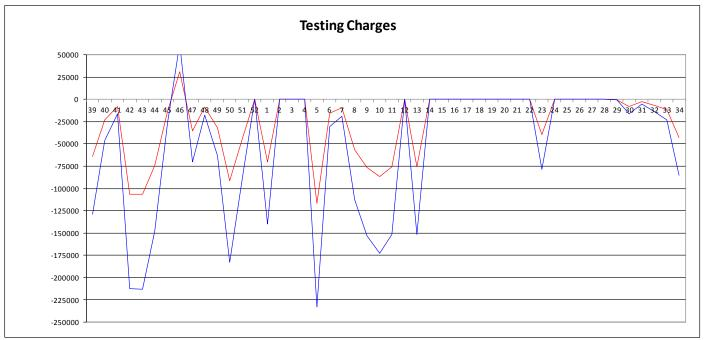


Figure 26 - Testing Charges

13. Appendix F: Default Commercial Offer Data Used

The table below lists for each unit the number of times in operations during August 2015 where the Commercial Offer Data was based on a Participant submission within the Market window, or based on Standing Data or Default Data submitted.

PNAME	RNAME	Manual	Adjusted	Standing	COUNT
PT_400138	DSU_401590	31			31
PT_400116	DSU_401400	31			31
PT_400106	DSU_401330	31			31
PT 400090	DSU 401270	31			31
PT 400133	DSU 401530	26			26
PT_400124	DSU_401490	31			31
PT 400024	GU 400120	31			31
PT_400024	GU 400121	31			31
PT 400026	GU 400140	32			32
PT_400030	GU_400180	40			40
PT_400030	GU_400181	40			40
PT_400030	GU_400182	34			34
PT_400030	GU_400183	40			40
PT_400030	GU_400200	35			35
PT_400030	GU_400201	35			35
PT_400030	GU_400202	35			35
PT_400030	GU_400203	35			35
PT_400030	GU_400210	34			34
PT_400030	GU_400211	34			34
PT_400030	GU_400220	34			34
PT_400030	GU_400221	34			34
PT_400030	GU_400240	34			34
PT_400030	GU_400250	34			34
PT_400030	GU_400251	34			34
PT_400030	GU_400251	34			34
PT_400030	GU_400252	34			34
PT_400030	GU_400260	34			34
PT_400030	GU_400270	37			37
PT_400030	GU_400271	34			34
PT_400030	GU_400280	34			34
PT_400030	GU_400281	34			34
PT_400030	GU_400290	34			34
PT_400030	GU_400300	41			41
PT_400030	GU_400311	40			40
PT_400030	GU_400323	42			42
PT_400030	GU_400360	34			34
PT_400030	GU_400361	34			34
PT_400030	GU_400362	34			34
PT_400030	GU_400363	34			34
PT_400030	GU_400370	34			34
PT_400030	GU_400850	40			40
PT_400032	GU_400430	29			29
PT_400034	GU_400940	29			29
PT_400034	GU_401090	29			29
PT_400034	GU_401440	29			29
PT_400035	GU_400480	52			52

PT 400041 GU 400530 52 52 52 52 52 PT 400044 GU 400540 51 51 51 51 51 51 71 51 71	PT 400037	GU 400500	32]]]	32
PT_400044 GU_400540 51 PT_400050 GU_401790 6 6 6 PT_400050 GU_401790 6 6 PT_400056 GU_400760 29 PT_400056 GU_400750 31 PT_400064 GU_400750 31 PT_400064 GU_400751 31 31 PT_400064 GU_400770 31 PT_400064 GU_400770 31 PT_400064 GU_400771 31 31 PT_400064 GU_400780 31 PT_400067 GU_400780 31 31 PT_400075 GU_400930 62 PT_400075 GU_400930 62 PT_400077 GU_400950 29 29 PT_400078 GU_401011 32 PT_500024 GU_500041 31 31 PT_500024 GU_500041 31 31 PT_500025 GU_500131 85 PT_500027 GU_500131 85 PT_500034 GU_501350 31 31 PT_500040 GU_500281 31 PT_500040 GU_500281 31 PT_500040 GU_500281 31 PT_500040 GU_500281 31 PT_500040 GU_500282 31 31 PT_500040 GU_500282 31 31 PT_500040 GU_500282 31 31 PT_500040 GU_500282 31 31 PT_500045 GU_500824 31 31 PT_500046 GU_500282 31 31 PT_500046 GU_500282 31 31 PT_500046 GU_500282 31 31 PT_500046 GU_500282 31 31 PT_500046 GU_500284 31 31 PT_500046 GU_500	_				
PT_400050		_			
PT 400054 GU 400620 29 29 29 29 29 PT 400056 GU 400630 29 29 29 29 PT 400064 GU 400750 31 31 31 31 31 PT 400064 GU 400751 31 31 31 31 PT 400064 GU 400752 31 31 31 31 PT 400064 GU 400770 31 31 31 PT 400064 GU 400771 31 31 31 PT 400064 GU 400771 31 31 31 PT 400064 GU 400771 31 31 31 PT 400064 GU 400781 31 31 PT 400064 GU 400781 31 31 PT 400064 GU 400781 31 31 PT 400075 GU 400930 62 62 62 62 PT 400077 GU 400950 29 29 PT 400078 GU 401011 32 32 32 PT 500024 GU 500041 31 31 31 PT 500027 GU 500041 31 31 31 PT 500027 GU 500041 51 S5		_			
PT_400055	_				
PT_400064		-			
PT_400064 GU_400751 31 31 31 PT_400064 GU_4007752 31 31 31 PT_400064 GU_400770 31 31 31 PT_400064 GU_400770 31 31 31 PT_400064 GU_400780 31 31 PT_400064 GU_400780 31 31 PT_400064 GU_400781 31 31 PT_400064 GU_400781 31 31 PT_400064 GU_400781 31 31 PT_400064 GU_400930 62 62 62 PT_400075 GU_400930 62 62 PT_400077 GU_400950 29 29 PT_400078 GU_401010 32 32 PT_500024 GU_500040 31 31 PT_500024 GU_500040 31 31 PT_500024 GU_500040 31 31 PT_500027 GU_500141 85 85 85 PT_500027 GU_500140 85 PT_500027 GU_500140 85 PT_500034 GU_500180 31 31 PT_500040 GU_500280 31 31 PT_500040 GU_500280 31 31 PT_500040 GU_500282 31 31 31 PT_500040 GU_500283 31 31 PT_500040 GU_500283 31 31 PT_500040 GU_500282 31 31 31 PT_500040 GU_500283 31 31 31 PT_500045 GU_500282 31 31 31 PT_500045 GU_500824 31 31 31 PT_500045 GU_500823 31 31 31 PT_500045 GU_500824 31 31 31 PT_500045 GU_500825 31 31 31 PT_500045 GU_500825 31 31 31 PT_500045 GU_500825 31 31 31 PT_500045 GU_500826 31 31 31 TT_500045 GU_500826 31 31 31 TT_500045 GU_500826 31 31 31 TT_500045 GU_500826 31 31 31 TT_500066 GU_501100 GU_501100 GU_500806 GU_501100 GU_501100 GU_5					
PT 400064 GU 400752 31 31 31 PT 400064 GU 400770 31 31 31 31 31 PT 400064 GU 400780 31 31 31 31 PT 400064 GU 400780 31 31 31 31 PT 400064 GU 400781 31 31 31 31 PT 4000675 GU 400930 62 62 62 62 62 62 62 6					
PT_400064 GU_400770 31 31 31 PT_400064 GU_400780 31 31 31 PT_400064 GU_400781 31 31 31 PT_400064 GU_400781 31 31 31 PT_400064 GU_400781 31 31 31 PT_400075 GU_400930 62 62 62 PT_400077 GU_400950 29 29 PT_400078 GU_401010 32 32 32 PT_500024 GU_500040 31 31 31 PT_500024 GU_500041 31 31 PT_500027 GU_500131 85 85 85 PT_500024 GU_500040 85 85 PT_500027 GU_500131 85 85 PT_500024 GU_500280 31 31 97_500040 GU_500280 31 31 97_500040 GU_500282 31 31 97_500040 GU_500282 31 31 97_500040 GU_500282 31 31 97_500040 GU_500282 31 31 97_500040 GU_500283 31 31 97_500040 GU_500284 31 31 97_500045 GU_500282 31 31 31 97_500045 GU_500284 31 31 97_500045 GU_500284 31 31 97_500045 GU_500282 31 31 97_500045 GU_500284 31 31 97_500045 GU_500284 31 31 97_500045 GU_500282 31 31 31 97_500045 GU_500823 31 31 97_500045 GU_500824 31 31 97_500045 GU_500825 31 31 97_500045 GU_500825 31 97_500050 GU_501050 29 97_500050 GU_501100 29 97_500050 GU_501100 29 97_500050 GU_501100 29 97_500050 GU_501100 29 97_500066 GU_501100 29 97_500066 GU_501100 29 97_500066 GU_501100 29 97_500066 GU_501100 29 97_500068 GU_501100 29 97_500068 GU_501100 29 97_500068 GU_501100 31 97_500069 GU_501100 90 90 90 90 90 90 90		_			
PT_400064 GU_400771 31 31 31 31 PT_400064 GU_400780 31 31 31 PT_400064 GU_400781 31 31 31 PT_400075 GU_400930 62 62 62 62 PT_400077 GU_400950 29 29 29 PT_400078 GU_401010 32 32 32 PT_400078 GU_401010 32 32 32 PT_500024 GU_500040 31 31 31 PT_500024 GU_500041 31 31 31 PT_500027 GU_500131 85 85 85 PT_500027 GU_500131 85 85 PT_500027 GU_500131 85 85 PT_500027 GU_500140 85 85 PT_500040 GU_500280 31 31 31 PT_500040 GU_500280 31 31 31 PT_500040 GU_500280 31 31 31 PT_500040 GU_500281 31 31 31 PT_500040 GU_500283 31 31 31 PT_500040 GU_500283 31 31 31 PT_500045 GU_500823 31 31 31 PT_500045 GU_500823 31 31 31 PT_500045 GU_500824 31 31 31 PT_500045 GU_500825 31 31 31 PT_500066 GU_501150 29 29 PT_500050 GU_501150 29 29 PT_500050 GU_501150 29 29 PT_500050 GU_501150 29 29 PT_500053 GU_501150 29 29 PT_500066 GU_501210 29 29 PT_500066 GU_501210 29 29 PT_500068 GU_501150 29 29 PT_500069 INIMOYLE 31 31 PT_500069 INIM		_			
PT_400064 GU_400780 31 31 31 PT_400064 GU_400781 31 31 31 31 31 PT_400065 GU_400930 62 62 62 62 PT_400077 GU_400950 29 29 29 PT_400078 GU_401010 32 32 32 PT_400078 GU_401011 32 32 32 PT_500024 GU_500040 31 31 31 PT_500024 GU_500041 31 31 PT_500027 GU_500131 85 85 85 PT_500027 GU_500131 85 85 PT_500027 GU_500131 85 85 PT_500027 GU_500131 85 85 PT_500027 GU_500131 85 85 PT_500040 GU_500280 31 31 97_500040 GU_500280 31 31 97_500040 GU_500280 31 31 97_500040 GU_500280 31 31 97_500040 GU_500282 31 31 31 97_500040 GU_500284 31 31 97_500040 GU_500284 31 31 97_500045 GU_500284 31 31 97_500045 GU_500284 31 31 97_500045 GU_500820 31 31 97_500045 GU_500820 31 31 97_500045 GU_500820 31 31 97_500045 GU_500820 31 31 97_500045 GU_500823 31 31 31 97_500045 GU_500823 31 31 97_500045 GU_500823 31 31 97_500045 GU_500823 31 31 97_500045 GU_500824 31 31 97_500045 GU_500823 31 31 97_500045 GU_500824 31 31 97_500045 GU_500825 31 31 31 97_500045 GU_500825 31 31 31 97_500045 GU_500825 31 31 31 97_500045 GU_500824 31 31 31 97_500045 GU_501040 29 29 29 97_500050 GU_501150 31 31 31 97_500069 I_NIMOYLE 31 31 31 97_500069 I_NIMOYLE 31 31 31		_			
PT_400064 GU_400781 31 31 31 PT_400075 GU_400930 62 62 62 PT_400077 GU_400950 29 29 29 PT_400078 GU_401010 32 32 32 PT_400078 GU_401011 32 32 32 PT_500024 GU_500040 31 31 31 PT_500024 GU_500040 31 31 31 PT_500027 GU_500131 85 85 85 PT_500027 GU_500140 85 85 PT_500034 GU_500140 85 85 PT_500034 GU_500280 31 31 31 PT_500040 GU_500280 31 31 9T_500040 GU_500280 31 31 9T_500040 GU_500281 31 31 9T_500040 GU_500282 31 31 31 PT_500040 GU_500282 31 31 31 PT_500040 GU_500283 31 31 31 PT_500040 GU_500283 31 31 31 PT_500040 GU_500284 31 31 31 PT_500045 GU_500820 31 31 31 PT_500045 GU_500820 31 31 31 PT_500045 GU_500824 31 31 31 PT_500045 GU_500824 31 31 31 PT_500045 GU_500824 31 31 31 PT_500045 GU_500825 31 31 31 PT_500050 GU_501050 29 29 PT_500050 GU_501150 29 29 29 PT_500050 GU_501150 29 29 PT_500050 GU_501150 29 29 29 PT_500050 GU_501150 GU_501150 GU_501150 GU_501150 GU_5011		_			
PT_400075 GU_400930 62 62 97 400077 GU_400950 29 29 29 29 29 77 400078 GU_401010 32 32 32 77 400078 GU_401011 32 32 32 77 500024 GU_500040 31 31 31 77 500024 GU_500041 31 31 31 77 500027 GU_500131 85 85 85 77 500027 GU_500140 85 85 77 500027 GU_500140 85 85 77 500027 GU_500140 85 85 77 500040 GU_500280 31 31 31 77 500040 GU_500280 31 31 31 77 500040 GU_500281 31 31 31 77 500040 GU_500282 31 31 31 77 500040 GU_500282 31 31 31 77 500040 GU_500284 31 31 31 77 500040 GU_500284 31 31 31 77 500045 GU_500284 31 31 31 77 500045 GU_500824 31 31 31 77 500045 GU_500824 31 31 31 77 500045 GU_500823 31 31 31 77 500045 GU_500824 31 31 31 77 500045 GU_500825 31 31 31 77 500045 GU_501040 29 29 29 77 500050 GU_501150 29 29 29 29 29 29 29 2		_			
PT_400077 GU_400950 29 29 PT_400078 GU_401010 32 32 PT_400078 GU_401011 32 32 PT_500024 GU_500040 31 31 PT_500024 GU_500041 31 31 PT_500027 GU_500130 85 85 PT_500023 GU_501350 31 31 PT_500040 GU_501280 31 31 PT_500040 GU_500281 31 31 PT_500040 GU_500282 31 31 PT_500040 GU_500283 31 31 PT_500040 GU_500283 31 31 PT_500040 GU_500282 31 31 PT_500040 GU_500820 31 31 PT_500045 GU_500820 31 31 PT_500045 GU_500823 31 31 PT_500045 GU_500824 31 31 PT_500045 GU_500824 31 31		_			
PT_400078 GU_401010 32 32 PT_400078 GU_401011 32 32 PT_500024 GU_500040 31 31 PT_500027 GU_500041 31 31 PT_500027 GU_500131 85 85 PT_500027 GU_500140 85 85 PT_500040 GU_500280 31 31 PT_500040 GU_500280 31 31 PT_500040 GU_500281 31 31 PT_500040 GU_500282 31 31 PT_500040 GU_500283 31 31 PT_500040 GU_500284 31 31 PT_500040 GU_500284 31 31 PT_500040 GU_500284 31 31 PT_500045 GU_500820 31 31 PT_500045 GU_500823 31 31 PT_500045 GU_500824 31 31 PT_500045 GU_500825 31 31		_			
PT_400078 GU_401011 32 32 32 PT_500024 GU_500040 31 31 31 31 31 PT_500027 GU_500041 31 31 31 31 31 31 31					
PT_500024 GU_500040 31 31 31 PT_500024 GU_500041 31 31 31 PT_500027 GU_500131 85 85 85 85 PT_500027 GU_500140 85 85 PT_500027 GU_500140 85 85 PT_500024 GU_500280 31 31 31 PT_500040 GU_500280 31 31 31 PT_500040 GU_500281 31 31 PT_500040 GU_500282 31 31 31 PT_500040 GU_500283 31 31 9T_500040 GU_500283 31 31 9T_500040 GU_500284 31 31 9T_500040 GU_500284 31 31 9T_500045 GU_500820 31 31 9T_500045 GU_500820 31 31 9T_500045 GU_500823 31 31 9T_500045 GU_500823 31 31 9T_500045 GU_500824 31 31 9T_500045 GU_500825 31 31 9T_500045 GU_500825 31 31 9T_500045 GU_500825 31 31 9T_500045 GU_500804 51 51 PT_500045 GU_500804 51 51 PT_500050 GU_501040 29 29 29 PT_500050 GU_501150 29 29 PT_500050 GU_501150 29 29 PT_500050 GU_501150 29 29 PT_500050 GU_501130 31 9T_500066 GU_501120 29 29 29 PT_500053 FT_500050 GU_501130 31 9T_500066 GU_501130 31 9T_500066 GU_501130 31 9T_500066 GU_501120 29 29 29 PT_500063 FT_500060 GU_501130 31 31 31 9T_500061 FT_500061	_				
PT_500024 GU_500041 31 31 31 PT_500027 GU_500131 85 85 85 85 PT_500027 GU_500140 85 85 85 PT_500034 GU_501350 31 31 31 PT_500040 GU_500280 31 31 31 PT_500040 GU_500281 31 31 31 PT_500040 GU_500282 31 31 31 PT_500040 GU_500282 31 31 31 PT_500040 GU_500283 31 31 31 PT_500040 GU_500284 31 31 PT_500045 GU_500284 31 31 PT_500045 GU_500820 31 31 PT_500045 GU_500820 31 31 PT_500045 GU_500823 31 31 31 PT_500045 GU_500823 31 31 31 PT_500045 GU_500823 31 31 31 PT_500045 GU_500824 31 31 31 PT_500045 GU_500825 31 31 31 PT_500045 GU_500825 31 31 31 PT_500045 GU_500825 31 31 31 PT_500046 GU_500825 31 31 31 PT_500045 GU_501040 29 29 29 PT_500050 GU_501040 29 29 29 PT_500050 GU_501150 29 29 PT_500050 GU_501150 29 29 PT_500050 GU_501130 31 31 PT_500066 GU_501130 31 31 PT_500066 GU_501210 29 29 29 PT_500051 GU_501130 31 31 PT_500066 GU_501210 29 29 29 PT_500051 I_NIMOYLE 31 31 PT_500024 I_NIMOYLE 31 31 PT_500024 I_NIMOYLE 31 31 PT_500025 I_NIMOYLE 31 31 PT_500069 I_NIMOYLE 31 31 PT_500060 I_NIMOYLE 31 3					
PT_500027 GU_500131 85 85 PT_500027 GU_500140 85 85 PT_500034 GU_501350 31 31 PT_500040 GU_500280 31 31 PT_500040 GU_500281 31 31 PT_500040 GU_500282 31 31 PT_500040 GU_500283 31 31 PT_500040 GU_500284 31 31 PT_500045 GU_500820 31 31 PT_500045 GU_500823 31 31 PT_500045 GU_500823 31 31 PT_500045 GU_500824 31 31 PT_500045 GU_500825 31 31 PT_500045 GU_500825 31 31 PT_500045 GU_500825 31 31 PT_500046 GU_500825 31 31 PT_500050 GU_501040 29 29 PT_500050 GU_501150 29 29		-			
PT_500027 GU_500140 85 85 PT_500034 GU_501350 31 31 PT_500040 GU_500280 31 31 PT_500040 GU_500281 31 31 PT_500040 GU_500282 31 31 PT_500040 GU_500283 31 31 PT_500040 GU_500284 31 31 PT_500045 GU_500820 31 31 PT_500045 GU_500821 31 31 PT_500045 GU_500823 31 31 PT_500045 GU_500824 31 31 PT_500045 GU_500825 31 31 PT_500045 GU_500825 31 31 PT_500045 GU_500825 31 31 PT_500046 GU_501040 29 29 PT_500050 GU_501050 29 29 PT_500050 GU_501150 29 29 PT_500050 GU_501130 31 31					
PT_500034 GU_501350 31 31 31 PT_500040 GU_500280 31 31 31 PT_500040 GU_500281 31 31 31 PT_500040 GU_500282 31 31 31 PT_500040 GU_500282 31 31 31 PT_500040 GU_500283 31 31 31 PT_500040 GU_500284 31 31 PT_500045 GU_500820 31 31 PT_500045 GU_500821 31 31 31 PT_500045 GU_500823 31 31 31 PT_500045 GU_500823 31 31 31 PT_500045 GU_500824 31 31 31 PT_500045 GU_500825 31 31 31 PT_500045 GU_500825 31 31 31 PT_500045 GU_500825 31 31 31 PT_500046 GU_500825 31 31 31 PT_500045 GU_500804 51 51 PT_500050 GU_501040 29 29 29 PT_500050 GU_501150 29 29 29 PT_500050 GU_501150 29 29 29 PT_500053 GU_501150 29 29 29 PT_500053 GU_501130 31 31 31 PT_500066 GU_501210 29 29 29 PT_500083 I_NIMOYLE 26 26 PT_400021 I_ROIEWIC 31 31 31 PT_500024 I_NIMOYLE 34 34 34 PT_500024 I_NIMOYLE 34 34 34 PT_500025 I_NIMOYLE 34 34 34 PT_500069 I_NIMOYLE 31 31 31 PT_500069 I_NIMOYLE 31 31 31 PT_500058 I_NIMOYLE 31 31 31 PT_500058 I_NIMOYLE 31 31 31 PT_500058 I_NIMOYLE 31 31 31 PT_500059 I_NIMOYLE 31 31 31 PT_500069 I_NIMOYLE 31 31 31 PT_500069 I_ROIEWIC 31 31 31 PT_500031 I_ROIEWIC 31 31 PT_500031 I_					
PT_500040 GU_500280 31 31 31 PT_500040 GU_500281 31 31 31 PT_500040 GU_500282 31 31 31 PT_500040 GU_500283 31 31 31 PT_500040 GU_500284 31 31 31 PT_500045 GU_500820 31 31 PT_500045 GU_500820 31 31 PT_500045 GU_500821 31 31 PT_500045 GU_500823 31 31 31 PT_500045 GU_500824 31 31 PT_500045 GU_500824 31 31 9T_500045 GU_500824 31 31 9T_500045 GU_500825 31 31 9T_500046 GU_500825 31 31 9T_500050 GU_501040 29 29 29 PT_500050 GU_501040 29 29 29 PT_500050 GU_501150 29 29 29 PT_500050 GU_501150 29 29 29 PT_500050 GU_501190 29 29 PT_500050 GU_501190 29 29 PT_500066 GU_501190 29 29 PT_500066 GU_501120 29 29 29 PT_500083 INIMOYLE 26 26 PT_400021 I_ROIEWIC 31 31 31 9T_500064 I_ROIEWIC 31 31 31 9T_500066 I_ROIEWIC 31 31 31 9T_500069 I_ROIEWIC 31 31 31 9T_500051 I_ROIEWIC 31 31 9T_500051 31 31 9T_500051 31 31 31 31 9T_500051 31 31		_			
PT_500040 GU_500281 31 31 PT_500040 GU_500282 31 31 PT_500040 GU_500283 31 31 PT_500040 GU_500284 31 31 PT_500045 GU_500820 31 31 PT_500045 GU_500821 31 31 PT_500045 GU_500823 31 31 PT_500045 GU_500824 31 31 PT_500045 GU_500825 31 31 PT_500045 GU_500825 31 31 PT_500048 GU_500904 51 51 PT_500050 GU_501050 29 29 PT_500050 GU_501050 29 29 PT_500050 GU_501150 29 29 PT_500053 GU_501190 29 29 PT_500053 GU_501130 31 31 PT_500066 GU_501210 29 29 PT_500083 I_NIMOYLE 31 31	_	_			
PT_500040 GU_500282 31 31 PT_500040 GU_500283 31 31 PT_500040 GU_500284 31 31 PT_500045 GU_500820 31 31 PT_500045 GU_500821 31 31 PT_500045 GU_500823 31 31 PT_500045 GU_500824 31 31 PT_500045 GU_500825 31 31 PT_500048 GU_500825 31 31 PT_500050 GU_501040 29 29 PT_500050 GU_501150 29 29 PT_500050 GU_501150 29 29 PT_500053 GU_501150 29 29 PT_500053 GU_501130 31 31 PT_500050 GU_501120 29 29 PT_500053 GU_501210 29 29 PT_500066 GU_501210 29 29 PT_500083 I_NIMOYLE 31 31					
PT_500040 GU_500283 31 31 PT_500040 GU_500284 31 31 PT_500045 GU_500820 31 31 PT_500045 GU_500821 31 31 PT_500045 GU_500823 31 31 PT_500045 GU_500824 31 31 PT_500045 GU_500825 31 31 PT_500045 GU_500825 31 31 PT_500048 GU_500825 31 31 PT_500050 GU_501040 29 29 PT_500050 GU_501050 29 29 PT_500050 GU_501150 29 29 PT_500050 GU_501190 29 29 PT_500053 GU_501130 31 31 PT_500066 GU_501210 29 29 PT_500083 I_NIMOYLE 26 26 PT_400021 I_ROIEWIC 31 31 PT_500024 I_NIMOYLE 34 34	_	_			
PT_500040 GU_500284 31 31 PT_500045 GU_500820 31 31 PT_500045 GU_500821 31 31 PT_500045 GU_500823 31 31 PT_500045 GU_500824 31 31 PT_500045 GU_500825 31 31 PT_500048 GU_500904 51 51 PT_500050 GU_501040 29 29 PT_500050 GU_501050 29 29 PT_500050 GU_501150 29 29 PT_500050 GU_501190 29 29 PT_500053 GU_501130 31 31 PT_500066 GU_501210 29 29 PT_500083 I_NIMOYLE 26 26 PT_400021 I_ROIEWIC 31 31 PT_500075 I_NIMOYLE 34 34 PT_500075 I_NIMOYLE 31 31 PT_500068 I_NIMOYLE 31 31		_			
PT_500045 GU_500820 31 31 PT_500045 GU_500821 31 31 PT_500045 GU_500823 31 31 PT_500045 GU_500824 31 31 PT_500045 GU_500825 31 31 PT_500048 GU_500904 51 51 PT_500050 GU_501040 29 29 PT_500050 GU_501050 29 29 PT_500050 GU_501150 29 29 PT_500050 GU_501190 29 29 PT_500053 GU_501190 29 29 PT_500066 GU_501210 29 29 PT_500083 I_NIMOYLE 26 26 PT_400021 I_ROIEWIC 31 31 PT_500075 I_NIMOYLE 34 34 PT_500024 I_NIMOYLE 34 34 PT_500058 I_NIMOYLE 31 31 PT_500069 I_NIMOYLE 31 31					
PT_500045 GU_500821 31 31 PT_500045 GU_500823 31 31 PT_500045 GU_500824 31 31 PT_500045 GU_500825 31 31 PT_500048 GU_500904 51 51 PT_500050 GU_501040 29 29 PT_500050 GU_501050 29 29 PT_500050 GU_501150 29 29 PT_500050 GU_501190 29 29 PT_500053 GU_501130 31 31 PT_500066 GU_501210 29 29 PT_500083 I_NIMOYLE 26 26 PT_400021 I_ROIEWIC 31 31 PT_5000054 I_NIMOYLE 34 34 PT_5000055 I_NIMOYLE 31 31 PT_5000051 I_NIMOYLE 31 31 PT_5000051 I_NIMOYLE 31 31 PT_5000069 I_NIMOYLE 31 31 <		_			
PT_500045 GU_500823 31 31 PT_500045 GU_500824 31 31 PT_500045 GU_500825 31 31 PT_500048 GU_500904 51 51 PT_500050 GU_501040 29 29 PT_500050 GU_501050 29 29 PT_500050 GU_501150 29 29 PT_500050 GU_501190 29 29 PT_500053 GU_501210 29 29 PT_500066 GU_501210 29 29 PT_500083 I_NIMOYLE 26 26 PT_400021 I_ROIEWIC 31 31 PT_500024 I_NIMOYLE 34 34 PT_500025 I_NIMOYLE 34 34 PT_500021 I_NIMOYLE 31 31 PT_500069 I_NIMOYLE 31 31 PT_500058 I_NIMOYLE 31 31 PT_500031 I_NIMOYLE 31 31	_	_			
PT_500045 GU_500824 31 31 PT_500045 GU_500825 31 31 PT_500048 GU_500904 51 51 PT_500050 GU_501040 29 29 PT_500050 GU_501050 29 29 PT_500050 GU_501150 29 29 PT_500050 GU_501190 29 29 PT_500053 GU_501130 31 31 PT_500066 GU_501210 29 29 PT_500083 I_NIMOYLE 26 26 PT_400021 I_ROIEWIC 31 31 PT_500024 I_NIMOYLE 34 34 PT_500025 I_NIMOYLE 34 34 PT_500021 I_NIMOYLE 31 31 PT_500069 I_NIMOYLE 31 31 PT_500069 I_NIMOYLE 31 31 PT_500031 I_NIMOYLE 31 31 PT_500031 I_NIMOYLE 31 31					
PT_500045 GU_500825 31 31 PT_500048 GU_500904 51 51 PT_500050 GU_501040 29 29 PT_500050 GU_501050 29 29 PT_500050 GU_501150 29 29 PT_500050 GU_501190 29 29 PT_500053 GU_501130 31 31 PT_500066 GU_501210 29 29 PT_500083 I_NIMOYLE 26 26 PT_400021 I_ROIEWIC 31 31 PT_500024 I_NIMOYLE 34 34 PT_500075 I_NIMOYLE 34 34 PT_500021 I_NIMOYLE 31 31 PT_500069 I_NIMOYLE 31 31 PT_500058 I_NIMOYLE 31 31 PT_500031 I_NIMOYLE 31 31 PT_500031 I_ROIEWIC 31 31 PT_500037 I_ROIEWIC 31 31		_			
PT_500048 GU_500904 51 51 PT_500050 GU_501040 29 29 PT_500050 GU_501050 29 29 PT_500050 GU_501150 29 29 PT_500053 GU_501190 29 29 PT_500066 GU_501210 29 29 PT_500083 I_NIMOYLE 26 26 PT_400021 I_ROIEWIC 31 31 PT_500024 I_NIMOYLE 34 34 PT_500025 I_NIMOYLE 34 34 PT_500021 I_NIMOYLE 31 31 PT_500021 I_NIMOYLE 31 31 PT_500021 I_NIMOYLE 31 31 PT_500069 I_NIMOYLE 31 31 PT_500058 I_NIMOYLE 31 31 PT_400013 I_ROIEWIC 32 92 PT_400113 I_ROIEWIC 31 31 PT_500037 I_NIMOYLE 31 31					
PT_500050 GU_501040 29 29 PT_500050 GU_501050 29 29 PT_500050 GU_501150 29 29 PT_500053 GU_501190 29 29 PT_500066 GU_501210 29 29 PT_500083 I_NIMOYLE 26 26 PT_400021 I_ROIEWIC 31 31 PT_500024 I_NIMOYLE 34 34 PT_500075 I_NIMOYLE 34 34 PT_500021 I_NIMOYLE 31 31 PT_500069 I_NIMOYLE 31 31 PT_500069 I_NIMOYLE 31 31 PT_500058 I_NIMOYLE 31 31 PT_500058 I_NIMOYLE 31 31 PT_400096 I_ROIEWIC 92 92 PT_400113 I_ROIEWIC 31 31 PT_500037 I_NIMOYLE 31 31 PT_400136 I_ROIEWIC 40 40					
PT_500050 GU_501050 29 29 PT_500050 GU_501150 29 29 PT_500050 GU_501190 29 29 PT_500053 GU_501210 29 29 PT_500066 GU_501210 29 29 PT_500083 I_NIMOYLE 26 26 PT_400021 I_ROIEWIC 31 31 PT_500024 I_NIMOYLE 34 34 PT_500075 I_NIMOYLE 34 34 PT_500021 I_NIMOYLE 31 31 PT_400163 I_ROIEWIC 63 63 PT_500069 I_NIMOYLE 92 92 PT_500031 I_NIMOYLE 31 31 PT_400096 I_ROIEWIC 92 92 PT_400113 I_ROIEWIC 31 31 PT_500037 I_NIMOYLE 31 31 PT_400136 I_ROIEWIC 40 40 PT_400115 I_ROIEWIC 31 31	_	_			
PT_500050 GU_501150 29 29 PT_500053 GU_501130 31 31 PT_500066 GU_501210 29 29 PT_500083 I_NIMOYLE 26 26 PT_400021 I_ROIEWIC 31 31 PT_500024 I_NIMOYLE 34 34 PT_500075 I_NIMOYLE 34 34 PT_500021 I_NIMOYLE 31 31 PT_400163 I_ROIEWIC 63 63 PT_500069 I_NIMOYLE 92 92 PT_500031 I_NIMOYLE 31 31 PT_400096 I_ROIEWIC 92 92 PT_400113 I_ROIEWIC 31 31 PT_500037 I_NIMOYLE 31 31 PT_400136 I_ROIEWIC 40 40 PT_400115 I_ROIEWIC 31 31					
PT_500050 GU_501190 29 29 PT_500053 GU_501130 31 31 PT_500066 GU_501210 29 29 PT_500083 I_NIMOYLE 26 26 PT_400021 I_ROIEWIC 31 31 PT_500024 I_NIMOYLE 31 31 PT_500075 I_NIMOYLE 34 34 PT_500021 I_NIMOYLE 31 31 PT_400163 I_ROIEWIC 63 63 PT_500069 I_NIMOYLE 31 31 PT_500058 I_NIMOYLE 31 31 PT_400096 I_ROIEWIC 92 92 PT_400113 I_ROIEWIC 31 31 PT_500037 I_NIMOYLE 31 31 PT_400136 I_ROIEWIC 40 40 PT_400115 I_ROIEWIC 31 31					
PT_500053 GU_501130 31 31 PT_500066 GU_501210 29 29 PT_500083 I_NIMOYLE 26 26 PT_400021 I_ROIEWIC 31 31 PT_500024 I_NIMOYLE 31 31 PT_500075 I_NIMOYLE 34 34 PT_500021 I_NIMOYLE 31 31 PT_400163 I_ROIEWIC 63 63 PT_500069 I_NIMOYLE 92 92 PT_500058 I_NIMOYLE 31 31 PT_400096 I_ROIEWIC 92 92 PT_400113 I_ROIEWIC 31 31 PT_500037 I_NIMOYLE 31 31 PT_400136 I_ROIEWIC 40 40 PT_400115 I_ROIEWIC 31 31					
PT_500066 GU_501210 29 29 PT_500083 I_NIMOYLE 26 26 PT_400021 I_ROIEWIC 31 31 PT_500024 I_NIMOYLE 31 31 PT_500075 I_NIMOYLE 34 34 PT_500021 I_NIMOYLE 31 31 PT_400163 I_ROIEWIC 63 63 PT_500069 I_NIMOYLE 92 92 PT_500058 I_NIMOYLE 31 31 PT_400096 I_ROIEWIC 92 92 PT_400113 I_ROIEWIC 31 31 PT_500037 I_NIMOYLE 31 31 PT_400136 I_ROIEWIC 40 40 PT_400115 I_ROIEWIC 31 31	_				
PT_500083 I_NIMOYLE 26 PT_400021 I_ROIEWIC 31 31 31 PT_500024 I_NIMOYLE 31 PT_500075 I_NIMOYLE 34 PT_500021 I_NIMOYLE 31 PT_400163 I_ROIEWIC 63 PT_500069 I_NIMOYLE 92 PT_500058 I_NIMOYLE 31 PT_500031 I_NIMOYLE 31 PT_400096 I_ROIEWIC 92 PT_400113 I_ROIEWIC 31 PT_500037 I_NIMOYLE 31 PT_400136 I_ROIEWIC 40 PT_400115 I_ROIEWIC 31 31 31		_			
PT_400021 I_ROIEWIC 31 31 PT_500024 I_NIMOYLE 31 31 PT_500075 I_NIMOYLE 34 34 PT_500021 I_NIMOYLE 31 31 PT_400163 I_ROIEWIC 63 63 PT_500069 I_NIMOYLE 92 92 PT_500058 I_NIMOYLE 31 31 PT_500031 I_NIMOYLE 31 31 PT_400096 I_ROIEWIC 92 92 PT_400113 I_ROIEWIC 31 31 PT_500037 I_NIMOYLE 31 31 PT_400136 I_ROIEWIC 40 40 PT_400115 I_ROIEWIC 31 31	_	_			
PT_500024 I_NIMOYLE 31 31 PT_500075 I_NIMOYLE 34 34 PT_500021 I_NIMOYLE 31 31 PT_400163 I_ROIEWIC 63 63 PT_500069 I_NIMOYLE 92 92 PT_500058 I_NIMOYLE 31 31 PT_500031 I_NIMOYLE 31 31 PT_400096 I_ROIEWIC 92 92 PT_400113 I_ROIEWIC 31 31 PT_500037 I_NIMOYLE 31 31 PT_400136 I_ROIEWIC 40 40 PT_400115 I_ROIEWIC 31 31				 	
PT_500075 I_NIMOYLE 34 34 PT_500021 I_NIMOYLE 31 31 PT_400163 I_ROIEWIC 63 63 PT_500069 I_NIMOYLE 92 92 PT_500058 I_NIMOYLE 31 31 PT_500031 I_NIMOYLE 31 31 PT_400096 I_ROIEWIC 92 92 PT_400113 I_ROIEWIC 31 31 PT_500037 I_NIMOYLE 31 31 PT_400136 I_ROIEWIC 40 40 PT_400115 I_ROIEWIC 31 31		_			
PT_500021 I_NIMOYLE 31 31 PT_400163 I_ROIEWIC 63 63 PT_500069 I_NIMOYLE 92 92 PT_500058 I_NIMOYLE 31 31 PT_500031 I_NIMOYLE 31 31 PT_400096 I_ROIEWIC 92 92 PT_400113 I_ROIEWIC 31 31 PT_500037 I_NIMOYLE 31 31 PT_400136 I_ROIEWIC 40 40 PT_400115 I_ROIEWIC 31 31					
PT_400163 I_ROIEWIC 63 63 PT_500069 I_NIMOYLE 92 92 PT_500058 I_NIMOYLE 31 31 PT_500031 I_NIMOYLE 31 31 PT_400096 I_ROIEWIC 92 92 PT_400113 I_ROIEWIC 31 31 PT_500037 I_NIMOYLE 31 31 PT_400136 I_ROIEWIC 40 40 PT_400115 I_ROIEWIC 31 31		_			
PT_500069 I_NIMOYLE 92 92 PT_500058 I_NIMOYLE 31 31 PT_500031 I_NIMOYLE 31 31 PT_400096 I_ROIEWIC 92 92 PT_400113 I_ROIEWIC 31 31 PT_500037 I_NIMOYLE 31 31 PT_400136 I_ROIEWIC 40 40 PT_400115 I_ROIEWIC 31 31		_			
PT_500058 I_NIMOYLE 31 31 PT_500031 I_NIMOYLE 31 31 PT_400096 I_ROIEWIC 92 92 PT_400113 I_ROIEWIC 31 31 PT_500037 I_NIMOYLE 31 31 PT_400136 I_ROIEWIC 40 40 PT_400115 I_ROIEWIC 31 31	_	_			
PT_500031 I_NIMOYLE 31 31 PT_400096 I_ROIEWIC 92 92 PT_400113 I_ROIEWIC 31 31 PT_500037 I_NIMOYLE 31 31 PT_400136 I_ROIEWIC 40 40 PT_400115 I_ROIEWIC 31 31		_			
PT_400096 I_ROIEWIC 92 92 PT_400113 I_ROIEWIC 31 31 PT_500037 I_NIMOYLE 31 31 PT_400136 I_ROIEWIC 40 40 PT_400115 I_ROIEWIC 31 31					
PT_400113 I_ROIEWIC 31 31 PT_500037 I_NIMOYLE 31 31 PT_400136 I_ROIEWIC 40 40 PT_400115 I_ROIEWIC 31 31	_	_			
PT_500037 I_NIMOYLE 31 31 PT_400136 I_ROIEWIC 40 40 PT_400115 I_ROIEWIC 31 31					
PT_400136 I_ROIEWIC 40 40 PT_400115 I_ROIEWIC 31 31	_				
PT_400115 I_ROIEWIC 31 31		_	40	4	0
PT_400108				3	31
	PT_400108	I_ROIEWIC	76	7	' 6

PT 500070	I NIMOYLE	76			76
PT 400030	I ROIEWIC	31			31
PT 400099	I ROIEWIC	31			31
PT 400090	DSU 401620	<u> </u>		31	31
PT 400144	DSU 401660			31	31
PT 400090	DSU 401610			31	31
PT 400111	DSU_401390			31	31
PT 400133	DSU 401530			7	7
PT 400021	GU 400021			31	31
PT 400021	GU 400050			31	31
PT 400021	GU 400070			31	31
PT 400021	GU 400080			31	31
PT 400021	GU 400591			31	31
PT 400021	GU 400600			31	31
PT 400021	GU 400910			31	31
PT_400021	GU 400920			31	31
PT_400021	GU 401080			31	31
PT 400021	GU_401380			31	31
PT 400021	GU 401600			31	31
PT 400021	GU 401640			31	31
PT 400025	GU 400130			31	31
PT 400030	GU 400310			31	31
PT 400032	GU 400430			2	2
PT 400034	GU 400940			2	2
PT 400034	GU 401090			2	2
PT 400034	GU 401440			2	2
PT 400034	GU 400550			31	31
PT 400050	GU 400650			31	31
PT 400050	GU 400660			31	31
PT 400050	GU 401000			31	31
PT 400050	GU 401060			31	31
PT 400050	GU 401150			31	31
PT 400050	GU 401240			31	31
PT_400050	GU_401250			31	31
PT_400050	GU_401280			31	31
PT 400050	GU 401290			31	31
PT 400050	GU_401360			31	31
PT 400050	GU 401790			26	26
PT 400054	GU 400620			2	2
PT_400055	GU 400630			2	2
PT_400062	GU_400730			31	31
PT 400062	GU_400731			31	31
PT 400062	GU 400840			31	31
PT 400077	GU 400950			2	2
PT 400082	GU 401100			31	31
PT 400087	GU 401230			31	31
PT_400148	GU_401690			31	31
PT 400150	GU 401700			31	31
PT 400151	GU 401770			31	31
PT_400151	GU_401780			31	31
PT 400151	GU 401710			31	31
PT 400152	GU_401720			31	31
PT 400152	GU 401730			31	31
PT 400152	GU 401740			31	31
100102	00_101740		<u> </u>	<u> </u>	<u> </u>

	Percentage	67.68%	0.00%	32.32%	100.00%
	Total	3949	0	1886	5835
PT_500074	GU_501250		_	31	31
PT_500073	GU_501230			31	31
PT_500066	GU_501210			2	2
PT_500062	GU_501180			31	31
PT_500061	GU_501170			31	31
PT_500050	GU_501190			2	2
PT_500050	GU_501150			2	2
PT_500050	GU_501050			2	2
PT_500050	GU_501040			2	2
PT_500047	GU_500790			31	31
PT_500044	GU_500720			31	31
PT_500039	GU_500270			31	31
PT_500032	GU_501290			31	31
PT_500032	GU_501280			31	31
PT_500032	GU_501120			31	31
PT_500032	GU_500211			31	31
PT 500021	GU 501160			31	31
PT 500021	GU_500740			31	31
PT 500021	GU_500010			31	31
PT 400152	GU 401760			31	31
PT_400152	GU_401750			31	31

Table 25 – Default Commercial Data Used

14. Appendix G: Total Charges and Payments Data

The tables below list historical values for Total Charges and Total Payments in the SEM by month and currency since start of the SEM.

- Month of inclusion based on invoice date.
- Amounts are after application of Settlement Reallocation.

Market		Energy	Capacity	Market Operator	M+4 Energy	M+4 Capacity	M+4 Market Operator	M+13 Energy	M+13 Capacity	M+13 Market Operator	Ad-hoc Energy	Ad-hoc Capacity	Ad-hoc Market Operator	Total
Nov-13	ROI	£94,237,410.27	£26,111,830.04	£1,768,924.89	£1,095,479.88	£186,255.41	£10,667.03	£1,203,541.15	£58,436.00	£1,881.53	£2,162,845.35	£0.00	£0.00	126,837,271.55
	NI	£40,120,956.32	£9,383,627.04	£512,345.05	£79,171.25	£13,455.28	£753.82	£304,333.70	£18,778.73	£614.32	£591,913.98	£0.00	£0.00	51,025,949.49
Dec-13	ROI	£59,731,699.86	£27,864,400.43	£1,135,385.04	£777,997.00	£175,711.33	£8,515.85	£874,795.89	£44,746.05	£1,825.43	£0.00	£0.00	£0.00	90,615,076.88
	NI	£26,108,999.75	£9,220,782.35	£325,646.22	£58,193.58	£77,917.35	£571.58	£137,253.25	£14,599.87	£487.47	£0.00	£0.00	£0.00	35,944,451.42
Jan-14	ROI	£114,421,340.65	£24,793,160.86	£2,129,762.27	£798,055.27	£127,352.61	£7,984.34	£204,139.96	£36,418.59	£1,561.86	£473,584.35	£0.00	£0.00	142,993,360.76
	NI	£51,824,850.54	£9,142,377.84	£617,870.56	£62,006.75	£10,003.11	£595.49	£67,335.86	£14,491.45	£574.85	£141,821.26	£0.00	£0.00	61,881,927.71
Feb-14	ROI	£66,102,607.16	£27,393,747.26	£1,496,376.58	£305,733.65	£76,911.71	£2,819.89	£479,013.35	£22,451.87	£9,128.65	£381,194.91	£0.00	£0.00	96,269,985.03
	NI	£31,130,342.59	£9,846,758.26	£422,869.99	£25,720.60	£3,900.39	£240.37	£187,918.65	£15,303.03	£942.92	£235.51	£0.00	£0.00	41,634,232.31
Mar-14	ROI	£70,041,213.49	£26,285,336.21	£1,449,159.95	£261,906.17	£61,216.38	£2,226.19	£92,283.95	£30,407.22	£960.16	£0.00	£0.00	£0.00	98,224,709.72
	NI	£30,175,818.70	£9,293,564.48	£406,620.40	£46,940.79	£7,639.04	£408.77	£52,408.32	£11,933.67	£470.83	£0.00	£0.00	£0.00	39,995,805.00
Apr-14	ROI	£62,098,778.40	£21,155,742.39	£1,388,175.41	£528,104.58	£142,466.39	£4,901.73	£242,053.48	£38,030.86	£1,783.00	£0.00	£0.00	£0.00	85,600,036.24
•	NI	£26,448,426.91	£9,644,850.74	£386,840.18	£307,948.88	£77,962.26	£2,649.15	£53,805.05	£9,613.13	£381.03	£0.00	£0.00	£0.00	36,932,477.33
May-14	ROI	£68,945,192.38	£22,029,381.87	£1,615,436.17	£629,905.18	£213,410.99	£7,659.07	£192,421.65	£21,030.53	£1,110.05	£429,407.30	£0.00	£0.00	94,084,955.19
-	NI	£28,649,957.73	£7,313,397.03	£439,831.96	£149,812.37	£34,908.87	£997.82	£58,386.93	£9,959.93	£468.77	£0.03	£0.00	£0.00	36,657,721.44
Jun-14	ROI	£52,841,750.77	£17,596,854.80	£1,312,068.35	£423,771.26	£115,750.72	£4,162.65	£89,169.46	£18,685.28	£1,014.73	£28,526.30	£0.00	£0.00	72,431,754.32
	NI	£21,944,762.06	£6,361,219.34	£345,120.63	£120,971.43	£44,784.33	£1,003.03	£41,125.48	£9,461.42	£415.67	£2,532.18	£0.00	£0.00	28,871,395.57
Jul-14	ROI	£48,255,770.91	£22,988,780.17	£1,292,701.68	£332,606.61	£88,357.34	£2,943.28	£85,242.72	£17,526.18	£1,047.39	£0.00	£0.00	£0.00	73,064,976.28
	NI	£16,832,807.07	£5,122,118.14	£325,108.62	£91,338.63	£25,719.39	£870.76	£34,166.04	£7,520.83	£436.14	£0.00	£0.00	£0.00	22,440,085.62
Aug-14	ROI	£75,858,678.54	£17,424,467.63	£1,576,396.05	£255,748.90	£41,217.98	£1,835.23	£112,980.92	£0.00	£1,327.55	£123,147.19	£0.00	£0.00	73,064,976.28
	NI	£20,792,697.59	£5,164,101.59	£404,571.34	£73,223.02	£16,729.14	£695.03	£40,446.87	£0.00	£491.99	£10.52	£0.00	£0.00	22,440,085.62
Sep-14	ROI	£73,166,499.86	£17,774,079.00	£1,638,145.68	£285,506.09	£62,431.70	£3,367.28	£92,320.83	£30,020.38	£728.19	£0.00	£0.00	£0.00	93,053,099.01
	NI	£24,828,028.32	£5,414,449.74	£421,681.34	£62,719.19	£15,276.27	£566.66	£41,391.12	£13,194.54	£660.78	£0.00	£0.00	£0.00	30,797,967.96
Oct-14	ROI NI	£24,219,443.57	£5,293,829.01	£290,759.61	£125,095.27	£15,188.14	£796.75	£32,076.91	£6,465.54	£355.27	£0.00	£0.00	£0.00	29,984,010.07
		£73,931,567.89	£18,999,271.36	£1,111,306.76	£521,095.61	£105,483.15	£5,765.50	£89,815.40	£9,518.03	£802.55	£0.00	£0.00	£0.00	94,774,626.25
Nov-14	ROI	£57,386,075.03	£21,066,561.05	£829,482.91	£519,431.32	£147,151.65	£6,123.28	£79,434.93	£23,622.83	£721.00	£0.00	£0.00	£0.00	80,058,604.00
	NI	£21,159,632.98	£6,853,966.46	£220,983.06	£50,691.24	£27,250.12	£653.21	£26,795.35	£6,589.23	£253.47	£0.00	£0.00	£0.00	28,346,815.12
Dec-14	ROI NI	£70,930,088.87 £24,123,259.48	£29,867,271.70 £7,725,422.06	£888,221.25 £238,369.94	£635,976.36 £58,794.95	£143,088.63 £14,543.55	£7,086.94 £696.33	£116,364.21 £34.690.50	£26,279.71 £7,234.36	£995.87 £296.35	£0.00 £0.00	£0.00	£0.00 £0.00	102,615,373.54 32,203,307.52
	ROI	£24,123,259.48 £66,217,285.22	£7,725,422.06 £32,948,586.09	£1,048,029.61	£38,794.95 £438,657.65	£14,543.55 £106,047.92	£3,853.63	£34,690.50 £150.902.14	£7,234.36 £27,588.16	£819.15	£0.00	£2,703.81	£0.00	100,944,473.38
Jan-15	NI	£27,989,159,87	£8,572,662.67	£1,048,029.61 £280,425.53	£438,657.65 £42,989.83	£106,047.92 £9.581.57	£3,853.63 £365.00	£150,902.14 £37.526.70	£7,104.61	£819.15 £229.56	£0.00	£1,338.36	£0.00	36,941,383.70
	ROI	£27,989,159.87 £65,650,453.03	£55,349,682.44	£856,456.83	£42,989.83 £281,934.15	£56,929.88	£1,558.86	£451,006.63	£7,104.61 £29,817.73	£839.90	£68,857.79	£1,338.36 £0.00	£0.00	122,747,537.24
Feb-15	NI	£25,773,047.64	£16,395,217.13	£213,118.58	£112,874.22	£37,025.56	£783.98	£25,242.43	£5,150.11	£140.40	£0.00	£0.00	£0.00	42,562,600.05
	ROI	£53,956,274.88	£21,836,040.18	£861,676.05	£453,661.43	£115,779.65	£2,416.32	£355,096.34	£39,172.70	£877.23	£111,462.50	£0.00	£0.00	77,732,457.28
Mar-15	NI	£22,615,725.41	£8,408,410.93	£207,225.41	£147,466.81	£113,779.63 £46,471.14	£825.82	£39,513.02	£6,098.32	£183.02	£111,462.50 £282.78	£0.00	£0.00	31,472,202.66
	ROI	£49,671,449.35	£18,463,469.38	£767,415.15	£442,875.61	£132,859.46	£2,617.91	£174,481.42	£24,018.61	£806.67	£34,066.85	£0.00	£0.00	69,714,060.41
Apr-15	NI	£20,444,248.38	£5,917,010.08	£191,002.36	£178,167.11	£60,451.34	£1,059.11	£38.565.73	£8,077.48	£245.07	£24.964.25	£0.00	£0.00	26,863,790.91
	ROI	£62,682,234.81	£19,502,808.85	£978,929.74	£496,789.41	£113,309.65	£2,668.35	£257,691.56	£37,913.64	£947.65	£105,628.08	£0.00	£0.00	84,178,921.74
May-15	NI	£20,656,049.28	£5,471,708.22	£941,978.73	£284,714.17	£81,721.34	£1,530.01	£28,297.30	£5,740.95	£255.12	£458.23	£0.00	£0.00	27,472,453.35
	ROI	£49,441,454.53	£18,011,748.07	£768,412.90	£525,988.89	£125,343.18	£3,068.91	£83,564.13	£14,743.93	£639.06	£24,047.90	£0.00	£0.00	68,999,011.50
Jun-15	NI	£49,441,454.53 £16,086,817.66	£4,881,262.27	£731,152.70	£525,988.89 £190,327.69	£125,343.18 £56,176.06	£3,068.91 £1,108.32	£14,086.52	£3,263.83	£136.37	£24,047.90 £4.82	£0.00	£0.00	21,964,336.24
	ROI	£16,086,817.66 £60,081,065.67	£18,106,345.49	£/31,152.70 £938.580.42	£392.863.94	£100.250.95	£1,108.32 £2.281.34	£14,086.52 £70.409.41	£14,571.40	£136.37 £801.22	£3.383.812.96	£0.00	£0.00	83.090.982.80
Jul-15	NI	£20,399,899.80	£4,559,620.30	£901,179.27	£122,425.31	£34,196.36	£798.99	£13,983.16	£3,041.83	£170.87	£560,424.72	£0.00	£0.00	26,595,740.61
	ROI	£78,361,586.44	£18,780,406.68	£706,070.38	£980,269.55	£57,624.58	£1,113.70	£78,106.89	£15,466.63	£704.85	£100,608.41	£0.00	£0.00	99,081,958.11
Aug-15	NI	£26,593,706.25	£4,803,877.25	£717,392.01	£96,278.24	£20,145.75	£1,113.70 £293.79	£11,711.41	£2,659.00	£109.44	£1,579.59	£0.00	£0.00	32,247,752.73
	INI	120,393,700.25	14,000,077.25	1/1/,392.01	190,276.24	120,145.75	1293.79	E11,/11.41	12,059.00	1109.44	11,5/9.59	£0.00	£0.00	32,241,132.13

Table 26 - Total Charges by Month

Mark	et	Energy	Capacity	M+4 Energy	M+4 Capacity	M+4 Market Operator	M+13 Energy	M+13 Capacity	M+13 Market Operator	Ad-hoc Energy	Ad-hoc Capacity	Ad-hoc Market Operator	Total
Nov-13	ROI	€101,727,467.69	€26,117,243.83	€1,224,763.25	€189,998.42	€12,263.50	€1,215,831.35	€57,206.41	€1,470.22	€2,187,635.43	€0.00	€0.00	€132,733,880.10
	NI	€38,593,632.08	€9,396,822.98	€111,667.01	€10,330.33	€754.66	€405,512.07	€19,818.44	€503.29	€523,998.04	€0.00	€0.00	€49,063,038.90
Dec-13	ROI	€65,016,104.57	€28,265,983.93	€814,481.63	€237,772.30	€8,560.54	€742,019.49	€45,101.88	€1,753.62	€0.00	€0.00	€0.00	€95,131,777.96
	NI	€26,883,033.60	€8,854,167.97	€62,225.77	€25,458.47	€563.46	€254,389.50	€14,183.48	€467.80	€0.00	€0.00	€0.00	€36,094,490.05
Jan-14	ROI	€134,009,133.84	€23,642,517.67	€793,440.19	€126,432.23	€7,824.65	€221,578.57	€36,894.00	€1,646.36	€479,971.01	€0.00	€0.00	€159,319,438.52
	NI	€51,714,479.92	€10,157,332.65	€82,843.03	€10,154.76	€543.56	€66,035.81	€14,046.97	€605.11	€109,684.36	€0.00	€0.00	€62,155,726.17
Feb-14	ROI	€78,679,881.12	€26,819,095.36	€304,687.52	€76,805.50	€2,536.46	€531,739.65	€29,343.21	€10,349.43	€443,421.38	€0.00	€0.00	€106,897,859.63
	NI	€29,747,186.53	€10,347,544.45	€37,918.21	€4,082.15	€214.26	€179,315.25	€9,737.45	€350.80	€3.55	€0.00	€0.00	€40,326,352.65
Mar-14	ROI	€75,149,006.14	€26,180,620.54	€259,644.98	€60,397.08	€2,170.67	€127,303.70	€28,200.28	€960.40	€0.00	€0.00	€0.00	€101,808,303.79
	NI	€29,749,446.42	€9,292,032.85	€46,950.40	€8,326.93	€408.65	€52,017.29	€13,760.80	€471.08	€0.00	€0.00	€0.00	€39,163,414.42
Apr-14	ROI	€65,482,679.64	€21,981,963.17	€549,302.08	€147,627.43	€4,399.40	€259,726.57	€38,566.49	€1,783.33	€0.00	€0.00	€0.00	€88,466,048.11
-	NI	€25,517,456.45	€8,979,409.88	€303,950.50	€73,719.22	€2,138.60	€56,294.66	€9,188.57	€381.08	€0.00	€0.00	€0.00	€34,942,538.96
May-14	ROI	€68,502,489.93	€22,405,052.21	€652,683.44	€210,307.65	€7,807.32	€249,029.58	€16,425.79	€1,110.17	€9,581.32	€0.00	€0.00	€92,054,487.41
	NI	€27,515,054.00	€7,036,489.15	€150,145.26	€37,452.65	€999.79	€81,713.52	€13,718.04	€468.77	€3.89	€0.00	€0.00	€34,836,045.07
Jun-14	ROI	€53,863,542.49	€16,268,861.66	€424,333.36	€121,415.36	€4,245.54	€106,227.35	€17,318.53	€1,014.63	€10,805.33	€0.00	€0.00	€70,817,764.25
	NI	€18,301,490.12	€7,464,864.99	€121,134.45	€40,186.30	€1,005.32	€50,770.87	€10,564.39	€415.66	€29.76	€0.00	€0.00	€25,990,461.86
Jul-14	ROI	€50,929,138.15	€21,772,067.06	€326,631.36	€82,858.43	€2,938.18	€123,130.56	€17,118.42	€1,016.51	€0.00	€0.00	€0.00	€73,254,898.67
	NI	€12,936,147.70	€6,035,816.09	€91,479.13	€29,875.87	€813.16	€67,310.27	€7,807.37	€427.29	€0.00	€0.00	€0.00	€19,169,676.88
Aug-14	ROI	€76,295,371.52	€16,503,906.00	€283,973.76	€42,797.07	€2,738.01	€125,676.42	€0.00	€1,327.83	€29.36	€0.00	€0.00	€93,255,819.97
_	NI	€17,954,420.41	€5,911,052.65	€74,371.07	€15,553.63	€863.74	€54,424.97	€0.00	€488.54	€7.43	€0.00	€0.00	€24,011,182.44
Sep-14	ROI	€73,630,247.02	€17,405,067.16	€261,367.00	€62,924.88	€3,377.33	€73,033.72	€11,845.94	€728.13	€0.00	€0.00	€0.00	€91,448,591.18
-	NI	€22,272,153.08	€5,742,482.51	€49,069.86	€14,962.35	€717.66	€41,404.59	€13,672.05	€509.28	€0.00	€0.00	€0.00	€28,134,971.38
Oct-14	ROI	€82,250,495.91	€18,220,219.93	€584,729.92	€104,687.01	€6,507.05	€125,335.38	€9,519.24	€1,313.25	€0.00	€0.00	€0.00	€101,302,807.69
	NI	€18,391,944.98	€5,868,972.09	€82,257.95	€15,709.16	€1,031.70	€42,677.16	€6,422.11	€498.29	€0.00	€0.00	€0.00	€24,409,513.44
Nov-14	ROI	€64,818,088.97	€20,480,936.98	€530,386.99	€157,754.12	€6,116.91	€78,674.36	€23,606.67	€1,289.81	€0.00	€0.00	€0.00	€86,096,854.81
	NI	€14,616,605.70	€7,312,194.38	€50,960.79	€18,897.71	€653.20	€37,498.77	€6,592.72	€254.29	€0.00	€0.00	€0.00	€22,043,657.56
Dec-14	ROI	€79,262,340.64	€30,252,803.13	€636,211.01	€143,171.30	€7,087.15	€116,495.94	€25,330.11	€995.97	€0.00	€0.00	€0.00	€110,444,435.25
	NI ROI	€17,625,339.05	€7,511,303.13	€58,743.90	€14,475.87	€679.17	€34,724.44	€7,982.34	€296.61	€0.00	€0.00	€0.00	€25,253,544.51
Jan-15	NI	€77,706,417.44	€34,394,754.66	€438,764.21	€107,475.98	€4,105.28	€98,914.59	€27,079.30	€830.89	€14,240.78	€3,537.75	€0.00	€112,796,120.88
		€21,735,748.95	€7,476,289.80	€38,275.71	€8,505.48	€324.11	€25,331.16	€7,456.18	€248.46	€0.00	€691.42	€0.00	€29,292,871.27
Feb-15	ROI NI	€73,470,092.53 €19.828.437.97	€55,924,536.86 €15.954.828.70	€296,450.78 €108.022.71	€68,641.91 €28.545.69	€1,587.00 €367.07	€108,844.27 €16.957.65	€30,840.66 €4.432.19	€843.06 €141.23	€0.00 €0.00	€0.00 €0.00	€0.00 €0.00	€129,901,837.07 €35,941,733.21
	ROI	€19,828,437.97 €62,833,350.60	€15,954,828.70 €23,162,278.12	€108,022.71 €454,954.34	€28,545.69 €115,622.74	€367.07 €2,409.00	€16,957.65 €95,140.99	€4,432.19 €35,705.38	€141.23 €876.34	€0.00	€0.00	€0.00	€86,700,371.38
Mar-15	NI	€02,833,350.60	€23,162,278.12 €7,572,263.19	€454,954.34 €147,525.82	€115,622.74 €46,556.55	€2,409.00 €825.97	€95,140.99 €19,215.14	€35,705.38	€876.34 €182.86	€33.87 €726.16	€0.00	€0.00	€26,293,321.37
	ROI	£55,596,682.04	£19,228,984.53	£447.913.03	£132,018.11	£2.588.47	£93,342.92	£8,635.89 £23,125.23	£794.27	£27,655.34	£0.00	£0.00	€26,293,321.37 €75,553,103.94
Apr-15	NI	£14,229,748.35	£5,312,669.68	£178,040.01	£60,667.89	£2,588.47 £1,059.24	£28,971.47	£8,624.89	£794.27 £241.56	£27,655.34 £20,785.23	£0.00	£0.00	€75,553,103.94 €19,840,808.32
	ROI	£14,229,748.33 £67,111,651.41	£19,797,771.76	£51.325.57	£496,344.48	£1,059.24 £113,479.16	£2,634.87	£257,691.56	£32,517.87	£20,785.23 £947.37	£0.00	£0.00	€19,840,808.32 €87,864,364.05
May-15	NI	£14,205,268.80	£5,300,854.82	£14.374.56	£284,573.32	£113,479.10 £81,498.12	-£1,531.15	£237,091.30 £28,297.30	£9,511.56	£255.00	£0.00	£0.00	€87,864,364.03 €19,923,102.33
	ROI			£14,374.56 €50.329.66	,	· · · · · · · · · · · · · · · · · · ·	· · · · · ·	· · · · · · · · · · · · · · · · · · ·		£255.00 €633.94	€0.00		, ,
Jun-15	NI	€52,399,988.22 €10,536,540,86	€18,449,916.98	€50,329.66 €13,069.46	€524,214.44 €100.334.00	€125,353.28 €56,986.34	€2,989.03 -€1,109.52	€83,564.13	€15,091.05	€633.94 €136.59	€0.00	€0.00 €0.00	€71,652,080.73
	ROI	€10,536,540.86 €63,619,222.88	€4,561,917.57 €17,795,388.83	€13,069.46 €50.900.02	€190,224.00 €368,804.77	€56,986.34 €98,198.30	-€1,109.52 €2,207.87	€14,086.52 €70,409.41	€3,197.29 €14,587.16	€136.59 €801.29	€0.00	€0.00	€15,375,049.11 €82.020.520.53
Jul-15	NI	€03,019,222.88	€17,793,388.83	€30,900.02 €13,498.87	€308,804.77 €121,756.24	€35,884.73	-799.78	€70,409.41 €13,983.16	€14,387.10	€801.29 €170.96	€0.00	€0.00	€82,020,320.33 €17,603,165.65
	ROI	€12,711,689.30 €78,593,341.57	€4,703,936.76 €17,976,726.62	€13,498.87 €1.941.74	€121,756.24 €806,815.82	€35,884.73 €62,841.79	-799.78 €1,062.49	€13,983.16 €78,106.89	€3,045.41 €15,446.53	€170.96 €704.90	€0.00	€0.00	€17,603,163.65 €97,536,988.35
Aug-15	NI			- /-			€1,062.49 -€294.74	,	,	€704.90 €109.50	€0.00	€0.00	· · ·
	INI	€18,174,076.35	€5,392,403.96	€13,263.37	€191,650.14	€15,985.64	-€294.74	€11,711.41	€2,643.17	€109.50	€0.00	€0.00	€23,801,548.80

Table 27 - Total Payments by Month

15. Appendix H: Full Balancing Costs

Historical figures for full Balancing Costs of both the Trading and Capacity Markets, for the current financial year (October to September), are provided below. Information related to periods before this is available in previous Monthly Market Operator Reports.

- Positive values indicate Payments were greater than Charges.
- Negative values indicate Charges were greater than Payments.

Trading Market

Date Of Invoice	Week No	SEM Balancing Costs	VAT Balancing Costs
03/10/2014	38	-€115,563.34	-€ 12,716.83
10/10/2014	39	€103,327.94	€49,084.94
17/10/2014	40	-€315,014.02	-€ 48,688.42
24/10/2014	41	€234,738.53	€13,856.57
31/10/2014	42	€833,278.35	-€228,026.23
07/11/2014	43	€1,209,277.49	€172,019.41
14/11/2014	44	-€89,236.37	-€18,016.46
21/11/2014	45	-€726,843.59	-€105,801.85
28/11/2014	46	-€504,700.82	-€60,211.13
05/12/2014	47	-€783,945.26	-€105,665.85
12/12/2014	48	-€481,481.35	-€72,270.22
19/12/2014	49	€485,102.80	€53,433.64
31/12/2014	50	€980,523.50	€ 148,117.94
06/01/2015	51	€1,093,199.99	-€115,434.63
09/01/2015	52	€1,320,639.28	-€ 84,567.47
16/01/2015	1	€1,142,575.16	-€178,714.26
23/01/2015	2	€496,291.68	-€87,488.46
30/01/2015	3	-€871,479.91	€86,389.82
06/02/2015	4	€371,162.79	-€86,251.15
13/02/2015	5	-€198,874.86	€21,560.90
20/02/2015	6	-€341,073.88	€60,600.73
27/02/2015	7	€9,930.09	-€86,398.49
03/03/2015	8	€345,725.42	-€150,752.30
10/03/2015	9	€1,239,682.13	-€129,512.35
17/03/2015	10	€718,089.57	-€101,950.03
24/03/2015	11	-€432,482.35	€14,085.31
31/03/2015	12	€449,126.81	-€64,651.98
07/04/2015	13	€89,053.88	-€38,664.98
14/04/2015	14	-€1,012,471.70	€128,936.18
21/04/2015	15	-€839,084.24	€128,786.90
01/05/2015	16	-€299,738.05	€144,199.78
08/05/2015	17	-€100,756.77	€94,697.22
15/05/2015	18	-€766,173.39	€143,672.76
22/05/2015	19	€127,012.27	€24,101.25
29/05/2015	20	-€726,994.34	€139,338.43
05/06/2015	21	-€581,933.86	€93,736.74
12/06/2015	22	€52,638.56	€34,490.35
19/06/2015	23	-€130,069.47	€150,507.27
26/06/2015	24	-€41,136.73	€180,820.70
03/07/2015	25	€146,348.99	€155,182.53

Date Of Invoice	Week No	SEM Balancing Costs	VAT Balancing Costs
10/07/2015	26	-€804,612.35	-€337,082.05
17/07/2015	27	-€1,160,398.93	€145,979.53
24/07/2015	28	-€624,454.00	€143,384.39
31/07/2015	29	-€1,392,308.77	€183,753.05
07/08/2015	30	-€671,249.86	€93,842.84
14/08/2015	31	€203,990.07	€52,391.21
21/08/2015	32	-€1,689,320.99	€200,605.60
28/08/2015	33	-€1,328,918.96	€198,118.33

Table 28 – Full Balancing Costs for Trading Charges and Payments

Note: SEM Balancing Costs are provided based on daily exchange rates; VAT Balancing Costs are based on the Invoicing Date Trading Day exchange rate. VAT Balancing costs exclude Currency Cost related VAT.

Capacity Market

Invoice Month	SEM Balancing Costs	VAT Balancing Costs
October 2014	-€361.28	-€ 968.24
November 2014	-€348.12	-€0.03
December 2014	-€393.11	€0.00
January 2015	-€416.65	€0.04
February 2015	-€364.18	€0.02
March 2015	-€382.43	-€0.03
April 2015	-€265.40	-€0.08
May 2015	-€291.90	€801.20
June 2015	-€232.42	€5324.64
July 2015	-€246.76	-€2,177.31
August 2015	-€277.15	-£50,152.42

Table 29 - Balancing Costs for Capacity Settlement

Note: SEM Capacity Balancing Costs and VAT Balancing Costs are provided based on Annual Capacity exchange rate. VAT Balancing costs exclude Currency Cost related VAT.

16. Appendix I: MSP Algorithms

The Market Operator has two different certified solvers used to determine Unit Commitment. These solvers use the Lagrangian Relaxation (LR) and Mixed Integer Programming (MIP) methodologies.

The primary algorithm used in the SEM is Lagrangian Relaxation (LR). Under certain schedule outcomes this solution is compared to results achieved using MIP. The SEMO policy on the use of MIP has been updated and is available from the SEMO website <a href="https://example.com/her-semonth-semon

Historical information on runs and dates where the MIP algorithm has been used for published results is provided below.

Month	Ex-Ante	Ex-Ante 2	Ex-Post Indicative	Ex-Post Initial	Within Day
October 2014	10/10/2014	03/10/2014 15/10/2014 28/10/2014	06/10/2014 13/10/2014 29/10/2014	06/10/2014 13/10/2014 27/10/2014	<u>19/10/2014</u>
November 2014	-	02/11/2014 11/11/2014 15/11/2014 25/11/2014	20/11/2014 24/11/2014 26/11/2014	12/11/2014 20/11/2014 26/11/2014	Ξ
December 2014	14/12/2014	04/12/2014 14/12/2014 25/12/2014	01/12/2014	04/12/2014	Ξ
January 2015	<u>06/01/2015</u>	12/01/2015 15/01/2015 21/01/2015 23/01/2015	03/01/2015	28/01/2015	<u>16/01/2015</u>
February 2015	=	06/02/2015 07/02/2015 09/02/2015 13/02/2015 18/02/2015 23/02/2015	24/02/2015	28/02/2015	05/02/2015 10/02/2015
<u>March 2015</u>	<u>-</u>	=	<u>-</u>	<u>15/03/2015</u>	<u>24/03/2015</u>
<u>April 2015</u>	-	=	20/04/2015	20/04/2015	<u>25/04/2015</u>

Month	Ex-Ante	Ex-Ante 2	Ex-Post Indicative	Ex-Post Initial	Within Day
<u>May 2015</u>	-	<u>13/05/2015</u>	03/05/2015	=	1
<u>June 2015</u>	<u>-</u>	01/07/2015	22/06/2015	26/06/2015	11/06/2015
<u>August 2015</u>	<u>-</u>	<u>-</u>	23/07/2015	=	=
<u>August 2015</u>	=	Ξ	11/08/2015	11/08/2015	07/08/2015 31/08/2015

Table 30 - MIP Algorithms

				MIP Peak	
Operational Date	Trade Date	Run Type	LR Peak SMP	SMP	Published
02/10/2014	03/10/2014	EA2	€1000	€298.79	MIP
07/10/2014	06/10/2014	EP1	€1000	€287.16	MIP
10/10/2014	06/10/2014	EP2	€1000	€288.65	MIP
09/10/2014	10/10/2014	EA1	€1000	€338.11	MIP
14/10/2014	13/10/2014	EP1	€1000	€141.67	MIP
17/10/2014	13/10/2014	EP2	€1,000	€269.41	MIP
14/10/2014	15/10/2014	EA2	€1,000	€219.27	MIP
19/10/2014	19/10/2014	WD1	€1,000	€117.07	MIP
31/10/2014	27/10/2014	EP2	€567.43	€452.53	MIP
27/10/2014	28/10/2014	EA2	€1000	€255.85	MIP
30/10/2014	29/10/2014	EP1	€1000	€436.71	MIP
01/11/2014	02/11/2014	EA2	€1000	€215.23	MIP
10/11/2014	11/11/2014	EA2	€1000	€229.26	MIP
14/11/2014	15/11/2014	EA2	€1000	€369.02	MIP
24/11/2014	25/11/2014	EA2	€572.13	€424.16	MIP
21/11/2014	20/11/2014	EP1	€1000	€228.86	MIP
27/11/2014	26/11/2014	EP1	€1000	€380.87	MIP
25/11/2014	24/11/2014	EP1	€630.52	€560.63	MIP
16/11/2014	12/11/2014	EP2	€1000	€357.67	MIP
24/11/2014	20/11/2014	EP2	€1000	€228.14	MIP
30/11/2014	26/11/2014	EP2	€1,000	€455.21	MIP
01/12/2014	30/11/2014	EP1	€554.66	€841.81	MIP
04/12/2014	05/12/2014	EA2	€1000	€271.08	MIP
04/12/2014	30/11/2014	EP2	€554.65	€439.23	MIP
14/12/2014	15/12/2014	EA1	€585.68	€241.97	MIP
14/12/2014	15/12/2014	EA2	€585.68	€242.87	MIP

25/12/2014 26/12/2014 EA2 €584.33 €71.42 MIP 03/01/2015 02/01/2015 EP1 €560.46 €244.25 MIP 12/01/2015 13/01/2015 EA1 €550.32 €230.74 MIP 12/01/2015 13/01/2015 EA2 €1000 €162.06 MIP 15/01/2015 16/01/2015 WD1 €557.82 €176.01 MIP 21/01/2015 22/01/2015 EA2 €1000 €361.30 MIP 23/01/2015 24/01/2015 EA2 €1000 €361.30 MIP 23/01/2015 24/01/2015 EA2 €1000 €361.30 MIP 23/01/2015 24/01/2015 EA2 €1000 €361.30 MIP 05/02/2015 24/01/2015 EP2 €1000 €358.00 MIP 05/02/2015 05/02/2015 WD1 €583.65 €461.14 MIP 06/02/2015 07/02/2015 EA2 €1000 €238.69 MIP 06/02/2015 07/02/2015 EA2 €1000 €210.17 MIP 07/02/2015 08/02/2015 EA2 €1000 €211.44 MIP 07/02/2015 10/02/2015 EA2 €1000 €211.44 MIP 10/02/2015 10/02/2015 EA2 €1000 €211.44 MIP 11/02/2015 10/02/2015 EA2 €1000 €211.44 MIP 11/02/2015 10/02/2015 EA2 €1000 €211.44 MIP 11/02/2015 10/02/2015 WD1 €1000 €206.00 MIP 13/02/2015 14/02/2015 EA2 €1000 €206.00 MIP 13/02/2015 14/02/2015 EA2 €1000 €206.00 MIP 18/02/2015 19/02/2015 EA2 €1000 €238.69 MIP 18/02/2015 19/02/2015 EA2 €1000 €239.26 MIP 24/02/2015 24/02/2015 EA2 €1000 €239.26 MIP 24/02/2015 24/02/2015 EA2 €1000 €475.15 MIP 23/02/2015 24/02/2015 EA2 €1000 €418.22 MIP 24/02/2015 24/02/2015 EP2 €1000 €418.22 MIP 24/02/2015 24/03/2015 WD1 €586.24 €195.68 MIP 24/02/2015 24/03/2015 WD1 €589.68 €79.45 MIP 25/04/2015 20/04/2015 EP2 €1000 €418.02 MIP 21/04/2015 20/04/2015 EP1 €574.30 €313.07 MIP 21/05/2015 13/05/2015 EA2 €590.61 €221.99 MIP 21/05/2015 13/05/2015 EP1 €579.41 €76.14 MIP 23/06/2015 22/06/2015 EP1 €579.41 €76.14 MIP 23/06/2015 22/06/2015 EP1 €579.41 €76.14 MIP 23/06/2015 11/08/2015 EP1 €579.41 €76.14 MIP 23/06/2015 11/08/2015 EP1 €579.41 €76.52 MIP 23/07/2015 11/08/2015 EP1 €576.94 €76.52 MIP 23/07/2015 11/08/2015 EP1 €576.94 €76.52 MIP						
06/01/2015 07/01/2015 EA1 €550.32 €230.74 MIP 12/01/2015 13/01/2015 EA2 €1000 €162.06 MIP 15/01/2015 16/01/2015 EA2 €1000 €210.05 MIP 16/01/2015 16/01/2015 WD1 €557.82 €176.01 MIP 21/01/2015 22/01/2015 EA2 €554.69 €183.59 MIP 23/01/2015 24/01/2015 EA2 €1000 €361.30 MIP 28/01/2015 24/01/2015 EA2 €1000 €361.30 MIP 05/02/2015 05/02/2015 WD1 €583.65 €461.14 MIP 06/02/2015 07/02/2015 EA2 €1000 €238.69 MIP 06/02/2015 08/02/2015 EA2 €1000 €238.69 MIP 07/02/2015 08/02/2015 EA2 €1000 €238.69 MIP 07/02/2015 08/02/2015 EA2 €1000 €238.69 MIP 09/02/2015 10/02/2015 EA2 €1000 €211.44 MIP 10/02/2015 10/02/2015 EA2 €1000 €211.44 MIP 10/02/2015 10/02/2015 EA2 €1000 €200.00 MIP 13/02/2015 11/02/2015 EA2 €1000 €200.00 MIP 13/02/2015 19/02/2015 EA2 €1000 €200.00 MIP 13/02/2015 19/02/2015 EA2 €1000 €200.00 MIP 23/02/2015 19/02/2015 EA2 €1000 €390.77 MIP 18/02/2015 24/02/2015 EA2 €1000 €390.76 MIP 23/02/2015 24/02/2015 EA2 €1000 €390.76 MIP 23/02/2015 24/02/2015 EA2 €1000 €390.76 MIP 23/02/2015 24/02/2015 EA2 €1000 €390.66 MIP 24/02/2015 23/02/2015 EA2 €1000 €390.66 MIP 24/02/2015 24/02/2015 EA2 €1000 €200.00 MIP 28/02/2015 24/02/2015 EP1 €1000 €200.00 MIP 24/03/2015 24/02/2015 EP2 €1000 €418.22 MIP 25/04/2015 20/04/2015 WD1 €586.24 €195.68 MIP 24/03/2015 24/04/2015 WD1 €586.84 €195.68 MIP 24/03/2015 24/04/2015 WD1 €589.68 €80.11 MIP 25/04/2015 20/04/2015 EP1 €574.30 €313.07 MIP 11/06/2015 11/06/2015 WD1 €576.50 €200.00 MIP 23/06/2015 13/05/2015 EA2 €590.61 €221.99 MIP 04/05/2015 13/05/2015 EA2 €574.22 €110.58 MIP 23/06/2015 22/06/2015 EP1 €579.41 €76.14 MIP 30/06/2015 22/06/2015 EP2 €578.16 €285.24 MIP 30/06/2015 22/06/2015 EP1 €579.41 €76.14 MIP 30/06/2015 22/07/2015 EP2 €578.16 €285.24 MIP 30/06/2015 07/08/2015 EP1 €579.12 €71.44 MIP 30/06/2015 07/08/2015 EP1 €579.12 €71.44 MIP 31/208/2015 11/08/2015 EP1 €567.94 €76.52 MIP	25/12/2014	26/12/2014	EA2	€584.33	€71.42	MIP
12/01/2015 13/01/2015 EA2 €1000 €162.06 MIP 15/01/2015 16/01/2015 EA2 €1000 €210.05 MIP 16/01/2015 16/01/2015 WD1 €557.82 €176.01 MIP 21/01/2015 22/01/2015 EA2 €554.69 €183.59 MIP 23/01/2015 24/01/2015 EA2 €1000 €361.30 MIP 28/01/2015 24/01/2015 EA2 €1000 €361.30 MIP 28/01/2015 24/01/2015 EP2 €1000 €358.00 MIP 06/02/2015 05/02/2015 WD1 €583.65 €461.14 MIP 06/02/2015 07/02/2015 EA2 €1000 €201.17 MIP 07/02/2015 08/02/2015 EA2 €1000 €238.69 MIP 09/02/2015 10/02/2015 EA2 €1000 €238.69 MIP 10/02/2015 10/02/2015 EA2 €1000 €211.44 MIP 10/02/2015 10/02/2015 WD1 €1000 €206.00 MIP 13/02/2015 10/02/2015 EA2 €1000 €207.7 MIP 18/02/2015 14/02/2015 EA2 €1000 €207.7 MIP 18/02/2015 19/02/2015 EA2 €1000 €39.26 MIP 23/02/2015 24/02/2015 EA2 €1000 €39.26 MIP 23/02/2015 24/02/2015 EA2 €1000 €239.26 MIP 24/02/2015 23/02/2015 EA2 €1000 €239.26 MIP 24/02/2015 23/02/2015 EP1 €1000 €206.00 MIP 28/02/2015 24/02/2015 EP2 €1000 €475.15 MIP 28/02/2015 24/02/2015 EP2 €1000 €39.26 MIP 28/02/2015 24/02/2015 EP2 €1000 €478.22 MIP 24/03/2015 24/02/2015 EP2 €1000 €418.22 MIP 24/03/2015 24/03/2015 EP2 €1000 €39.26 MIP 24/03/2015 24/03/2015 EP2 €1000 €740.26 MIP 24/03/2015 24/03/2015 EP2 €1000 €740.26 MIP 24/03/2015 24/03/2015 EP2 €1000 €740.26 MIP 24/03/2015 24/03/2015 EP1 €589.68 €79.45 MIP 25/04/2015 20/04/2015 EP1 €589.68 €79.45 MIP 25/04/2015 20/04/2015 EP1 €589.68 €80.11 MIP 24/04/2015 20/04/2015 EP1 €589.68 €80.11 MIP 24/04/2015 20/04/2015 EP1 €574.30 €313.07 MIP 24/05/2015 11/06/2015 WD1 €576.50 €206.00 MIP 23/06/2015 22/06/2015 EP1 €579.41 €76.14 MIP 30/06/2015 11/06/2015 WD1 €576.50 €206.00 MIP 30/06/2015 03/05/2015 EP1 €579.41 €76.14 MIP 30/06/2015 03/05/2015 EP1 €579.41 €76.14 MIP 30/06/2015 07/08/2015 EP1 €579.41 €76.14 MIP 30/06/2015 07/08/2015 EP1 €579.41 €76.14 MIP 30/06/2015 07/08/2015 EP1 €579.42 €110.58 MIP	03/01/2015	02/01/2015	EP1	€560.46	€244.25	MIP
15/01/2015 16/01/2015 EA2 €1000 €210.05 MIP 16/01/2015 16/01/2015 WD1 €557.82 €176.01 MIP 21/01/2015 22/01/2015 EA2 €554.69 €183.59 MIP 23/01/2015 24/01/2015 EA2 €1000 €358.00 MIP 28/01/2015 24/01/2015 EP2 €1000 €358.00 MIP 05/02/2015 05/02/2015 WD1 €583.65 €461.14 MIP 06/02/2015 07/02/2015 EA2 €1000 €201.17 MIP 06/02/2015 07/02/2015 EA2 €1000 €211.47 MIP 06/02/2015 07/02/2015 EA2 €1000 €211.44 MIP 06/02/2015 10/02/2015 EA2 €1000 €211.44 MIP 10/02/2015 10/02/2015 EA2 €1000 €211.44 MIP 10/02/2015 10/02/2015 EA2 €1000 €211.44 MIP 11/02/2015 10/02/2015 EA2 €1000 €20.77 MIP 18/02/2015 12/02/2015 EA2 €1000 €20.77 MIP 18/02/2015 12/02/2015 EA2 €1000 €475.15 MIP 23/02/2015 24/02/2015 EA2 €1000 €20.77 MIP 23/02/2015 24/02/2015 EA2 €1000 €239.26 MIP 23/02/2015 24/02/2015 EA2 €1000 €206.00 MIP 28/02/2015 23/02/2015 EP1 €1000 €206.00 MIP 28/02/2015 24/02/2015 EP1 €1000 €206.00 MIP 28/02/2015 24/02/2015 EP2 €1000 €418.22 MIP 24/03/2015 24/02/2015 EP2 €1000 €418.22 MIP 24/03/2015 24/03/2015 WD1 €586.24 €195.68 MIP 24/03/2015 24/03/2015 WD1 €586.24 €195.68 MIP 24/03/2015 24/03/2015 WD1 €586.24 €195.68 MIP 25/04/2015 24/03/2015 WD1 €589.68 €80.11 MIP 25/04/2015 20/04/2015 EP1 €589.68 €80.11 MIP 25/04/2015 20/04/2015 EP2 €589.68 €80.11 MIP 25/04/2015 20/04/2015 EP1 €574.30 €313.07 MIP 23/06/2015 11/06/2015 WD1 €576.50 €206.00 MIP 23/06/2015 10/06/2015 EP1 €574.30 €313.07 MIP 23/06/2015 11/06/2015 WD1 €576.50 €206.00 MIP 23/06/2015 22/06/2015 EP1 €574.30 €313.07 MIP 23/06/2015 10/06/2015 EP1 €574.30 €313.07 MIP 23/06/2015 20/04/2015 EP1 €574.30 €313.07 MIP 23/06/2015 10/06/2015 EP1 €579.41 €76.14 MIP 23/06/2015 10/06/2015 EP1 €579.41 €76.14 MIP 23/06/2015 01/07/2015 EP2 €579.42 €110.58 MIP 23/06/2015 01/07/2015 EP2 €579.42 €110.58 MIP 23/06/2015 01/06/2015 WD1 €579.12 €71.44 MIP	06/01/2015	07/01/2015	EA1	€550.32	€230.74	MIP
16/01/2015 16/01/2015 WD1 €557.82 €176.01 MIP 21/01/2015 22/01/2015 EA2 €554.69 €183.59 MIP 23/01/2015 24/01/2015 EA2 €1000 €361.30 MIP 28/01/2015 24/01/2015 EP2 €1000 €358.00 MIP 05/02/2015 24/01/2015 EP2 €1000 €358.00 MIP 06/02/2015 05/02/2015 WD1 €583.65 €461.14 MIP 06/02/2015 07/02/2015 EA2 €1000 €201.17 MIP 07/02/2015 08/02/2015 EA2 €1000 €211.44 MIP 09/02/2015 10/02/2015 EA2 €1000 €211.44 MIP 10/02/2015 10/02/2015 EA2 €1000 €206.00 MIP 13/02/2015 14/02/2015 EA2 €1000 €475.15 MIP 23/02/2015 24/02/2015 EA2 €1000 €39.26 MIP 24/02/2015 24/02/201	12/01/2015	13/01/2015	EA2	€1000	€162.06	MIP
21/01/2015 22/01/2015 EA2 €554.69 €183.59 MIP 23/01/2015 24/01/2015 EA2 €1000 €361.30 MIP 28/01/2015 24/01/2015 EP2 €1000 €358.00 MIP 05/02/2015 05/02/2015 WD1 €583.65 €461.14 MIP 06/02/2015 07/02/2015 EA2 €1000 €201.17 MIP 07/02/2015 08/02/2015 EA2 €1000 €238.69 MIP 09/02/2015 10/02/2015 EA2 €1000 €211.44 MIP 10/02/2015 10/02/2015 EA2 €1000 €211.44 MIP 10/02/2015 10/02/2015 EA2 €1000 €206.00 MIP 13/02/2015 14/02/2015 EA2 €1000 €475.15 MIP 23/02/2015 24/02/2015 EA2 €1000 €475.15 MIP 24/02/2015 24/02/2015 EP1 €1000 €481.22 MIP 15/03/2015 11/03/2015	15/01/2015	16/01/2015	EA2	€1000	€210.05	MIP
23/01/2015 24/01/2015 EA2 €1000 €361.30 MIP 28/01/2015 24/01/2015 EP2 €1000 €358.00 MIP 05/02/2015 05/02/2015 WD1 €583.65 €461.14 MIP 06/02/2015 07/02/2015 EA2 €1000 €201.17 MIP 07/02/2015 08/02/2015 EA2 €1000 €211.44 MIP 09/02/2015 10/02/2015 EA2 €1000 €211.44 MIP 10/02/2015 10/02/2015 EA2 €1000 €206.00 MIP 13/02/2015 14/02/2015 EA2 €1000 €920.77 MIP 18/02/2015 19/02/2015 EA2 €1000 €475.15 MIP 23/02/2015 24/02/2015 EA2 €1000 €275.15 MIP 23/02/2015 24/02/2015 EA2 €1000 €475.15 MIP 24/02/2015 24/02/2015 EP1 €1000 €418.22 MIP 24/02/2015 11/03/2015 </td <td>16/01/2015</td> <td>16/01/2015</td> <td>WD1</td> <td>€557.82</td> <td>€176.01</td> <td>MIP</td>	16/01/2015	16/01/2015	WD1	€557.82	€176.01	MIP
28/01/2015 24/01/2015 EP2 €1000 €358.00 MIP 05/02/2015 05/02/2015 WD1 €583.65 €461.14 MIP 06/02/2015 07/02/2015 EA2 €1000 €201.17 MIP 07/02/2015 08/02/2015 EA2 €1000 €238.69 MIP 09/02/2015 10/02/2015 EA2 €1000 €211.44 MIP 10/02/2015 10/02/2015 WD1 €1000 €206.00 MIP 13/02/2015 14/02/2015 EA2 €1000 €2920.77 MIP 18/02/2015 14/02/2015 EA2 €1000 €475.15 MIP 23/02/2015 19/02/2015 EA2 €1000 €239.26 MIP 24/02/2015 24/02/2015 EA2 €1000 €239.26 MIP 24/02/2015 23/02/2015 EP1 €1000 €418.22 MIP 15/03/2015 11/03/2015 EP2 €1000 €740.26 MIP 24/03/2015 11/03/2015<	21/01/2015	22/01/2015	EA2	€554.69	€183.59	MIP
05/02/2015 05/02/2015 WD1 €583.65 €461.14 MIP 06/02/2015 07/02/2015 EA2 €1000 €201.17 MIP 07/02/2015 08/02/2015 EA2 €1000 €238.69 MIP 09/02/2015 10/02/2015 EA2 €1000 €211.44 MIP 10/02/2015 10/02/2015 EA2 €1000 €206.00 MIP 13/02/2015 14/02/2015 EA2 €1000 €920.77 MIP 18/02/2015 19/02/2015 EA2 €1000 €475.15 MIP 23/02/2015 19/02/2015 EA2 €1000 €239.26 MIP 24/02/2015 24/02/2015 EA2 €1000 €239.26 MIP 24/02/2015 24/02/2015 EP1 €1000 €476.00 MIP 24/02/2015 24/02/2015 EP2 €1000 €740.26 MIP 24/03/2015 11/03/2015 EP2 €1000 €740.26 MIP 24/03/2015 WD1	23/01/2015	24/01/2015	EA2	€1000	€361.30	MIP
06/02/2015 07/02/2015 EA2 €1000 €201.17 MIP 07/02/2015 08/02/2015 EA2 €1000 €238.69 MIP 09/02/2015 10/02/2015 EA2 €1000 €211.44 MIP 10/02/2015 10/02/2015 WD1 €1000 €206.00 MIP 13/02/2015 14/02/2015 EA2 €1000 €920.77 MIP 18/02/2015 19/02/2015 EA2 €1000 €475.15 MIP 23/02/2015 24/02/2015 EA2 €1000 €239.26 MIP 24/02/2015 24/02/2015 EA2 €1000 €239.26 MIP 24/02/2015 24/02/2015 EP1 €1000 €239.26 MIP 24/02/2015 24/02/2015 EP1 €1000 €239.26 MIP 24/02/2015 24/02/2015 EP1 €1000 €418.22 MIP 15/03/2015 11/03/2015 EP2 €1000 €740.26 MIP 24/03/2015 24/03/2015 <td>28/01/2015</td> <td>24/01/2015</td> <td>EP2</td> <td>€1000</td> <td>€358.00</td> <td>MIP</td>	28/01/2015	24/01/2015	EP2	€1000	€358.00	MIP
07/02/2015 08/02/2015 EA2 €1000 €238.69 MIP 09/02/2015 10/02/2015 EA2 €1000 €211.44 MIP 10/02/2015 10/02/2015 WD1 €1000 €206.00 MIP 13/02/2015 14/02/2015 EA2 €1000 €920.77 MIP 18/02/2015 19/02/2015 EA2 €1000 €239.26 MIP 23/02/2015 24/02/2015 EA2 €1000 €239.26 MIP 24/02/2015 23/02/2015 EP1 €1000 €206.00 MIP 28/02/2015 24/02/2015 EP2 €1000 €418.22 MIP 15/03/2015 11/03/2015 EP2 €1000 €740.26 MIP 24/03/2015 11/03/2015 EP2 €1000 €740.26 MIP 24/03/2015 24/03/2015 WD1 €586.24 €195.68 MIP 21/04/2015 20/04/2015 WD1 €589.68 €79.45 MIP 25/04/2015 24/04/2015<	05/02/2015	05/02/2015	WD1	€583.65	€461.14	MIP
09/02/2015 10/02/2015 EA2 €1000 €211.44 MIP 10/02/2015 10/02/2015 WD1 €1000 €206.00 MIP 13/02/2015 14/02/2015 EA2 €1000 €920.77 MIP 18/02/2015 19/02/2015 EA2 €1000 €475.15 MIP 23/02/2015 24/02/2015 EA2 €1000 €239.26 MIP 24/02/2015 23/02/2015 EP1 €1000 €206.00 MIP 28/02/2015 24/02/2015 EP2 €1000 €418.22 MIP 15/03/2015 11/03/2015 EP2 €1000 €740.26 MIP 24/03/2015 11/03/2015 EP2 €1000 €740.26 MIP 24/03/2015 24/03/2015 WD1 €586.24 €195.68 MIP 21/04/2015 20/04/2015 EP1 €589.68 €79.45 MIP 25/04/2015 24/04/2015 WD1 €1,000 €162.18 MIP 24/04/2015 20/04/2015	06/02/2015	07/02/2015	EA2	€1000	€201.17	MIP
10/02/2015 10/02/2015 WD1 €1000 €206.00 MIP 13/02/2015 14/02/2015 EA2 €1000 €920.77 MIP 18/02/2015 19/02/2015 EA2 €1000 €475.15 MIP 23/02/2015 24/02/2015 EA2 €1000 €239.26 MIP 24/02/2015 23/02/2015 EP1 €1000 €206.00 MIP 28/02/2015 24/02/2015 EP2 €1000 €418.22 MIP 15/03/2015 11/03/2015 EP2 €1000 €740.26 MIP 24/03/2015 11/03/2015 WD1 €586.24 €195.68 MIP 21/04/2015 20/04/2015 WD1 €586.24 €195.68 MIP 21/04/2015 20/04/2015 WD1 €1,000 €162.18 MIP 25/04/2015 24/04/2015 WD1 €1,000 €162.18 MIP 24/04/2015 20/04/2015 EP2 €589.68 €80.11 MIP 12/05/2015 13/05/2015 EA2 €590.61 €221.99 MIP 04/05/2015	07/02/2015	08/02/2015	EA2	€1000	€238.69	MIP
13/02/2015 14/02/2015 EA2 €1000 €920.77 MIP 18/02/2015 19/02/2015 EA2 €1000 €475.15 MIP 23/02/2015 24/02/2015 EA2 €1000 €239.26 MIP 24/02/2015 23/02/2015 EP1 €1000 €206.00 MIP 28/02/2015 24/02/2015 EP2 €1000 €418.22 MIP 15/03/2015 11/03/2015 EP2 €1000 €740.26 MIP 24/03/2015 WD1 €586.24 €195.68 MIP 21/04/2015 20/04/2015 WD1 €589.68 €79.45 MIP 25/04/2015 20/04/2015 WD1 €1,000 €162.18 MIP 24/04/2015 WD1 €1,000 €162.18 MIP 24/04/2015 WD1 €1,000 €162.18 MIP 24/04/2015 WD1 €1,000 €162.18 MIP 12/05/2015 13/05/2015 EA2 €589.68 €80.11 MIP 12/05/2015 03/05/2015 EP1 €574.30 €313.07 MIP<	09/02/2015	10/02/2015	EA2	€1000	€211.44	MIP
18/02/2015 19/02/2015 EA2 €1000 €475.15 MIP 23/02/2015 24/02/2015 EA2 €1000 €239.26 MIP 24/02/2015 23/02/2015 EP1 €1000 €206.00 MIP 28/02/2015 24/02/2015 EP2 €1000 €418.22 MIP 15/03/2015 11/03/2015 EP2 €1000 €740.26 MIP 24/03/2015 24/03/2015 WD1 €586.24 €195.68 MIP 21/04/2015 20/04/2015 EP1 €589.68 €79.45 MIP 25/04/2015 20/04/2015 WD1 €1,000 €162.18 MIP 24/04/2015 20/04/2015 EP2 €589.68 €80.11 MIP 24/04/2015 20/04/2015 EP2 €589.68 €80.11 MIP 12/05/2015 13/05/2015 EA2 €590.61 €221.99 MIP 04/05/2015 03/05/2015 EP1 €574.30 €313.07 MIP 11/06/2015 WD1 €576.50 €206.00 MIP 23/06/2015 22/06/2015 <td>10/02/2015</td> <td>10/02/2015</td> <td>WD1</td> <td>€1000</td> <td>€206.00</td> <td>MIP</td>	10/02/2015	10/02/2015	WD1	€1000	€206.00	MIP
23/02/2015 24/02/2015 EA2 €1000 €239.26 MIP 24/02/2015 23/02/2015 EP1 €1000 €206.00 MIP 28/02/2015 24/02/2015 EP2 €1000 €418.22 MIP 15/03/2015 11/03/2015 EP2 €1000 €740.26 MIP 24/03/2015 24/03/2015 WD1 €586.24 €195.68 MIP 21/04/2015 20/04/2015 EP1 €589.68 €79.45 MIP 25/04/2015 24/04/2015 WD1 €1,000 €162.18 MIP 24/04/2015 20/04/2015 EP2 €589.68 €80.11 MIP 24/04/2015 20/04/2015 EP2 €589.68 €80.11 MIP 12/05/2015 13/05/2015 EA2 €590.61 €221.99 MIP 04/05/2015 03/05/2015 EP1 €574.30 €313.07 MIP 11/06/2015 WD1 €576.50 €206.00 MIP 23/06/2015 22/06/2015 EP1 €579.41 €76.14 MIP 30/06/2015 01/07/2015 </td <td>13/02/2015</td> <td>14/02/2015</td> <td>EA2</td> <td>€1000</td> <td>€920.77</td> <td>MIP</td>	13/02/2015	14/02/2015	EA2	€1000	€920.77	MIP
24/02/2015 23/02/2015 EP1 €1000 €206.00 MIP 28/02/2015 24/02/2015 EP2 €1000 €418.22 MIP 15/03/2015 11/03/2015 EP2 €1000 €740.26 MIP 24/03/2015 24/03/2015 WD1 €586.24 €195.68 MIP 21/04/2015 20/04/2015 EP1 €589.68 €79.45 MIP 25/04/2015 24/04/2015 WD1 €1,000 €162.18 MIP 24/04/2015 20/04/2015 EP2 €589.68 €80.11 MIP 12/05/2015 13/05/2015 EA2 €590.61 €221.99 MIP 04/05/2015 03/05/2015 EP1 €574.30 €313.07 MIP 11/06/2015 11/06/2015 WD1 €576.50 €206.00 MIP 23/06/2015 22/06/2015 EP1 €579.41 €76.14 MIP 30/06/2015 20/06/2015 EP2 €578.16 €285.24 MIP 30/06/2015 20/07/2015 EA2 €574.22 €110.58 MIP 23/07/201	18/02/2015	19/02/2015	EA2	€1000	€475.15	MIP
28/02/2015 24/02/2015 EP2 €1000 €418.22 MIP 15/03/2015 11/03/2015 EP2 €1000 €740.26 MIP 24/03/2015 24/03/2015 WD1 €586.24 €195.68 MIP 21/04/2015 20/04/2015 EP1 €589.68 €79.45 MIP 25/04/2015 24/04/2015 WD1 €1,000 €162.18 MIP 24/04/2015 20/04/2015 EP2 €589.68 €80.11 MIP 12/05/2015 13/05/2015 EA2 €590.61 €221.99 MIP 04/05/2015 03/05/2015 EP1 €574.30 €313.07 MIP 11/06/2015 11/06/2015 WD1 €576.50 €206.00 MIP 23/06/2015 22/06/2015 EP1 €579.41 €76.14 MIP 30/06/2015 26/06/2015 EP2 €578.16 €285.24 MIP 30/06/2015 26/06/2015 EA2 €574.22 €110.58 MIP 23/07/2015 22/07/2015 EP1 €1,000 €86.14 MIP 07/08/201	23/02/2015	24/02/2015	EA2	€1000	€239.26	MIP
15/03/2015 11/03/2015 EP2 €1000 €740.26 MIP 24/03/2015 24/03/2015 WD1 €586.24 €195.68 MIP 21/04/2015 20/04/2015 EP1 €589.68 €79.45 MIP 25/04/2015 24/04/2015 WD1 €1,000 €162.18 MIP 24/04/2015 20/04/2015 EP2 €589.68 €80.11 MIP 12/05/2015 13/05/2015 EA2 €590.61 €221.99 MIP 04/05/2015 03/05/2015 EP1 €574.30 €313.07 MIP 11/06/2015 11/06/2015 WD1 €576.50 €206.00 MIP 23/06/2015 22/06/2015 EP1 €579.41 €76.14 MIP 30/06/2015 26/06/2015 EP2 €578.16 €285.24 MIP 30/06/2015 01/07/2015 EA2 €574.22 €110.58 MIP 23/07/2015 22/07/2015 EP1 €1,000 €86.14 MIP 07/08/2015 11/08/2015 EP1 €567.94 €76.52 MIP 15/08/20	24/02/2015	23/02/2015	EP1	€1000	€206.00	MIP
24/03/2015 24/03/2015 WD1 €586.24 €195.68 MIP 21/04/2015 20/04/2015 EP1 €589.68 €79.45 MIP 25/04/2015 24/04/2015 WD1 €1,000 €162.18 MIP 24/04/2015 20/04/2015 EP2 €589.68 €80.11 MIP 12/05/2015 13/05/2015 EA2 €590.61 €221.99 MIP 04/05/2015 03/05/2015 EP1 €574.30 €313.07 MIP 11/06/2015 11/06/2015 WD1 €576.50 €206.00 MIP 23/06/2015 22/06/2015 EP1 €579.41 €76.14 MIP 30/06/2015 26/06/2015 EP2 €578.16 €285.24 MIP 30/06/2015 01/07/2015 EA2 €574.22 €110.58 MIP 23/07/2015 22/07/2015 EP1 €1,000 €86.14 MIP 07/08/2015 07/08/2015 WD1 €579.12 €71.44 MIP 15/08/2015 11/08/2015 EP1 €567.94 €76.52 MIP 15/08/2	28/02/2015	24/02/2015	EP2	€1000	€418.22	MIP
21/04/2015 20/04/2015 EP1 €589.68 €79.45 MIP 25/04/2015 24/04/2015 WD1 €1,000 €162.18 MIP 24/04/2015 20/04/2015 EP2 €589.68 €80.11 MIP 12/05/2015 13/05/2015 EA2 €590.61 €221.99 MIP 04/05/2015 03/05/2015 EP1 €574.30 €313.07 MIP 11/06/2015 11/06/2015 WD1 €576.50 €206.00 MIP 23/06/2015 22/06/2015 EP1 €579.41 €76.14 MIP 30/06/2015 26/06/2015 EP2 €578.16 €285.24 MIP 30/06/2015 01/07/2015 EA2 €574.22 €110.58 MIP 23/07/2015 22/07/2015 EP1 €1,000 €86.14 MIP 07/08/2015 07/08/2015 WD1 €579.12 €71.44 MIP 15/08/2015 11/08/2015 EP1 €567.94 €76.52 MIP 15/08/2015 11/08/2015 EP2 €576.94 €76.52 MIP	15/03/2015	11/03/2015	EP2	€1000	€740.26	MIP
25/04/2015 24/04/2015 WD1 €1,000 €162.18 MIP 24/04/2015 20/04/2015 EP2 €589.68 €80.11 MIP 12/05/2015 13/05/2015 EA2 €590.61 €221.99 MIP 04/05/2015 03/05/2015 EP1 €574.30 €313.07 MIP 11/06/2015 11/06/2015 WD1 €576.50 €206.00 MIP 23/06/2015 22/06/2015 EP1 €579.41 €76.14 MIP 30/06/2015 26/06/2015 EP2 €578.16 €285.24 MIP 30/06/2015 01/07/2015 EA2 €574.22 €110.58 MIP 23/07/2015 22/07/2015 EP1 €1,000 €86.14 MIP 07/08/2015 07/08/2015 WD1 €579.12 €71.44 MIP 12/08/2015 11/08/2015 EP1 €567.94 €76.52 MIP 15/08/2015 11/08/2015 EP2 €576.94 €76.52 MIP	24/03/2015	24/03/2015	WD1	€586.24	€195.68	MIP
24/04/2015 20/04/2015 EP2 €589.68 €80.11 MIP 12/05/2015 13/05/2015 EA2 €590.61 €221.99 MIP 04/05/2015 03/05/2015 EP1 €574.30 €313.07 MIP 11/06/2015 11/06/2015 WD1 €576.50 €206.00 MIP 23/06/2015 22/06/2015 EP1 €579.41 €76.14 MIP 30/06/2015 26/06/2015 EP2 €578.16 €285.24 MIP 30/06/2015 01/07/2015 EA2 €574.22 €110.58 MIP 23/07/2015 22/07/2015 EP1 €1,000 €86.14 MIP 07/08/2015 07/08/2015 WD1 €579.12 €71.44 MIP 12/08/2015 11/08/2015 EP1 €567.94 €76.52 MIP 15/08/2015 11/08/2015 EP2 €576.94 €76.52 MIP	21/04/2015	20/04/2015	EP1	€589.68	€79.45	MIP
12/05/2015 13/05/2015 EA2 €590.61 €221.99 MIP 04/05/2015 03/05/2015 EP1 €574.30 €313.07 MIP 11/06/2015 11/06/2015 WD1 €576.50 €206.00 MIP 23/06/2015 22/06/2015 EP1 €579.41 €76.14 MIP 30/06/2015 26/06/2015 EP2 €578.16 €285.24 MIP 30/06/2015 01/07/2015 EA2 €574.22 €110.58 MIP 23/07/2015 22/07/2015 EP1 €1,000 €86.14 MIP 07/08/2015 07/08/2015 WD1 €579.12 €71.44 MIP 12/08/2015 11/08/2015 EP1 €567.94 €76.52 MIP 15/08/2015 11/08/2015 EP2 €576.94 €76.52 MIP	25/04/2015	24/04/2015	WD1	€1,000	€162.18	MIP
04/05/2015 03/05/2015 EP1 €574.30 €313.07 MIP 11/06/2015 11/06/2015 WD1 €576.50 €206.00 MIP 23/06/2015 22/06/2015 EP1 €579.41 €76.14 MIP 30/06/2015 26/06/2015 EP2 €578.16 €285.24 MIP 30/06/2015 01/07/2015 EA2 €574.22 €110.58 MIP 23/07/2015 22/07/2015 EP1 €1,000 €86.14 MIP 07/08/2015 07/08/2015 WD1 €579.12 €71.44 MIP 12/08/2015 11/08/2015 EP1 €567.94 €76.52 MIP 15/08/2015 11/08/2015 EP2 €576.94 €76.52 MIP	24/04/2015	20/04/2015	EP2	€589.68	€80.11	MIP
11/06/2015 11/06/2015 WD1 €576.50 €206.00 MIP 23/06/2015 22/06/2015 EP1 €579.41 €76.14 MIP 30/06/2015 26/06/2015 EP2 €578.16 €285.24 MIP 30/06/2015 01/07/2015 EA2 €574.22 €110.58 MIP 23/07/2015 22/07/2015 EP1 €1,000 €86.14 MIP 07/08/2015 07/08/2015 WD1 €579.12 €71.44 MIP 12/08/2015 11/08/2015 EP1 €567.94 €76.52 MIP 15/08/2015 11/08/2015 EP2 €576.94 €76.52 MIP	12/05/2015	13/05/2015	EA2	€590.61	€221.99	MIP
23/06/2015 22/06/2015 EP1 €579.41 €76.14 MIP 30/06/2015 26/06/2015 EP2 €578.16 €285.24 MIP 30/06/2015 01/07/2015 EA2 €574.22 €110.58 MIP 23/07/2015 22/07/2015 EP1 €1,000 €86.14 MIP 07/08/2015 07/08/2015 WD1 €579.12 €71.44 MIP 12/08/2015 11/08/2015 EP1 €567.94 €76.52 MIP 15/08/2015 11/08/2015 EP2 €576.94 €76.52 MIP	04/05/2015	03/05/2015	EP1	€574.30	€313.07	MIP
30/06/2015 26/06/2015 EP2 €578.16 €285.24 MIP 30/06/2015 01/07/2015 EA2 €574.22 €110.58 MIP 23/07/2015 22/07/2015 EP1 €1,000 €86.14 MIP 07/08/2015 07/08/2015 WD1 €579.12 €71.44 MIP 12/08/2015 11/08/2015 EP1 €567.94 €76.52 MIP 15/08/2015 11/08/2015 EP2 €576.94 €76.52 MIP	11/06/2015	11/06/2015	WD1	€576.50	€206.00	MIP
30/06/2015 01/07/2015 EA2 €574.22 €110.58 MIP 23/07/2015 22/07/2015 EP1 €1,000 €86.14 MIP 07/08/2015 07/08/2015 WD1 €579.12 €71.44 MIP 12/08/2015 11/08/2015 EP1 €567.94 €76.52 MIP 15/08/2015 11/08/2015 EP2 €576.94 €76.52 MIP	23/06/2015	22/06/2015	EP1	€579.41	€76.14	MIP
23/07/2015 22/07/2015 EP1 €1,000 €86.14 MIP 07/08/2015 07/08/2015 WD1 €579.12 €71.44 MIP 12/08/2015 11/08/2015 EP1 €567.94 €76.52 MIP 15/08/2015 11/08/2015 EP2 €576.94 €76.52 MIP	30/06/2015	26/06/2015	EP2	€578.16	€285.24	MIP
07/08/2015 07/08/2015 WD1 €579.12 €71.44 MIP 12/08/2015 11/08/2015 EP1 €567.94 €76.52 MIP 15/08/2015 11/08/2015 EP2 €576.94 €76.52 MIP	30/06/2015	01/07/2015	EA2	€574.22	€110.58	MIP
12/08/2015 11/08/2015 EP1 €567.94 €76.52 MIP 15/08/2015 11/08/2015 EP2 €576.94 €76.52 MIP	23/07/2015	22/07/2015	EP1	€1,000	€86.14	MIP
15/08/2015 11/08/2015 EP2 €576.94 €76.52 MIP	07/08/2015	07/08/2015	WD1	€579.12	€71.44	MIP
	12/08/2015	11/08/2015	EP1	€567.94	€76.52	MIP
31/08/2015 31/08/2015 WD1 €1,000 €66.29 MIP	15/08/2015	11/08/2015	EP2	€576.94	€76.52	MIP
	31/08/2015	31/08/2015	WD1	€1,000	€66.29	MIP

Table 31 - MIP Vs LR Peak Price Comparison