

Market Operator Monthly Report - Draft

February 2017

Table of Contents

EXECUTIVE SUMMARY	4
MONTHLY STATISTICS	5
TRADING AND SETTLEMENT CODE BREACHES JOINING AND TERMINATING PARTIES AND UNITS • PT_400021 AIRTRICITY LIMITED – GU_401600 BEAM HILL WINDFARM SUSPENSION OF PARTICIPANTS	6 6
FINANCIAL STATISTICS	7
TOTAL CHARGES FOR EACH CURRENCY TOTAL PAYMENTS FOR EACH CURRENCY TOTAL BALANCING COSTS TOTAL CURRENCY COSTS CUMULATIVE IMPERFECTIONS COSTS VS BUDGET FINANCIAL CHANGES BETWEEN INITIAL SETTLEMENT AND SUBSEQUENT RERUNS 3.1.1 Energy Market 3.1.2 Capacity Market	8 11 12 13 13 16
HELPDESK CALL STATISTICS	-
DISPUTES AND QUERIES	21
CENTRAL SYSTEMS	22
 6.1 PROPORTION OF DEFAULT DATA USED 6.2 PROPORTION OF ESTIMATED METER DATA USED IN INITIAL SETTLEMENT AND RESETTLEMENT 6.3 LIST OF SYSTEM ERRORS AND RE-RUNS	22 22 22 22 22 22 23 27
OCCASIONAL COMPONENTS	
7.1 DISASTER RECOVERY/BUSINESS CONTINUITY TESTS 7.3 COMMUNICATIONS OR SYSTEMS FAILURES 7.4 DENIAL OF SERVICE ATTACKS 7.5 SUBMISSION OF PARAMETERS TO RAS FOR APPROVAL APPENDIX A: DETAIL OF TRADING AND SETTLEMENT CODE BREACHES	30 30 30
DATA PROVIDER	
MARKET PARTICIPANT SEMO - PRICING AND SCHEDULING SEMO – SETTLEMENTS SEMO - FUNDS TRANSFER SEMO - CREDIT MANAGEMENT SEMO – OTHER	31 31 32 32 32
APPENDIX B: LIST OF QUERIES BY TYPE	33
APPENDIX D: DETAILS OF OPERATIONAL TIMINGS	35
MARKET SCHEDULE AND PRICE RUNS	36
APPENDIX E: IMPERFECTIONS CHARGE	
APPENDIX F: DEFAULT COMMERCIAL OFFER DATA USED	45

APPENDIX G: TOTAL CHARGES AND PAYMENTS DATA	50
APPENDIX H: FULL BALANCING COSTS	52
TRADING MARKET	52
CAPACITY MARKET	
APPENDIX I: MSP ALGORITHMS	55

Executive Summary

This Single Electricity Market Operator's (SEMO) report covers the month of operation of February 2017 and is published in accordance with the Single Electricity Market (SEM) Committee decision and Clause 2.144 of the Trading and Settlement Code.

During the month of February 2017, there was one republication of the Credit Report on the 10th February as per the Trading and Settlement code timelines.

173 general queries were received in February 2017. During the same period 179 general queries were resolved.

There were 15 defaults by Participants during February 2017. The largest of these was an Energy Week 3 2017 Initial invoice for €57,982.89 which was remedied the same day.

Formal queries continue to be answered well within the timelines stipulated in the Trading and Settlement Code.

Monthly Statistics

Trading and Settlement Code Breaches

Trading and Settlement Code Breaches			
	Major	Minor	
Data Providers	-	-	
Market Participants	Pricing & Scheduling	-	-
	Settlement	-	-
	Funds Transfer	15	-
	Credit Risk Management	20	-
SEMO	Pricing & Scheduling	-	-
	Settlement	-	-
	Funds Transfer	-	-
	Credit Risk Management	-	-
	Other	-	-
Total		35	0

Breaches of the Trading and Settlement Code were noted in the following areas.

Further details of each of the Trading and Settlement code breaches noted above are set out in <u>Appendix A</u>

Key:

- Major Breach late publishing of invoices, default notices issued for non-payment or similar.
- Minor Breach deadlines not met, but no financial implication to Participants. This includes late posting of pricing and settlement runs.

Joining and Terminating Parties and Units

One party joined the Market in February 2017.

• PY_000162 Lir Energy

There were no terminating parties in February 2017.

The following unit went effective in the Market in February 2017.

• PT_500032 Viridian Energy Supply Limited - GU_501530 Gortfinbar Windfarm

No units de-registered from the Market in February 2017.

Suspension of Participants

One Suspension Order was issued by the Market Operator in February 2017.

• PT_500082 Open Electric Limited – SU_500081

Financial Statistics

Total Charges for Each Currency

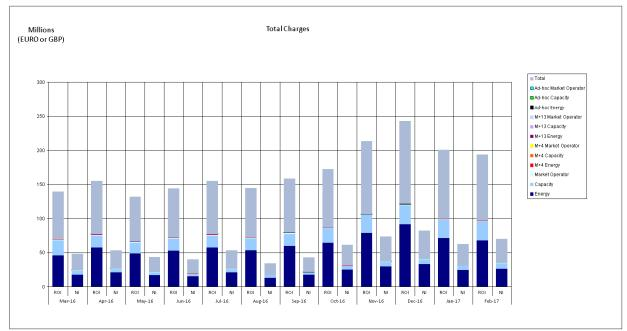


Figure 1 - Total Charges for Each Currency

Market	Feb 2017		
	ROI	NI	
Energy	€68,417,750	£26,623,160	
Capacity	€27,553,403	£8,331,870	
Market Operator	€786,235	£208,457	
M+4 Energy	€143,737	£84,873	
M+4 Capacity	€161,778	£12,863	
M+4 Market Operator	€823	£480	
M+13 Energy	€56,371	£65,781	
M+13 Capacity	€22,936	£10,546	
M+13 Market Operator	€672	£290	
Ad-hoc Energy	€0	£0	
Ad-hoc Capacity	€0	£0	
Ad-hoc Market Operator	€0	£0	
Total	€97,143,705	£35,338,320	

Table 2 - Total Charges for Each Currency

Notes relating to Table 2 and 3:

- Month of inclusion based on Invoice Date.
- Amounts are after application of Settlement Reallocations.
- Previous month's data is available in <u>Appendix G</u>.

Total Payments for Each Currency

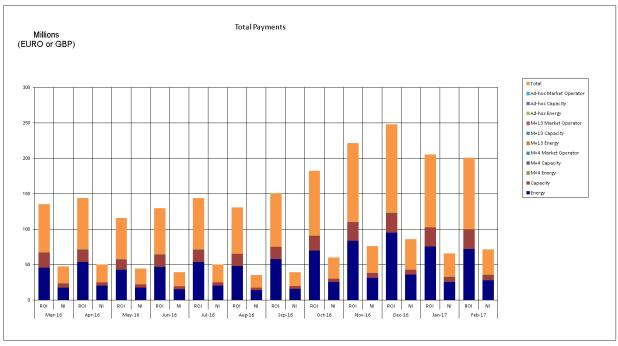


Figure 2 - Total Payments for Each Currency

Market	Feb 2017		
	ROI	NI	
Energy	€72,035,480	£27,677,996	
Capacity	€27,979,553	£8,012,556	
M+4 Energy	€155,130	£84,963	
M+4 Capacity	€146,308	£26,405	
M+4 Market Operator	€823	£480	
M+13 Energy	€52,898	£26,711	
M+13 Capacity	€23,287	£10,374	
M+13 Market Operator	€672	£304	
Ad-hoc Energy	€0	£0	
Ad-hoc Capacity	€0	£0	
Ad-hoc Market Operator	€0	£0	
Total	€100,394,152	£35,839,790	

Table 3 - Total Payments for Each Currency

Total Balancing Costs

Balancing Costs arise in the Energy and Capacity markets when the summed payments to the SEM from Participants in respect of their Supplier Units do not meet the summed payments to Participants from the SEM in respect of their Generator Units.

Although, it is intended the Energy Payments and Energy Charges should be balanced through the mechanism of the Error Supplier Unit in each jurisdiction, because Energy Payments are made against Market Schedule Quantities while the Error Supplier Unit volumes are calculated against Metered Generation, the different application of Loss Factors means that there is frequently an imbalance between the Energy Payments and Energy Charges. With regard to the Energy Settlement, the Balancing Costs have been calculated as follows for the entire month:



Table 4 - Balancing Costs for Energy Settlement

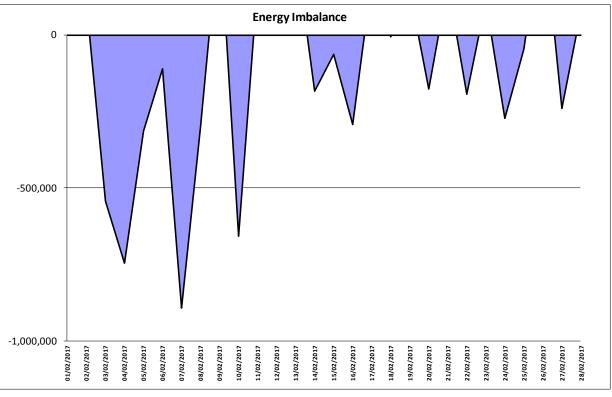


Figure 3 – Energy Imbalances

The full Balancing Cost of the SEM is determined by the summation of the daily payment amounts for Energy Imbalance, Constraint Payments, Uninstructed Imbalance Payments, and Imperfections Charges combined with the weekly Make Whole Payments and Testing Charges. Historical values for testing charges have been provided in Appendix E .

The figures for the full Balancing Cost of the SEM since the last Market Operator report are shown below, as well as the VAT Balancing Costs.

In tables 5 and 6 below:

- Positive values indicate Payments were greater than Charges.
- Negative values indicate Charges were greater than Payments.

Date Of Invoice	Week No	SEM Balancing Costs	VAT Balancing Costs
03/02/2017	4	€1,885,524.05	-€0
10/02/2017	5	€2,343,110.28	-€0
17/02/2017	6	€2,386,227.52	-€0
24/02/2017	7	€1,550,781.62	-€0

Table 5 - Balancing Costs for Trading Payments and Charges

SEM Balancing Costs are provided based on daily exchange rates, VAT Balancing Costs are based on the Invoicing day exchange rate. VAT Balancing costs exclude Currency Cost related VAT.

It is intended that the algorithms set out in the Trading and Settlement Code will lead to a balanced Capacity Market. However, rounding precisions within the systems may result in an imbalance being introduced into the equations. This imbalance may lead to funding requirements to ensure that all payments out are made as per the terms of the Trading and Settlement Code.

With regard to the Capacity Settlement, the Balancing Costs have been as follows:

February 2017		
Capacity Charges	-€51,165,174.33	
Capacity Payments	€51,164,890.30	
Balancing Costs	-€284.026	
VAT	€0	

Table 6 - Balancing Costs for Capacity Settleme	ent
---	-----

Historical figures, the current financial year full Balancing Costs for both Trading and Capacity are provided in <u>Appendix H</u>. VAT Balancing costs exclude Currency Cost related VAT.

Total Currency Costs

Currency Costs in the SEM are calculated with respect to the difference in Exchange Rates due to two components:

1) Invoice Currency Costs: - in respect of the difference between the Trading Day Exchange Rate (and Annual Capacity Exchange Rate in respect of Capacity Settlement) and the Exchange Rate on the Date of Invoice (being the date of issue of the Invoice) for Trading Payments and Charges.

2) Payment Period Currency Costs: - in respect of the difference between the Exchange Rates between the Date of Invoice and the Date of Payment.

Although the Trading and Settlement Code uses the term Currency Cost, the currency differences may end up as a benefit or a cost to the Participant depending on how the Exchange Rate fluctuates between the Billing Period, Invoice Date and Payment Date. In the table below, where this value is positive this means there was an overall benefit to Participants, negative values mean there was an overall cost to Participants resulting from trading in two currencies. Figures are shown in Sterling (£).

Last Date Of Billing Period	Date Of Invoice	Week No	Currency Costs For Energy Settlement (Invoice and Payment)	Currency Cost Adjustment for Inter- jurisdictional SRAs	Total Currency Cost
28/01/2017	03/02/2017	4	£1,050.82	£-	£1,050.82
04/02/2017	10/02/2017	5	£91,082.01	£-	£91,082.01
11/02/2017	17/02/2017	6	£27,047.55	£-	£27,047.55
18/02/2017	24/02/2017	7	£6,692.11	£-	£6,692.11

Table 7 - Total Currency Costs for Trading Payments and Charges

The Total Currency Cost figures detailed above show the Currency Cost for each Billing Period including Invoice Currency Costs, Payment Period Currency Costs, and Inter-jurisdictional SRA Currency Costs.

Over the period of this report Currency Costs for each week represented a benefit to Participants of up to £91,082.01 and no cost to Participants. Whether Currency Costs are a cost or benefit to Participants is directly related to whether the currency is rising or falling between the billing period, invoice date and payment dates.

Settlement Reallocation Agreements between the two currency zones continue to present volatility in the Currency Costs that appear in the Energy market each week. The value of these adjustments is detailed separately above in each Billing Period.

The Currency Costs, for the current financial year, with respect to Initial Capacity Settlement are set out below. Figures are shown in Sterling (£).

Date Of Invoice	Capacity Month	Currency Costs For Capacity Settlement
09/02/2017	January 2017	£48,649.35

Table 8 - Total Currency Costs for Capacity Payments and Charges

Cumulative Imperfections Costs Vs Budget

The value of Cumulative Imperfections Costs Vs Budget is calculated as the sum of Total Constraint Payments, Total Uninstructed Imbalance Payments, Total Testing Charges and Total Make Whole Payments, as compared against the Total Imperfections Charges, being the weekly budget for these Imperfections Costs.

These values have been collected across the months since the start of the new financial year, 1st October 2016. The values expressed in Euros are as follows.

This table makes use of the values taken from the Initial Settlement Run of Trading payments and charges.

Total Constraint	Total Uninstructed	Total Make Whole	Total Imperfections
Payments	Imbalance	Payments	
€74,467,049.87	-€2,180,959.80	€975,759.68	-€30,029,783.13

Table 9 – Cumulative Imperfections Costs Vs Budget

Note: The Total Constraints Payment figure above has been updated to contain Interconnector Unit Gate variables.

This is demonstrated in the figure below.

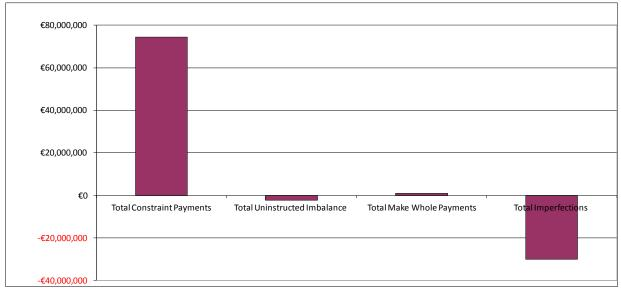


Figure 4 - Cumulative Imperfections Costs Vs Budget

The daily and weekly data that comprised these values is shown in <u>Appendix E</u>.

Financial Changes between Initial Settlement and Subsequent Reruns

The following graphs provide a breakdown of resettlement amounts for the M+4 resettlement period of October 2016 and M+13 resettlement period of January 2016 for Energy and Capacity.

3.1.1 Energy Market

Note: - For Figure 6, 8, 9, net values are shown.

- Positive amounts indicate net additional payments by Participants (Charges).
- Negative amounts indicate net additional payment to be made <u>to</u> Participants (Payments).

The reverse is true for Figure 7 & 10

M+4 Resettlement

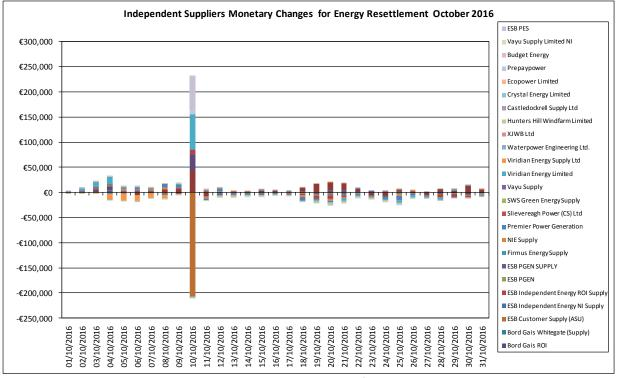


Figure 5 – Independent Suppliers Monetary Changes for Energy Resettlement – October 2016

The above variances relates purely to rounding for Participants between Initial and M+4 Resettlement.

Market Operator Monthly Report

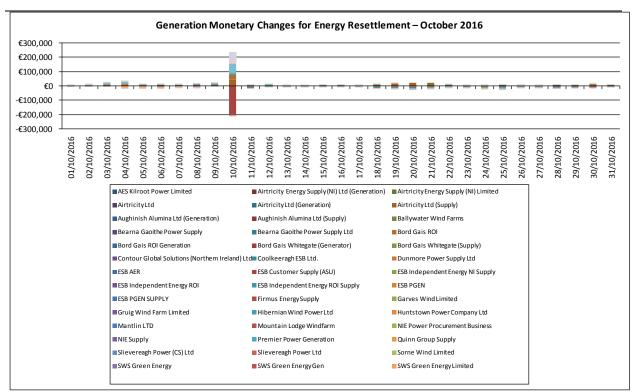


Figure 6 – Generation Monetary Changes for Energy Resettlement – October 2016

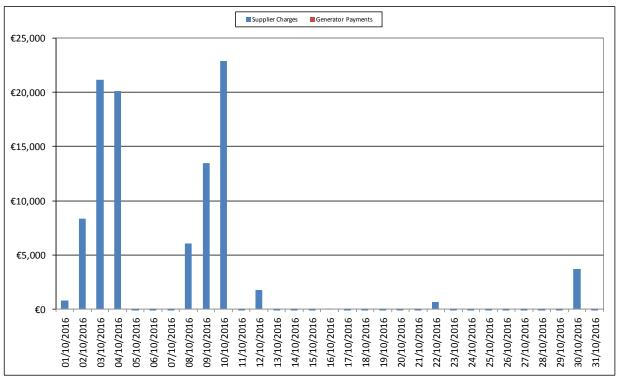


Figure 7 – Total Monetary Changes for Energy Resettlement – October 2016

M+13 Resettlement

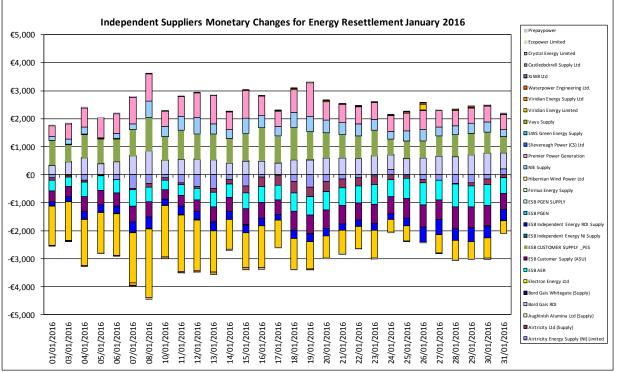


Figure 8 - Independent Suppliers Monetary Changes for Energy Resettlement – January 2016

The above variances relates purely to rounding for Participants between M+4 and M+13 Resettlement.

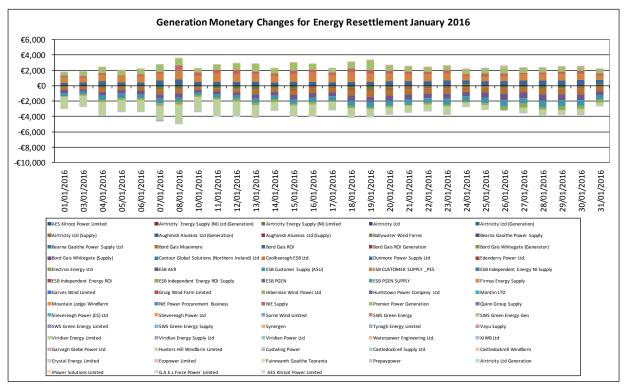


Figure 9 - Generation Monetary Changes for Energy Resettlement – January 2016

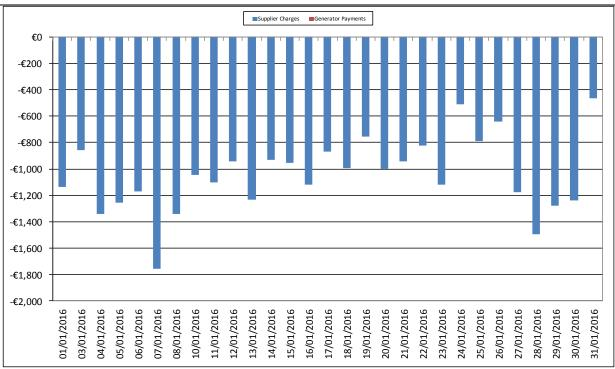


Figure 10 - Total Monetary Changes for Energy Resettlement – January 2016

3.1.2 Capacity Market

Note: - For Figure 12, 13 & 16 net values are shown.

- Positive amounts indicate net additional payments by Participants (Charges).
- Negative amounts indicate net additional payment to be made <u>to</u> Participants (Payments)

The reverse is true for Figure 14 & 22.

The changes in Capacity are graphed below showing the variance in monetary terms as opposed to percentage terms. As the Jurisdictional Error Supply Units can be significantly affected by resettlement, this is more reflective of the monetary redistribution in M+4 and M+13. Please also note that as of June 2011 the Jurisdictional Error Supply Unit (ROI) is now a Retail Supply unit. The Jurisdictional Error Supply Unit (NI) is unchanged.

M+4 Resettlement

Under resettlement, charges originally attributed to the Jurisdictional Error Supplier Units, have now been redistributed among Market Participants.

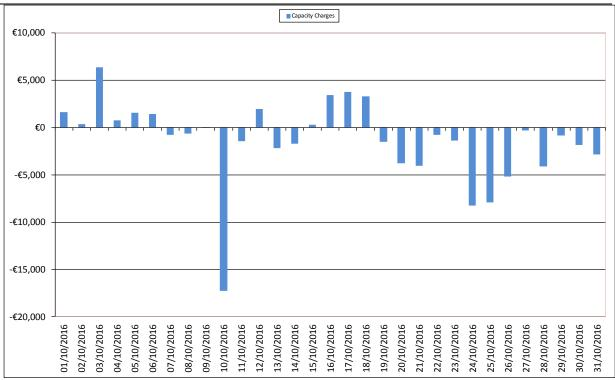


Figure 11 - Independent Suppliers Monetary Changes for Capacity Resettlement – October 2016

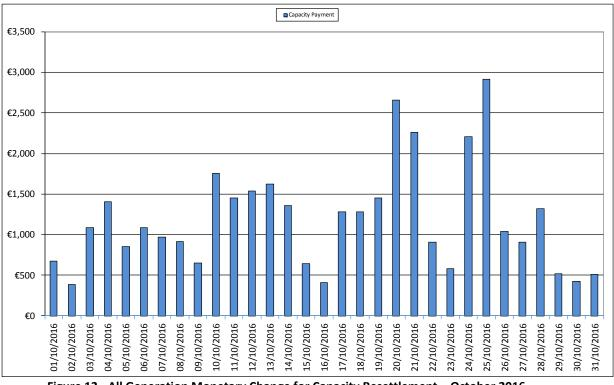
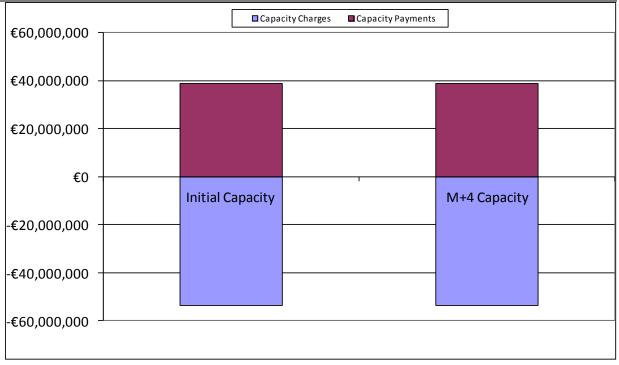



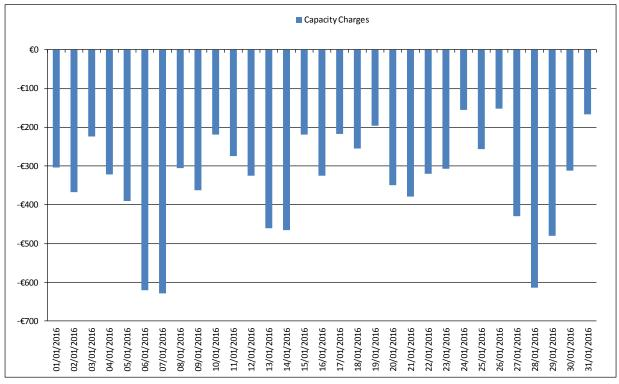
Figure 12 - All Generation Monetary Change for Capacity Resettlement – October 2016

The changes above are driven by updated meter data for Autonomous Price Taker Generators.





The above graph demonstrates that due to all the individual changes to payment and charge amounts on a Supplier or Generator Unit basis, the overall Capacity Market resettlement Charge and Payment amounts have not changed due to resettlement.



M+13 Resettlement

Figure 14 - Independent Suppliers Monetary Changes for Capacity Resettlement – January 2016

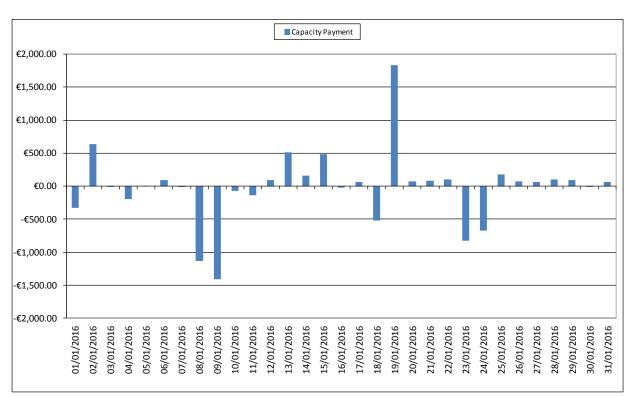


Figure 15 – All Generation Monetary Change for Capacity Resettlement – January 2016

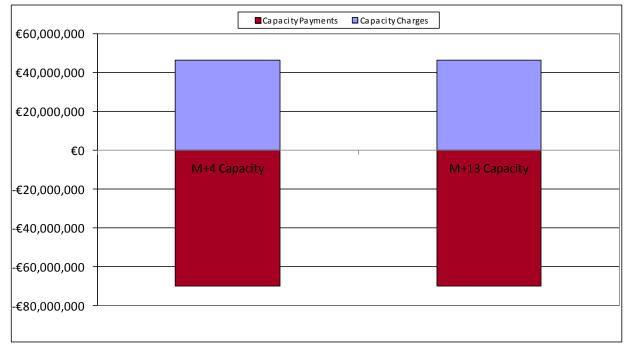


Figure 16 - Comparison of Distribution of Monetary Amounts between M+4 Capacity Resettlement and M+13 Capacity Resettlement – January 2016

Helpdesk Call Statistics

The statistics presented in Table 10 - Helpdesk Call Statistics covers the month of February 2017.

Market Helpdesk Report: 01/02/17 to 28/02/17

	Received	Resolved within the period	Not Resolved	Resolved in the period	Resolution Time (Working Days)	Resolved On Time
Normal	169	141	28	173	2.35	167
Important	4	4	0	5	0.47	5
Urgent	0	0	0	1	1.67	0
Settlement	4	4	0	6	3.77	6
Credit	0	0	0	0	0.00	0
Dispute	0	0	0	0	0.00	0
Data	0	0	0	0	0.00	0
Total/Average	177	149	28	185	1.65	178

Table 10 – Helpdesk Statistics

Definitions:

- Resolved within the Period refers to queries raised and resolved within the calendar month of Febuary 2017.
- Resolved in the Period refers to queries resolved within February 2017, and includes queries raised before this time.
- Resolution Time (Working Days) refers to average time to resolve, in working days, for this category of query. It is calculated based on all queries for the category, not just February 2017.
- Not Resolved refers to queries raised but not resolved within February 2017.
- Urgent are general queries which may have an impact on market operations. SEMO has an internal objective to resolve these within 3 working days; however, this is not a mandated service level under the Trading and Settlement Code.
- Disputes are where a dispute has been raised over the outcome of a data or settlement query.

The average resolution time for General Queries has increased by 1.37 working days from 0.92 in January 2017 to 2.29 working days in February 2017. SEMO has a metric to resolve General Queries within 20 Working Days. These include queries received over the phone and e-mail.

Data and Settlement Queries generally continue to be responded to within the timelines required by the Trading and Settlement Code, i.e. one calendar month. No Formal Query timeline extensions were required during February 2017 with regard to formal Settlement Queries.

Disputes and Queries

5.1.1 Disputes

No Dispute were raised during the month of February 2017.

5.1.2 Data Queries

There were no formal data queries raised during the month of February 2017.

5.1.3 Settlement Queries

There were Four formal Settlement queries raised in February 2017. Three queries were upheld and have since been resolved.

Торіс	Number Of Queries
SO Trades	1
MIUNs	2

Table 11 - Upheld Settlement Queries by Topic

- One query relating to incorrect So Trade Costs. This was deemed to be of Low Materiality and will be corrected within M+4 Resettlement
- Two queries relating to MIUNs were raised. These have been deemed to be of Low Materiality and will be corrected within M+4 Resettlement.

Unresolved Queries

There are no unresolved settlement queries as of the 8th March 2017

A full list of all the Data and Settlement queries raised is contained in Appendix B.

Central Systems

6.1 Proportion of Default Data Used

On review of the Commercial Offer Data used in the MSP runs, 67.70% of data used was submitted by Participants through the normal Bid-Offer process. 32.30% of the data used was based on Standing Commercial Offer Data. 0.0% of the data used was based on adjusted offer data. None of the data used was based on Default Commercial Offer Data (Default differs from Standing in that it is based on the initial Default data submitted during registration process and not on more recent Standing Data submitted by the Participant through the Market Participant Interface). Details by unit are provided in <u>Appendix F</u>.

6.2 Proportion of Estimated Meter Data used in Initial Settlement and Resettlement

This is not calculable presently.

6.3 List of System Errors and Re-runs

Details are provided in Appendix C : List of All Systems Errors and Failures

6.3.1 Re-Pricing / Resettlement Runs /MIUN Delays

There were no Re-Price runs carried out in February 2017.

There were no Ad hoc Re-Settlement run carried out in February 2017.

There was one MIUN Delay for Within Day 1 in February 2017.

6.3.2 System Errors

There were no Market Application defects found in February 2017.

Details are provided in Appendix C : List of All Systems Errors and Failures

6.4 Operational Timings

This section lists the operation timings of MSP software runs and Settlement runs.

There are five run types for MSP software,

- Ex-Ante 1 Indicative, run on Trading Day 1 calendar day,
- Ex-Ante 2 Indicative, run on Trading Day 1 calendar day,
- With In Day 1 Indicative, run on Trading Day,
- Ex-Post Indicative, run on Trading Day + 1 calendar day, and
- Ex-Post Initial, run on Trading Day + 4 calendar days.

The following tables and graphs provide details for the postings of the MSP for February 2017.

Process	On Time	< 1 hr late	> 1 hr late	Not done
Gate Close	30-30	0	0	0
Post EA1	30-30	0	0	0
Post EA2	30-30	0	0	0
Post WD1	30-30	0	0	0
Post EP1	30-30	0	0	0
Post EP2	30-30	0	0	0

1.4.1 MSP Postings February 2017

Table 12 - Operational Timings

Process	On Time	< 1 hr late	> 1 hr late	Not done
Gate Close	100%	0%	0%	0%
Post EA1	100%	0%	0%	0%
Post EA2	100%	0%	0%	0%
Post WD1	100%	0%	0%	0%
Post EP1	100%	0%	0%	0%
Post EP2	100%	0%	0%	0%

Table 13 - Operational Timings (% on time)

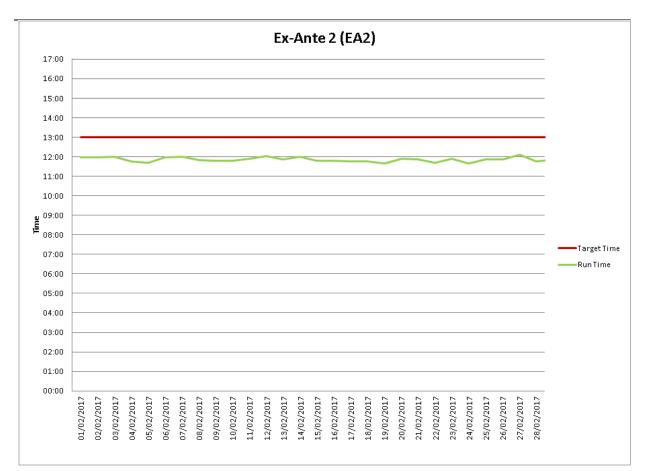
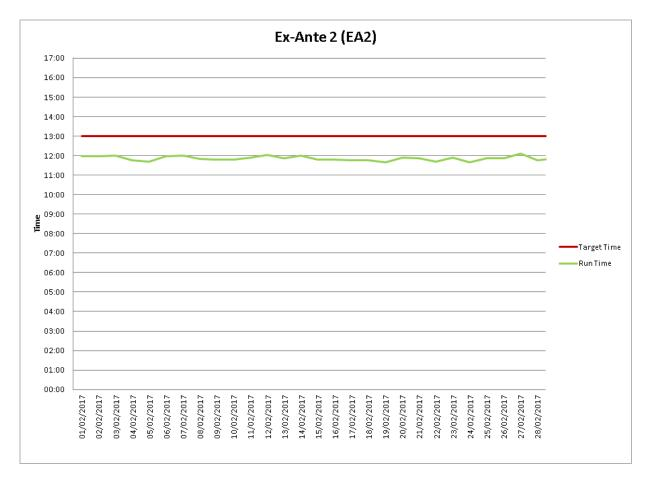


Figure 17 – Ex-Ante 1



Single Electricity Market Operator 2017

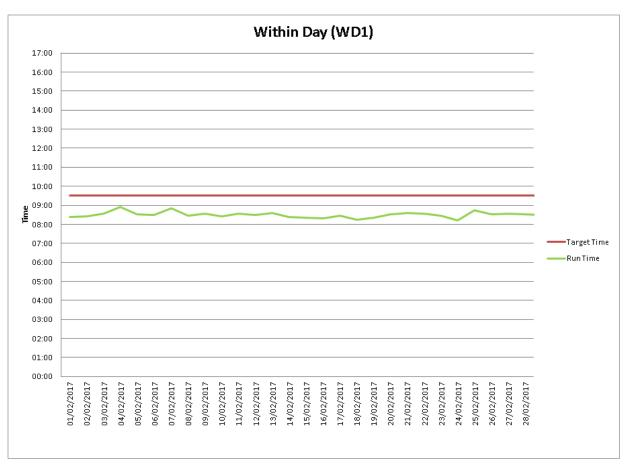


Figure 18 – Ex-Ante 2

Figure 19 – Within Day 1

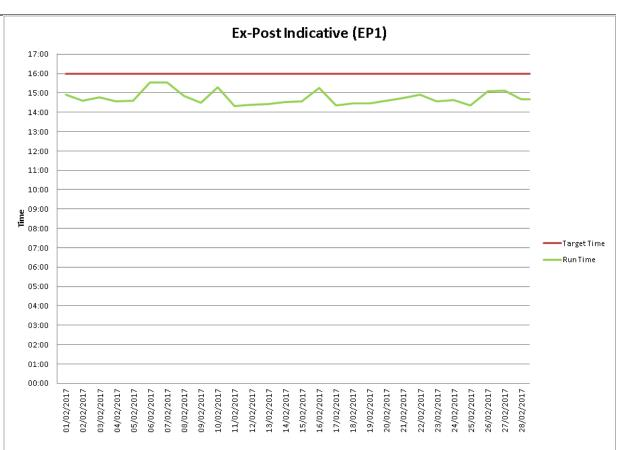


Figure 20 - Ex-Post Indicative

Market Operator Monthly Report

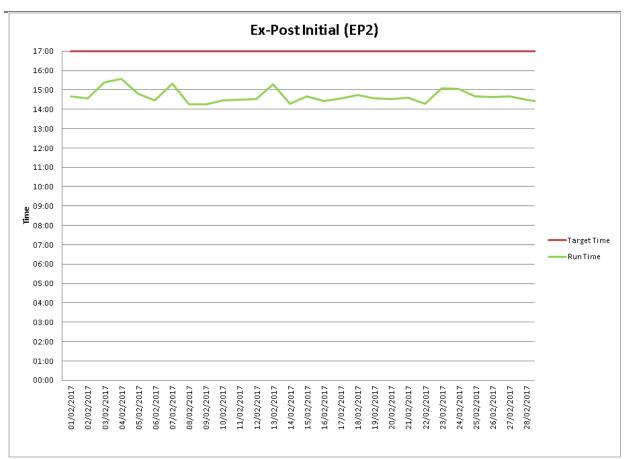


Figure 21 - Ex-Post Initial

Details of the operational timings of the Market System and Price (MSP) runs and Gate Closure are provided in <u>Appendix D</u>.

6.4.2 MSP Algorithms

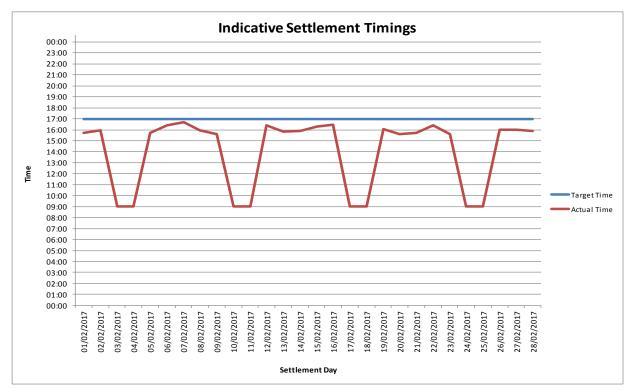
The Market Operator has two different certified solvers used to determine Unit Commitment. These solvers use the Lagrangian Relaxation (LR) and Mixed Integer Programming (MIP) methodologies.

The primary solver used in the SEM is Lagrangian Relaxation (LR). Under certain schedule outcomes where a significant pricing event is observed, the MSP software is re-run using the Mixed Integer Programming (MIP) solver. The outcomes of the two solvers are compared. Where solution determined using the MIP solver provides a better overall solution, this solution may be selected for publishing. An updated policy document on the use of MIP has been published and is available on the SEMO website <u>here</u>.

In February 2017, there were 15 instances of publishing with the MIP solver.

A detail of historical runs and dates where the MIP algorithm has been used for published results is provided in <u>Appendix I</u>.

1.4.1 Settlement Postings February 2017



The publication timings for Settlement runs are provided below.

Figure 22 - Indicative Settlement Postings

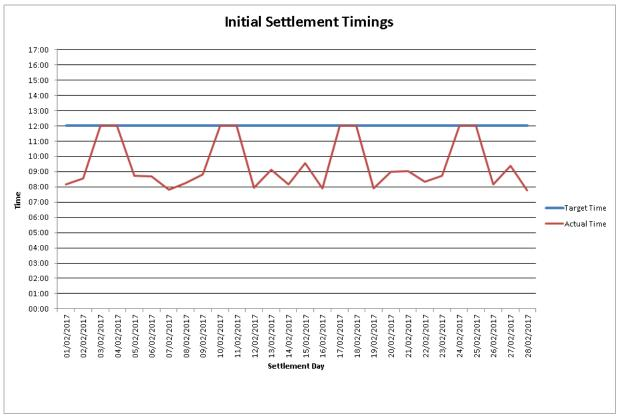


Figure 23 - Initial Settlement Postings

Further details of any delays noted above are provided in Appendix A

6.5.1 – No deployments in February 2017

Occasional Components

7.1 Disaster Recovery/Business Continuity Tests

There were no scheduled Business Continuity tests performed during February 2017.

7.3 Communications or Systems Failures

There were no Communications Failures in February 2017

7.4 Denial of Service Attacks

There was no Denial of Service Attacks during February 2017.

7.5 Submission of Parameters to RAs for Approval

There has been no requirement for submission of parameters in February 2017.

Appendix A: Detail of Trading and Settlement Code Breaches

Data Provider

There were no issues to report in February 2017.

Market Participant

Ops Date Identified	Run Type	Quality or Timing	Party	Issue Type	Description	Cause	Resolution	T and SC Breach
01/02/2017	Money In	Timing	Participant	Payment Default	Open Electric Ireland (PT_500082) defaulted on a Capacity September 2016 M+4 and on a Capacity December 2015 M+13 Invoice.	Participant Error	A default letter was issued to the Participant.	Major
01/02/2017	Money In	Timing	Participant	Payment Default	Open Electric Ireland (PT_500082) defaulted on an Energy Week 39 2016 M+4 and on an Energy Week 52 2015 M+13 Invoice.	Participant Error	A default letter was issued to the Participant.	Major
01/02/2017	Money In	Timing	Participant	Payment Default	Electricity Exchange Limited (PT_400116) defaulted on a Capacity September 2016 M+4 and on a Capacity December 2015 M+13 Invoice.	Participant Error	A default letter was issued to the Participant.	Major
01/02/2017	Money In	Timing	Participant	Payment Default	Axpo Trading AG (PT_400164) defaulted on an Energy Week 3 2016 Initial Invoice.	Participant Error	A default letter was issued to the Participant.	Major
01/02/2017	CRM	Timing	Participant	Credit	Open Electric (CP_500082) defaulted on a CCIN issued on 01/02/2017.	CCIN was not resolved within the T&SC timeframes.	CCIN is open and not resolved.	Major
02/02/2017	CRM	Timing	Participant	Credit	Open Electric (CP_500082) defaulted on a CCIN issued on 02/02/2017.	CCIN was not resolved within the T&SC timeframes.	CCIN is open and not resolved.	Major
03/02/2017	Money In	Timing	Participant	Payment Default	Open Electric Ireland (PT_500082) defaulted on a VMOC Week 39 2016 M+4 and on a VMOC Week 52 2015 M+13 Invoice.	Participant Error	A default letter was issued to the Participant.	Major
03/02/2017	CRM	Timing	Participant	Credit	Open Electric (CP_500082) defaulted on a CCIN issued on 03/02/2017.	CCIN was not resolved within the T&SC timeframes.	CCIN is open and not resolved.	Major
06/02/2017	CRM	Timing	Participant	Credit	Open Electric (CP_500082) defaulted on a CCIN issued on 06/02/2017.	CCIN was not resolved within the T&SC timeframes.	CCIN is open and not resolved.	Major
07/02/2017	CRM	Timing	Participant	Credit	Open Electric (CP_500082) defaulted on a CCIN issued on 07/02/2017.	CCIN was not resolved within the T&SC timeframes.	CCIN is open and not resolved.	Major
08/02/2017	Money In	Timing	Participant	Payment Default	Open Electric Ireland (PT_500082) defaulted on an Energy Week 40 2016 M+4 and an Week 1 2016 M+13 Invoice.	Participant Error	A default letter was issued to the Participant.	Major
08/02/2017	CRM	Timing	Participant	Credit	Open Electric (CP_500082) defaulted on a CCIN issued on 08/02/2017.	CCIN was not resolved within the T&SC timeframes.	CCIN is open and not resolved.	Major
09/02/2017	CRM	Timing	Participant	Credit	Open Electric (CP_500082) defaulted on a CCIN issued on 09/02/2017.	CCIN was not resolved within the T&SC timeframes.	CCIN is open and not resolved.	Major
10/02/2017	Money In	Timing	Participant	Payment Default	Open Electric Ireland (PT_500082) defaulted on a FMOC January 2016 Initial Invoice.	Participant Error	A default letter was issued to the Participant.	Major
10/02/2017	Money In	Timing	Participant	Payment Default	Open Electric Ireland (PT_500082) defaulted on a VMOC Week 40 2016 M+4 Invoice.	Participant Error	A default letter was issued to the Participant.	Major
10/02/2017	Money In	Timing	Participant	Payment Default	Quinn Windfarm Limited (PT_400049) defaulted on a FMOC January 2016 Initial Invoice.	Participant Error	A default letter was issued to the Participant.	Major
10/02/2017	CRM	Timing	Participant	Credit	Open Electric (CP_500082) defaulted on a CCIN issued on 10/02/2017.	CCIN was not resolved within the T&SC timeframes.	CCIN is open and not resolved.	Major
13/02/2017	CRM	Timing	Participant	Credit	Open Electric (CP_500082) defaulted on a CCIN issued on 13/02/2017.	CCIN was not resolved within the T&SC timeframes.	CCIN is open and not resolved.	Major
14/02/2017	Money In	Timing	Participant	Payment Default	Open Electric Ireland (PT_500082) defaulted on a Capacity January 2016 Initial Invoice.	Participant Error	A default letter was issued to the Participant.	Major
14/02/2017	CRM	Timing	Participant	Credit	Open Electric (CP_500082) defaulted on a CCIN issued on 14/02/2017.	CCIN was not resolved within the T&SC timeframes.	CCIN is open and not resolved.	Major
15/02/2017	Money In	Timing	Participant	Payment Default	Powerhouse Generation Limited (PT_500108) defaulted on an Energy Week 5 2017 Initial Invoice.	Participant Error	A default letter was issued to the Participant.	Major
15/02/2017	Money In	Timing	Participant	Payment Default	Open Electric Ireland (PT_500082) defaulted on a Week 41 2016 M+4 and on a Week 2 2016 M+13 Energy Invoice.	Participant Error	A default letter was issued to the Participant.	Major
15/02/2017	CRM	Timing	Participant	Credit	Open Electric (CP_500082) defaulted on a CCIN issued on 15/02/2017.	CCIN was not resolved within the T&SC timeframes.	CCIN is open and not resolved.	Major
16/02/2017	CRM	Timing	Participant	Credit	Open Electric (CP_500082) defaulted on a CCIN issued on 16/02/2017.	CCIN was not resolved within the T&SC timeframes.	CCIN is open and not resolved.	Major
17/02/2017	Money In	Timing	Participant	Payment Default	Open Electric Ireland (PT_500082) defaulted on a VMOC Week 41 2016 M+4 and on a Week 2 2016 M+13 Invoice.	Participant Error	A default letter was issued to the Participant.	Major
17/02/2017	CRM	Timing	Participant		Open Electric (CP_500082) defaulted on a CCIN issued on 17/02/2017.	CCIN was not resolved within the T&SC timeframes.	CCIN is open and not resolved.	Major
20/02/2017	CRM	Timing	Participant	Credit	Open Electric (CP_500082) defaulted on a CCIN issued on 20/02/2017.	CCIN was not resolved within the T&SC timeframes.	CCIN is open and not resolved.	Major
21/02/2017	CRM	Timing	Participant		Open Electric (CP_500082) defaulted on a CCIN issued on 21/02/2017.	CCIN was not resolved within the T&SC timeframes.	CCIN is open and not resolved.	Major
22/02/2017	Money In	Timing	Participant	Payment Default	Open Electric Ireland (PT_500082) defaulted on an Energy Week 42 2016 M+4 and on a Week 3 2016 M+13 Invoice.	Participant Error	A default letter was issued to the Participant.	Major
22/02/2017	CRM	Timing	Participant	Credit	Open Electric (CP_500082) defaulted on a CCIN issued on 22/02/2017.	CCIN was not resolved within the T&SC timeframes.	CCIN is open and not resolved.	Major
23/02/2017	CRM	Timing	Participant	Credit	Open Electric (CP_500082) defaulted on a CCIN issued on 23/02/2017.	CCIN was not resolved within the T&SC timeframes.	CCIN is open and not resolved.	Major
24/02/2017	Money In	Timing	Participant	Payment Default	Open Electric Ireland (PT_500082) defaulted on a VMOC Week 42 2016 M+4 and on a Week 3 2016 M+13 Invoice.	Participant Error	A default letter was issued to the Participant.	Major
24/02/2017	CRM	Timing	Participant	Credit	Open Electric (CP_500082) defaulted on a CCIN issued on 24/02/2017.	CCIN was not resolved within the T&SC timeframes.	CCIN is open and not resolved.	Major
27/02/2017	CRM	Timing	Participant	Credit	Open Electric (CP_500082) defaulted on a CCIN issued on 27/02/2017.	CCIN was not resolved within the T&SC timeframes.	CCIN is open and not resolved.	Major
28/02/2017	CRM	Timing	Participant	Credit	Open Electric (CP_500082) defaulted on a CCIN issued on 28/02/2017.	CCIN was not resolved within the T&SC timeframes.	CCIN is open and not resolved.	Major

Table 14 – Trading and Settlement Code Breaches – Market Participants

SEMO - Pricing and Scheduling

There were no issues to report in February 2017.

SEMO – Settlements

There were no issues to report in February 2017.

SEMO - Funds Transfer

There were no issues to report in February 2017.

SEMO - Credit Management

There were no issues to report in February 2017.

SEMO – Other

There were no issues to report in February 2017.

Appendix B: List of Queries by Type

Summary Title	Description	ID	Logged On	Date sent to MP	Туре
SO-SO Trades	Due to a delay in receiving correct costs Expost SO Trade costs require updating for trading date 24/12/16, 25/12/16 and 26/12/16 for MOYLE & EWIC	TS0_80NI	2017-02-03	2017-02-09	Settlement
MIUNS	Querying the MGEU_IA_ROIEWIC_I_ROIEWIC values in PIR for settlement date 30/01/2017 for trading period 06:00–06:30. A value in the Error report in AMP is different to the Initial PIR for this settlement date.	IA_ROIEWIC	2017-02-06	2017-02-14	Settlement
MIUNS	PIR differences on IA_NIMOYLE	IA_NIMOYLE	2017-02-07	2017-02-14	Settlement
Actual Availabilities	GU_400500 EA declarations refers from 02:00 to 05:26 GU_400500 EA declarations refers from 02:00 to 05:26. Unit delcared to 385mw in EDIL for these half hour periods however unit was paid for 408mw.	PT_400037	2017-02-23	2017-02-28	Settlement

Table 17 - Formal Queries

9. Appendix C: List of All System Errors and Failures

The definitions of the statuses used for the List of All System Errors and Failures are:

- In Progress: Fix being identified and implemented.
- Resolved: Fix has been implemented, but reruns have not been performed.
- Closed: Required reruns have been performed and error-failure has been completely rectified.

Note: Items in the List of All System Errors and Failures that have status 'Closed' in this month's report will not appear in subsequent Monthly Market Operator Reports as they are no longer open issues.

There were no Market Application defects found in February 2017.

Issue No.	Description	Effect	Fixed from	Re-Pricing	Resettlement	Status
-	-	-	-	-	-	-

 Table 18 - List of System Errors and Failures

Appendix D: Details of Operational Timings

Market Schedule and Price Runs

	EA1 Postings		EA2 Postings		WD1 Postings		EP1 Postings		EP2 Postings	
Operational Day	Target	Actual								
01/02/2017	11:00	10:00	13:00	11:58	09:30	08:24	16:00	14:54	17:00	14:39
02/02/2017	11:00	10:00	13:00	11:58	09:30	08:25	16:00	14:36	17:00	14:34
03/02/2017	11:00	10:03	13:00	12:00	09:30	08:34	16:00	14:46	17:00	15:24
04/02/2017	11:00	09:58	13:00	11:45	09:30	08:54	16:00	14:34	17:00	15:35
05/02/2017	11:00	09:48	13:00	11:42	09:30	08:31	16:00	14:36	17:00	14:49
06/02/2017	11:00	10:09	13:00	11:58	09:30	08:29	16:00	15:33	17:00	14:27
07/02/2017	11:00	10:04	13:00	12:01	09:30	08:50	16:00	15:33	17:00	15:20
08/02/2017	11:00	09:50	13:00	11:49	09:30	08:27	16:00	14:51	17:00	14:15
09/02/2017	11:00	09:58	13:00	11:47	09:30	08:34	16:00	14:29	17:00	14:16
10/02/2017	11:00	09:51	13:00	11:48	09:30	08:25	16:00	15:17	17:00	14:27
11/02/2017	11:00	09:56	13:00	11:53	09:30	08:34	16:00	14:19	17:00	14:30
12/02/2017	11:00	10:11	13:00	12:02	09:30	08:29	16:00	14:24	17:00	14:31
13/02/2017	11:00	09:53	13:00	11:52	09:30	08:35	16:00	14:26	17:00	15:18
14/02/2017	11:00	10:43	13:00	12:01	09:30	08:23	16:00	14:31	17:00	14:17
15/02/2017	11:00	09:52	13:00	11:47	09:30	08:21	16:00	14:33	17:00	14:41
16/02/2017	11:00	09:44	13:00	11:48	09:30	08:18	16:00	15:16	17:00	14:25
17/02/2017	11:00	09:45	13:00	11:45	09:30	08:27	16:00	14:21	17:00	14:34
18/02/2017	11:00	09:46	13:00	11:45	09:30	08:14	16:00	14:28	17:00	14:44
19/02/2017	11:00	09:51	13:00	11:40	09:30	08:20	16:00	14:28	17:00	14:33
20/02/2017	11:00	09:47	13:00	11:54	09:30	08:31	16:00	14:36	17:00	14:31
21/02/2017	11:00	09:55	13:00	11:51	09:30	08:36	16:00	14:45	17:00	14:35
22/02/2017	11:00	09:51	13:00	11:42	09:30	08:34	16:00	14:55	17:00	14:17
23/02/2017	11:00	10:01	13:00	11:54	09:30	08:28	16:00	14:33	17:00	15:04
24/02/2017	11:00	09:51	13:00	11:40	09:30	08:13	16:00	14:37	17:00	15:02
25/02/2017	11:00	09:54	13:00	11:52	09:30	08:45	16:00	14:22	17:00	14:40
26/02/2017	11:00	09:45	13:00	11:51	09:30	08:32	16:00	15:05	17:00	14:38
27/02/2017	11:00	10:02	13:00	12:06	09:30	08:33	16:00	15:08	17:00	14:39
28/02/2017	11:00	09:53	13:00	11:45	09:30	08:32	16:00	14:41	17:00	14:30

Table 19 – MSP Runs

Settlement Runs

Indicative				Initial			
Trading	Actual	Target	Actual	Trading	Actual	Target	Actual
Day	Date	Time	Time	Day	Date	Time	Time
01/02/2017	02/02/2017	17:00	15:44	01/02/2017	08/02/2017	12:00	08:09
02/02/2017	03/02/2017	17:00	15:58	02/02/2017	09/02/2017	12:00	08:34
03/02/2017	06/02/2017	17:00	11:31	03/02/2017	10/02/2017	12:00	13:14
04/02/2017	06/02/2017	17:00	12:27	04/02/2017	10/02/2017	12:00	14:14
05/02/2017	06/02/2017	17:00	15:44	05/02/2017	10/02/2017	12:00	08:45
06/02/2017	07/02/2017	17:00	16:23	06/02/2017	13/02/2017	12:00	08:41
07/02/2017	08/02/2017	17:00	16:41	07/02/2017	14/02/2017	12:00	07:50
08/02/2017	09/02/2017	17:00	15:57	08/02/2017	15/02/2017	12:00	08:15
09/02/2017	10/02/2017	17:00	15:36	09/02/2017	16/02/2017	12:00	08:49
10/02/2017	13/02/2017	17:00	14:37	10/02/2017	17/02/2017	12:00	12:00
11/02/2017	13/02/2017	17:00	15:34	11/02/2017	17/02/2017	12:00	12:59
12/02/2017	13/02/2017	17:00	16:24	12/02/2017	17/02/2017	12:00	07:56
13/02/2017	14/02/2017	17:00	15:50	13/02/2017	20/02/2017	12:00	09:08
14/02/2017	15/02/2017	17:00	15:54	14/02/2017	21/02/2017	12:00	08:09
15/02/2017	16/02/2017	17:00	16:16	15/02/2017	22/02/2017	12:00	09:34
16/02/2017	17/02/2017	17:00	16:29	16/02/2017	23/02/2017	12:00	07:53
17/02/2017	20/02/2017	17:00	11:20	17/02/2017	24/02/2017	12:00	11:26
18/02/2017	20/02/2017	17:00	12:16	18/02/2017	24/02/2017	12:00	12:24
19/02/2017	20/02/2017	17:00	16:03	19/02/2017	24/02/2017	12:00	07:54
20/02/2017	21/02/2017	17:00	15:37	20/02/2017	27/02/2017	12:00	09:00
21/02/2017	22/02/2017	17:00	15:42	21/02/2017	28/02/2017	12:00	09:03
22/02/2017	23/02/2017	17:00	16:23	22/02/2017	01/03/2017	12:00	08:19
23/02/2017	24/02/2017	17:00	15:36	23/02/2017	02/03/2017	12:00	08:43
24/02/2017	27/02/2017	17:00	11:49	24/02/2017	03/03/2017	12:00	11:13
25/02/2017	27/02/2017	17:00	11:56	25/02/2017	03/03/2017	12:00	12:11
26/02/2017	27/02/2017	17:00	16:00	26/02/2017	03/03/2017	12:00	08:10
27/02/2017	28/02/2017	17:00	15:59	27/02/2017	06/03/2017	12:00	09:22
28/02/2017	01/03/2017	17:00	15:54	28/02/2017	07/03/2017	12:00	07:46

Table 20 – Settlement Runs

Appendix E: Imperfections Charge

This appendix provides daily data for the Constraint Payments, Uninstructed Imbalance Payments and Imperfections Charges, and as well as the weekly values of Make Whole Payments and Testing Charges.

The following table is updated to take account of the values calculated in the Initial Settlement runs only.

Historical information will be shown in Appendix E until completion of the current financial year. Information prior to that can be found in previous Monthly Market Operator Reports.

Date	Constraint Payments	Uninstructed Imbalance Payments	Imperfections Charges	
01/10/2016	€588,508.40	-€8,918.87	-€171,588.78	
02/10/2016	€695,496.65	-€14,324.68	-€158,400.40	
03/10/2016	€851,843.59	€2,513.28	-€172,492.23	
04/10/2016	€1,458,136.05	-€34,126.64	-€183,940.10	
05/10/2016	€1,034,632.58	€28,642.11	-€182,957.87	
06/10/2016	€501,418.38	-€23,710.92	-€183,057.63	
07/10/2016	€768,598.93	-€12,609.20	-€187,080.24	
08/10/2016	€764,269.17	€15,163.35	-€176,626.63	
09/10/2016	€694,695.21	€184.58	-€170,378.25	
10/10/2016	€528,141.01	€25,875.53	-€191,875.15	
11/10/2016	€284,246.21	-€13,606.74	-€187,454.92	
12/10/2016	€447,514.99	-€30,842.25	-€192,961.10	
13/10/2016	€151,134.33	-€13,355.34	-€195,221.64	
14/10/2016	€430,183.76	-€22,566.32	-€191,485.94	
15/10/2016	€300,656.23	-€29,668.35	-€175,296.27	
16/10/2016	€468,094.80	-€16,032.98	-€158,815.86	
17/10/2016	€438,579.40	-€37,843.71	-€183,515.17	
18/10/2016	€342,696.70	€3,554.83	-€190,005.81	
19/10/2016	€146,197.27	-€20,059.24	-€202,058.88	
20/10/2016	€258,466.43	-€48,963.68	-€204,159.57	
21/10/2016	€249,643.69	-€14,592.68	-€201,002.64	
22/10/2016	€530,986.82	-€15,298.38	-€177,531.31	
23/10/2016	€561,694.17	-€26,065.05	-€164,730.74	
24/10/2016	€401,362.80	€4,719.88	-€196,833.81	
25/10/2016	€391,214.46	-€62,462.63	-€206,345.53	
26/10/2016	€287,150.00	-€33,111.56	-€199,012.87	
27/10/2016	€218,712.06	-€10,630.05	-€193,358.45	
28/10/2016	€292,296.47	-€28,006.72	-€199,180.70	
29/10/2016	€307,630.66	-€17,377.78	-€178,068.51	
30/10/2016	€227,610.21	-€16,193.66	-€177,139.60	
31/10/2016	€252,091.74	-€21,699.82	-€178,099.86	
01/11/2016	€293,474.45	-€67,609.76	-€192,085.13	
02/11/2016	€254,535.38	-€13,376.75	-€206,892.91	
03/11/2016	€376,079.69	-€28,308.61	-€204,403.02	
04/11/2016	€701,523.69	-€41,594.81	-€198,063.82	
05/11/2016	€387,249.31	-€5,984.13	-€175,157.62	
06/11/2016	€514,425.63	-€11,534.84	-€169,837.55	
07/11/2016	€1,127,011.52	€6,794.54	-€209,253.46	
08/11/2016	€1,021,388.24	-€39,628.91	-€212,137.87	
09/11/2016	€921,181.60	-€27,519.93	-€209,544.14	

10/11/2016	€310,229.18	-€55,721.01	-€206,766.44
11/11/2016	€506,203.82	-€43,946.39	-€204,980.25
12/11/2016	€414,326.65	-€19,769.46	-€187,189.37
13/11/2016	€257,734.16	-€18,328.87	-€179,141.49
14/11/2016	€368,139.79	-€5,955.88	-€198,410.11
15/11/2016	€528,083.74	-€35,284.03	-€203,149.83
16/11/2016	€411,276.23	-€38,193.18	-€197,590.61
17/11/2016	€788,278.79	-€49,085.05	-€208,289.70
18/11/2016	€358,565.21	-€18,943.55	-€211,003.95
19/11/2016	€564,213.97	-€17,743.72	-€198,319.19
20/11/2016	€675,744.97	-€21,901.30	-€194,169.93
21/11/2016	€779,665.98	-€35,682.18	-€214,687.03
22/11/2016	€656,315.79	-€12,939.39	-€212,700.96
23/11/2016	€344,337.98	-€19,727.41	-€225,407.06
24/11/2016	€282,546.78	-€16,647.67	-€224,027.98
25/11/2016	€252,998.24	-€9,616.94	-€221,510.91
26/11/2016	€376,722.73	-€5,239.17	-€203,512.05
27/11/2016	€432,458.81	€4,094.90	-€191,553.33
28/11/2016	€528,694.39	-€19,113.09	-€219,070.96
29/11/2016	€470,092.65	-€25,198.34	-€224,612.99
30/11/2016	€415,589.69	-€19,310.35	-€225,474.43
01/12/2016	€408,948.37	-€12,732.88	-€230,421.75
02/12/2016	€497,830.59	-€60,142.90	-€225,150.09
03/12/2016	€610,505.74	-€11,456.99	-€202,187.74
04/12/2016	€404,764.82	-€2,491.96	-€186,982.40
05/12/2016	€778,207.55	-€30,306.36	-€220,530.59
06/12/2016	€471,985.61	-€8,839.10	-€210,873.61
07/12/2016	€435,371.82	-€17,466.17	-€204,878.32
08/12/2016	€513,133.29	-€32,325.91	-€212,111.27
09/12/2016	€440,687.82	-€18,965.70	-€200,154.69
10/12/2016	€508,736.96	-€38,877.82	-€190,400.53
11/12/2016	€403,593.17	-€15,511.77	-€186,371.67
12/12/2016	€273,272.43	-€10,779.62	-€215,955.84
13/12/2016	€310,257.18	-€27,025.44	-€209,918.81
14/12/2016	€504,679.48	-€137,587.45	-€217,740.30
15/12/2016	€373,881.10	-€1,369.73	-€211,907.78
16/12/2016	€289,939.72	€16,965.47	-€217,179.12
17/12/2016	€518,752.27	-€24,932.22	-€196,743.72
18/12/2016	€434,322.58	€7,475.92	-€186,979.77
19/12/2016	€305,425.08	€112,377.94	-€219,034.39
20/12/2016	€513,521.68	€340,981.84	-€219,720.76
21/12/2016	€387,903.90	€105,050.72	-€212,157.72
22/12/2016	€307,063.91	€2,260.95	-€207,229.89
23/12/2016	€801,538.29	€1,250.56	-€192,113.57
24/12/2016	€644,176.34	-€3,819.60	-€179,510.27
25/12/2016	€646,312.60	€6,531.08	-€160,276.79
26/12/2016	€491,051.80	-€10,272.32	-€165,567.66
27/12/2016	€280,684.38	-€21,663.23	-€176,704.18
28/12/2016	€531,636.61	-€22,317.02	-€186,871.14
29/12/2016	€812,015.00	-€33,779.04	-€189,186.96
30/12/2016	€326,483.33	-€2,252.78	-€182,059.26
31/12/2016	€383,369.61	-€18,924.22	-€174,413.93
01/01/2017	AC 4A 4AA AC		
02/01/2017	€642,480.06 €403,989.69	€4,190.68 -€18,279.05	-€162,708.47 -€186,699.84

03/01/2017	€544,065.75	€450.01	-€213,428.71
04/01/2017	€378,989.35	-€245.02	-€222,072.82
05/01/2017	€570,595.16	-€16,510.58	-€215,818.00
06/01/2017	€369,135.05	-€27,802.20	-€212,817.23
07/01/2017	€456,293.27	-€7,692.27	-€195,534.75
08/01/2017	€412,565.79	-€15,885.29	-€180,560.11
09/01/2017	€596,126.10	€376.15	-€199,554.21
10/01/2017	€530,653.17	-€783.35	-€205,034.27
11/01/2017	€379,109.64	-€13,915.08	-€205,086.09
12/01/2017	€777,260.46	-€34,139.81	-€215,818.37
13/01/2017	€406,625.56	-€32,596.55	-€215,250.58
14/01/2017	€542,267.00	-€6,541.97	-€195,260.21
15/01/2017	€333,140.52	€11,346.18	-€183,170.01
16/01/2017	€265,139.44	-€17,936.86	-€214,427.41
17/01/2017	€681,532.84	-€38,676.33	-€217,889.69
18/01/2017	€633,677.63	-€4,594.27	-€217,296.92
19/01/2017	€474,218.31	-€28,143.30	-€217,707.49
20/01/2017	€455,026.72	-€8,997.89	-€213,314.48
21/01/2017	€446,113.73	-€23,461.18	-€198,302.55
22/01/2017	€495,524.86	€647.78	-€195,411.30
23/01/2017	€481,594.38	-€37,478.34	-€211,313.82
24/01/2017	€454,069.13	-€30,263.16	-€206,560.13
25/01/2017	€465,854.86	-€9,904.17	-€198,111.00
26/01/2017	€366,066.48	-€10,913.28	-€204,226.65
27/01/2017	€561,968.06	€155.74	-€210,803.46
28/01/2017	€599,372.40	-€27,690.86	-€197,053.46
29/01/2017	€716,120.96	-€19,340.95	-€191,285.82
30/01/2017	€509,039.33	-€20,766.08	-€205,698.20
31/01/2017	€303,765.41	-€25,213.21	-€216,662.79
01/02/2017	€634,300.76	€3,707.16	-€205,917.59
02/02/2017	€723,018.04	-€29,474.42	-€200,079.34
03/02/2017	€539,333.96	€249.40	-€209,309.30
04/02/2017	€450,085.63	-€18,777.31	-€193,985.39
05/02/2017	€529,713.90	-€27,276.23	-€189,870.64
06/02/2017	€761,650.64	-€22,359.79	-€209,209.17
07/02/2017	€521,865.59	-€22,057.63	-€220,478.27
08/02/2017	€562,062.58	-€42,208.28	-€217,356.70
09/02/2017	€363,268.69	€2,455.88	-€210,936.28
10/02/2017	€434,404.44	-€41,675.37	-€222,802.06
11/02/2017	€863,406.07	-€30,879.36	-€195,490.48
12/02/2017	€574,278.89	€8,182.35	-€182,327.90
13/02/2017	€396,145.08	-€15,998.44	-€203,389.70
14/02/2017	€463,227.89	-€41,699.89	-€213,276.79
15/02/2017	€539,925.78	€9,449.11	-€207,882.80
16/02/2017	€261,460.14	-€82,217.98	-€212,648.12
17/02/2017	€483,449.13	-€19,752.27	-€206,094.31
18/02/2017	€387,687.60	-€1,478.64	-€186,257.51
19/02/2017	€460,500.74	€1,577.29	-€178,309.47
20/02/2017	€283,296.95	-€15,711.33	-€197,257.59
21/02/2017	€413,708.47	€7,235.25	-€200,752.79
22/02/2017	€390,469.08	-€5,426.14	-€204,388.39
23/02/2017	€531,561.26	-€17,618.94	-€200,567.00
24/02/2017	€651,357.16	-€58,112.53	-€206,971.04
25/02/2017	€398,723.07	-€19,129.56	-€182,693.56

26/02/2017	€349,830.38	€7 <i>,</i> 836.58	-€172,442.67
27/02/2017	€960,964.35	-€56,905.07	-€211,232.45
28/02/2017	€481,927.25	-€16,914.43	-€212,021.99

Table 21 - Constraint Payments, Uninstructed Imbalance Payments, and Imperfections Charges

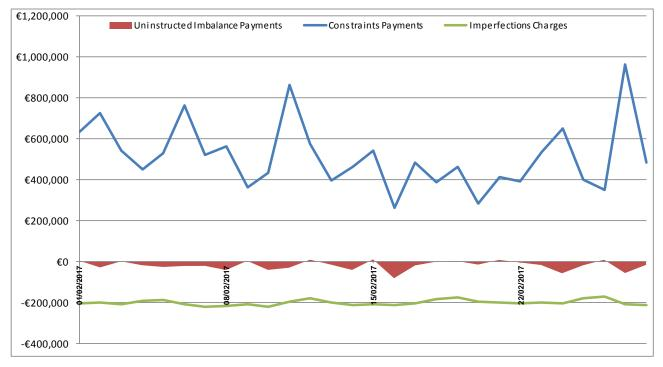


Figure 24 - Constraint Payments, Uninstructed Imbalance Payments, and Imperfections Charges

Make Whole
Payments
€156,663.13
€99,549.05
€104,371.05
€9,305.58
€17,237.57
€18,614.74
€23,589.25
€5,513.20
€17,624.74
€27,403.03
€98,619.60
€82,787.86
€82,380.81
€68,751.08
€17,797.93
€71,533.60
€71,588.15
€22,455.89
€73,659.85
€44,834.21
€94,935.70
€71,991.91
€89,850.72

9	€187.41
10	€57,226.62
11	€24,353.24
12	€17,519.03
13	€18,413.95
14	€99,351.71
15	€67,571.67
16	€51,800.46
17	€44,459.11
18	€90,358.30
19	€18,448.89
20	€6,824.56
21	€131,010.25
22	€102,162.37
23	€125,869.44
24	€84,547.01
25	€111,163.70
26	€93,228.84
27	€120,087.37
28	€111,064.38
29	€87,089.42
30	€120,954.18
31	€48,552.68
32	€83,561.36
33	€100,430.47
34	€314,113.57
35	€45,208.88
36	€60,068.39
37	€9,584.60
38	€13,717.29
39	€9,584.60
40	€13,717.29
41	€114,729.43
42	€3.055.91
43	€71,345.79
44	€40,053.00
45	€12,438.62
46	€50,083.01
40	€26,750.89
48	€6,581.31
49	€49,551.52
50	€45,551.52
51	€6.21
52	€46,822.40
1	€18,136.47
2	€46,413.29
3	€63,861.94
4	€03,801.94 €8,517.16
	€89,918.37
5	
	€55,994.40 €130.015.55
7	€130,015.55 €70,620,70
8	€79,630.70

Table 22 - Make Whole Payments

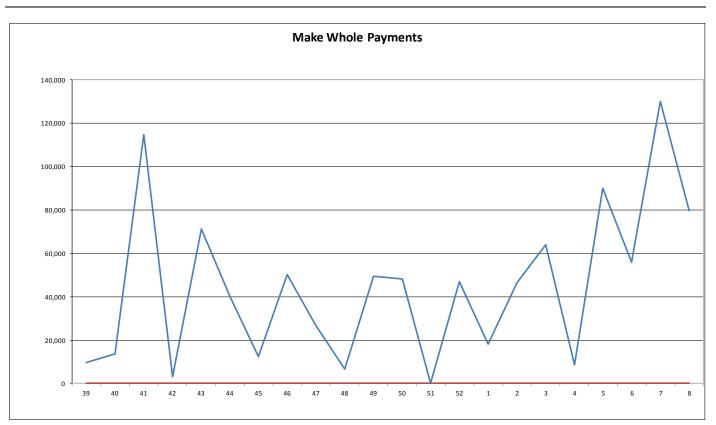


Figure 25 - Make Whole Payments

Week No	Testing Charges
38	-€12,688.71
39	-€1,257.57
40	-€19,812.53
41	-€21,021.55
42	-€10,419.94
43	-€13,069.61
44	-€16,635.14
45	-€16,770.11
46	-€27,151.66
47	€69,699.23
48	€0.00
49	-€13,909.92
50	-€740.68
51	-€353.00
52	-€456.00
1	-€470.00
2	-€582.00
3	€0.00
4	€0.00
5	€0.00
6	€0.00
7	-€4,381.00
8	-€313.00
9	€0.00
10	-€85,485.01
11	-€187,782.43
12	-€5,476.37

13	€0.00	
14	-€904.60	
15	-€95,270.20	
16	€0.00	
17	-€16,655.87	
18	€0.00	
19	€0.00	
20	-€843.00	
21	€0.00	
22	€0.00	
23	-€10,166.13	
24	€0.00	
25	€17,762.06	
26	€0.00	
27	-€789.58	
28	-€134,653.05	
29	-€87,783.63	
30	-€175,504.34	
31	-€2,364.71	
32	€0.00	
33	-€59,190.05	
34	€0.00	
35	€0.00	
36	-€5,559.69	
37	-€65,398.63	
38	€0.00	
39	-€65,398.63	
40	€0.00	
40	€0.00	
42	-€6,444.66	
43	-32739.69	
44	106,406.47	
44	-177,289.91	
45	€0.00	
40	€0.00	
47	€0.00	
48	€0.00	
49 50	-€86,316.91	
51	-€86,516.91 -€39,716.49	
51	€0.00	
1		
2	€0.00	
2	€0.00	
-	-€12,145.26	
4 F	€0.00	
5	-€790.05	
6	-€100,998.74	
7	-€65,344.97	
8	€0.00	

Table 23 - Testing Charges

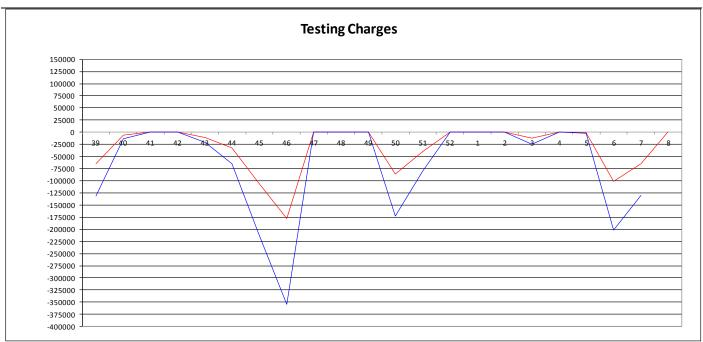


Figure 26 - Testing Charges

Appendix F: Default Commercial Offer Data Used

The table below lists for each unit the number of times in operations during February 2017 where the Commercial Offer Data was based on a Participant submission within the Market window, or based on Standing Data or Default Data submitted.

PNAME	RNAME	Manual	Adjusted	Standing	COUNT
PT_500099	DSU_501460	5			5
PT_400090	DSU_401610	28			28
PT_500078	DSU_501330	23			23
PT_400138	DSU_401590	28			28
PT_400090	DSU_401620	28			28
PT_400116	DSU_401400	28			28
PT_400116	DSU_401870	1			1
PT_400090	DSU_401270	28			28
PT_500064	DSU_501200	9			9
PT_400106	DSU_401330	30			30
PT_400144	DSU_401660	23			23
PT_500108	DSU_501560	29			29
PT_400124	DSU_401490	26			26
PT_400024	GU_400120	28			28
PT_400024	GU_400121	28			28
PT_400030	GU_400180	35			35
PT_400030	GU_400181	35			35
PT_400030	GU_400182	35			35
PT_400030	GU_400183	35			35
PT_400030	GU_400200	30			30
PT_400030	GU_400201	30			30
PT_400030	GU_400202	31			31
PT_400030	GU_400203	30			30
PT_400030	GU_400210	30			30
PT_400030	GU_400211	30			30
PT_400030	GU_400220	30			30
PT_400030	GU_400221	30			30
PT_400030	GU_400240	30			30
PT_400030	GU_400250	30			30
PT_400030	GU_400251	30			30
PT_400030	GU_400252	30			30
PT_400030	GU_400260	30			30
PT_400030	GU_400270	34			34
PT_400030	GU_400271	36			36
PT_400030	GU_400272	37			37
PT_400030	GU_400280	30			30
PT_400030	GU_400281	30			30
PT_400030	GU_400290	30			30
PT_400030	GU_400300	35			35
PT_400030	GU_400311	35			35
PT_400030	GU_400323	35			35
PT_400030	GU_400360	30			30
PT_400030	GU_400361	30			30
PT_400030	GU_400362	30			30

PT_400030 GU_400370 29 29 PT_400030 GU_400850 35 35 PT_400032 GU 400430 28 28 PT_400034 GU_401900 28 28 PT_400034 GU_401400 28 28 PT_400034 GU_401460 28 28 PT_400034 GU_401460 30 30 PT_400034 GU_400500 29 29 PT_400034 GU_400530 48 448 PT_400034 GU_400530 48 448 PT_400044 GU_400530 28 28 PT_400055 GU_400630 28 28 PT_400064 GU_400750 29 29 PT_40064 GU_400752 29 29 PT_40064 GU_400752 29 29 PT_40064 GU_400750 29 29 PT_400064 GU_400750 29 29 PT_400064 GU_400750 29 29 PT_400064 GU_400750 29 29 PT_400064	1	1	1	
PT 400030 GU 400430 36 35 PT 400032 GU 400430 28 28 PT 400034 GU 401940 28 28 PT 400034 GU 401440 28 28 PT 400034 GU 401400 28 28 PT 400035 GU 401680 30 30 PT 400035 GU 400480 45 45 PT 400034 GU 400500 29 29 PT 400044 GU 400500 28 28 PT 400055 GU 40050 28 28 PT 400055 GU 40050 29 29 PT 400064 GU 400750 29 29 PT 400064 GU 400752 29 29 PT 400064 GU 400770 29 29 PT 400075 GU 400930 58 58 PT 400078 <	PT_400030		30	
PT_400032 GU_400940 28 28 PT_400034 GU_400940 28 28 PT 400034 GU_40190 28 28 PT_400034 GU_40180 30 30 PT_400037 GU_400480 45 45 PT_400037 GU_400500 29 29 PT_400041 GU_400530 48 48 PT_400054 GU_400500 28 28 PT_400054 GU_400500 28 28 PT_400054 GU_40050 28 28 PT_400064 GU_400750 29 29 PT_400064 GU_400752 29 29 PT_400064 GU_400762 29 29 PT_400064 GU_400770 29 29 PT_400064 GU_400770 29 29 PT_400064 GU_400771 29 29 PT_400064 GU_400780 28 28 PT_400075 GU_40093 58 58 PT_400076 GU_400780 28 28 PT_400077 <td< td=""><td>PT_400030</td><td>GU_400370</td><td>29</td><td>29</td></td<>	PT_400030	GU_400370	29	29
PT_400034 GU_400940 28 28 PT_400034 GU_40190 28 28 PT_400034 GU_40140 28 28 PT_400035 GU_400480 45 45 PT_400037 GU_400500 29 29 PT_400044 GU_400500 29 28 PT_400044 GU_400500 28 28 PT_400055 GU_400620 28 28 PT_400064 GU_400750 29 29 PT_400064 GU_400751 29 29 PT_400064 GU_4007752 29 29 PT_400064 GU_400770 29 29 PT_400064 GU_400771 29 29 PT_400064 GU_400781 29 29 PT_400075 GU_400930 58 58 PT_400078 GU_401011 28 28 PT_400078 GU_40111 28 28 PT_500024 GU_500130 75 75		GU_400850	35	35
PT_400034 GU_401090 28 28 28 PT_400034 GU_401440 28 28 28 PT_400035 GU_400480 45 45 45 PT_400037 GU_400500 29 29 29 PT_400041 GU_400500 29 29 29 PT_400044 GU_400500 48 445 PT_400044 GU_400500 28 28 PT_400064 GU_400750 29 29 PT_400064 GU_400751 29 29 PT_400064 GU_400752 29 29 PT_400064 GU_400770 29 29 PT_400064 GU_400770 29 29 PT_400064 GU_400771 29 29 PT_400077 GU_400930 58 58 PT_400078 GU_401011 28 28 PT_400078 GU_401011 28 28 PT_500027 GU_500131 75 75 P	PT_400032	GU_400430	28	28
PT_400034 GU_401680 28 28 PT_400035 GU_400480 45 30 30 PT_400037 GU_400500 29 29 29 PT_400041 GU_400500 29 29 29 PT_400044 GU_400500 48 48 48 PT_400054 GU_400500 28 28 28 PT_400055 GU_400500 28 28 29 PT_400064 GU_400750 29 29 29 PT_400064 GU_400751 29 29 29 PT_400064 GU_400770 29 29 29 PT_400064 GU_400770 29 29 29 PT_400064 GU_400780 29 29 29 PT_400064 GU_400780 28 28 28 PT_400075 GU_401010 28 28 28 PT_400078 GU_401010 28 28 28 PT_500024 GU_50010	PT_400034	GU_400940	28	28
PT_400034 GU_400480 30 30 PT_400035 GU_400480 45 45 PT_400037 GU_400500 29 29 PT_400044 GU_400500 48 48 PT_400044 GU_400500 28 28 PT_400054 GU_400620 28 28 PT_400064 GU_400750 29 29 PT_400064 GU_400751 29 29 PT_400064 GU_400752 29 29 PT_400064 GU_400753 29 29 PT_400064 GU_400770 29 29 PT_400064 GU_400771 29 29 PT_400064 GU_400771 29 29 PT_400064 GU_400771 29 29 PT_400064 GU_400780 29 29 PT_400064 GU_400771 29 29 PT_400064 GU_400780 28 28 PT_400076 GU_400930 58 58 PT_400076 GU_400930 58 58 PT_400076	PT_400034	GU_401090	28	28
PT 400035 GU 400500 29 29 PT 400037 GU 400500 29 29 PT 400041 GU 400530 48 48 PT 400044 GU 400530 48 48 PT 400044 GU 400620 28 28 PT 400055 GU 400630 28 28 PT 400064 GU 400750 29 29 PT 400064 GU 400752 29 29 PT 400064 GU 400753 29 29 PT 400064 GU 400762 29 29 PT 400064 GU 400770 29 29 PT 400064 GU 400771 29 29 PT 400064 GU 400780 29 29 PT 400064 GU 400780 29 29 PT 400076 GU 400930 58 58 PT 400076 GU 400930 58 58 PT 400078 GU 40111 28 28 PT 400078 GU 40111 28 28 PT 500024 GU 50040 33 33 PT 500027 <t< td=""><td>PT_400034</td><td>GU_401440</td><td>28</td><td>28</td></t<>	PT_400034	GU_401440	28	28
PT_400037 GU_400500 29 29 PT_400044 GU_400530 48 48 PT_400054 GU_400540 45 45 PT_400055 GU_400620 28 28 PT_400064 GU_400750 29 29 PT_400064 GU_400751 29 29 PT_400064 GU_400752 29 29 PT_400064 GU_400762 29 29 PT_400064 GU_400762 29 29 PT_400064 GU_400762 29 29 PT_400064 GU_400770 29 29 PT_400064 GU_400780 29 29 PT_400064 GU_400781 29 29 PT_400078 GU_401010 28 28 PT_400078 GU_401010 28 28 PT_400078 GU_401010 28 28 PT_500027 GU_500131 75 75 PT_500027 GU_500140 75 75	PT_400034	GU_401680	30	30
PT_400041 GU_400530 48 48 PT_400054 GU_400540 45 45 PT 400054 GU_400620 28 28 PT_400055 GU_400630 28 28 PT_400064 GU_400750 29 29 PT_400064 GU_400751 29 29 PT_400064 GU_400752 29 29 PT_400064 GU_400752 29 29 PT_400064 GU_400752 29 29 PT_400064 GU_400762 29 29 PT_400064 GU_400770 29 29 PT_400064 GU_400771 29 29 PT_400064 GU_400771 29 29 PT_400064 GU_400771 29 29 PT_400075 GU_400930 58 58 PT_400076 GU_400930 58 58 PT_400076 GU_400101 28 28 PT_400077 GU_400950 28 28 PT_500027 GU_500130 75 75 PT_500027	PT_400035	GU_400480	45	45
PT_400044 GU_400540 45 45 PT_400054 GU_400620 28 28 PT_400064 GU_400750 29 29 PT_400064 GU_400751 29 29 PT_400064 GU_400752 29 29 PT_400064 GU_400753 29 29 PT_400064 GU_400753 29 29 PT_400064 GU_400753 29 29 PT_400064 GU_400770 29 29 PT_400064 GU_400770 29 29 PT_400064 GU_400780 29 29 PT_400064 GU_400780 29 29 PT_400075 GU_400950 28 28 PT_400078 GU_401010 28 28 PT_400074 GU_50040 33 33 PT_500027 GU_500130 75 75 PT_500027 GU_500130 75 75 PT_500027 GU_500131 75 75	PT_400037	GU_400500	29	29
PT_400054 GU_400620 28 28 PT_400064 GU_400750 29 29 PT_400064 GU_400751 29 29 PT_400064 GU_400751 29 29 PT_400064 GU_400752 29 29 PT_400064 GU_400753 29 29 PT_400064 GU_400770 29 29 PT_400064 GU_400770 29 29 PT_400064 GU_400770 29 29 PT_400064 GU_400781 29 29 PT_400075 GU_400930 58 58 PT_400075 GU_400950 28 28 PT_400078 GU_401010 28 28 PT_400078 GU_40111 28 28 PT_400078 GU_40111 28 28 PT_500024 GU_500130 75 75 PT_500027 GU_500131 75 75 PT_500027 GU_500130 29 29 PT_500044 GU_500283 29 29 PT_500045 <	PT_400041	GU_400530	48	48
PT_400055 GU 400630 28 28 PT_400064 GU_400750 29 29 PT_400064 GU_400751 29 29 PT_400064 GU_400752 29 29 PT_400064 GU_400753 29 29 PT_400064 GU_400770 29 29 PT_400064 GU_400771 29 29 PT_400064 GU_400780 29 29 PT_400064 GU_400780 29 29 PT_400075 GU_400930 58 58 PT_400077 GU_400930 58 28 PT_400078 GU_401010 28 28 PT_400078 GU 401011 28 28 PT_400078 GU 401011 28 28 PT_500024 GU 500140 33 33 PT_500027 GU 500131 75 75 PT_500027 GU 500140 75 75 PT_500027 GU 500281 29 29	PT_400044	GU_400540	45	45
PT_400064 GU_400750 29 29 PT_400064 GU_400752 29 29 PT_400064 GU_400752 29 29 PT_400064 GU_400752 29 29 PT_400064 GU_400762 29 29 PT_400064 GU_400770 29 29 PT_400064 GU_400780 29 29 PT_400064 GU_400781 29 29 PT_400064 GU_400781 29 29 PT_400075 GU_400930 58 58 PT_400078 GU_401010 28 28 PT_400078 GU_401010 28 28 PT_400078 GU_40111 28 28 PT_400078 GU_40111 28 28 PT_500024 GU_500040 33 33 PT_500027 GU_500130 75 75 PT_500027 GU_500140 75 75 PT_500027 GU_500183 29 29 PT_500027 GU_500283 29 29 PT_500040 <	PT_400054	GU_400620	28	28
PT_400064 GU_400751 29 29 PT_400064 GU_400752 29 29 PT_400064 GU_400752 29 29 PT_400064 GU_400770 29 29 PT_400064 GU_400771 29 29 PT_400064 GU_400780 29 29 PT_400064 GU_400780 29 29 PT_400075 GU_400930 58 58 PT_400075 GU_400930 58 58 PT_400077 GU_400950 28 28 PT_400078 GU_401010 28 28 PT_400078 GU_401860 28 28 PT_400078 GU_401860 28 28 PT_500024 GU_500041 28 28 PT_500027 GU_500130 75 75 PT_500027 GU_500130 75 75 PT_500027 GU_500281 29 29 PT_500040 GU_500282 30 30 PT_500040 GU_500282 29 29 PT_500045	PT_400055	GU_400630	28	28
PT_400064 GU_400752 29 29 PT_400064 GU_400753 29 29 PT_400064 GU_400770 29 29 PT_400064 GU_400771 29 29 PT_400064 GU_400780 29 29 PT_400064 GU_400780 29 29 PT_400075 GU_400930 58 58 PT_400077 GU_400950 28 28 PT_400077 GU_400950 28 28 PT_400078 GU_401010 28 28 PT_400078 GU_401011 28 28 PT_400077 GU_40160 28 28 PT_400077 GU_40160 28 28 PT_400077 GU_40160 28 28 PT_500024 GU_50040 33 33 PT_500027 GU_500130 75 75 PT_500027 GU_500131 75 75 PT_500027 GU_500283 29 29 PT_500040 GU_500281 29 29 PT_500040 <td< td=""><td>PT_400064</td><td>GU_400750</td><td>29</td><td>29</td></td<>	PT_400064	GU_400750	29	29
PT_400064 GU_400753 29 29 PT_400064 GU_400770 29 29 PT_400064 GU_400770 29 29 PT_400064 GU_400771 29 29 PT_400064 GU_400780 29 29 PT_400064 GU_400781 29 29 PT_400075 GU_400930 58 58 PT_400076 GU_401010 28 28 PT_400078 GU_401010 28 28 PT_40078 GU_40111 28 28 PT_40078 GU_40111 28 28 PT_500024 GU_500041 28 28 PT_500024 GU_500130 75 75 PT_500027 GU_500131 75 75 PT_500027 GU_500131 75 75 PT_500027 GU_500281 29 29 PT_500040 GU_500283 29 29 PT_500040 GU_500283 29 29 PT_500045 GU_500821 29 29 PT_500045 <td< td=""><td>PT_400064</td><td>GU_400751</td><td>29</td><td>29</td></td<>	PT_400064	GU_400751	29	29
PT_400064 GU_400762 29 29 PT_400064 GU_400770 29 29 PT_400064 GU_400771 29 29 PT_400064 GU_400780 29 29 PT_400064 GU_400781 29 29 PT_400075 GU_400930 58 58 PT_400077 GU_400950 28 28 PT_400078 GU_401010 28 28 PT_400078 GU_401010 28 28 PT_400073 GU_401600 28 28 PT_400074 GU_401860 28 28 PT_400074 GU_50040 33 33 PT_500024 GU_500140 75 75 PT_500027 GU_500140 75 75 PT_500027 GU_500140 75 75 PT_500027 GU_501350 29 29 PT_500040 GU_500281 29 29 PT_500040 GU_500282 30 30 PT_500045 GU_500282 28 28 PT_500045	PT 400064	GU 400752	29	29
PT_400064 GU_400770 29 29 PT_400064 GU_400780 29 29 PT_400064 GU_400780 29 29 PT_400075 GU_400930 58 58 PT_400077 GU_400950 28 28 PT_400077 GU_400950 28 28 PT_400078 GU_401010 28 28 PT_400078 GU_401011 28 28 PT_400072 GU_40111 28 28 PT_400072 GU_40111 28 28 PT_500024 GU_500040 33 33 PT_500024 GU_500041 28 28 PT_500027 GU_500130 75 75 PT_500027 GU_500140 75 75 PT_500027 GU_500130 75 75 PT_500027 GU_500130 29 29 PT_500040 GU_500281 29 29 PT_500040 GU_500282 30 30 PT_500045 GU_500282 29 29 PT_500045 <	PT_400064	GU_400753	29	29
PT_400064 GU_400770 29 29 PT_400064 GU_400780 29 29 PT_400064 GU_400780 29 29 PT_400075 GU_400930 58 58 PT_400077 GU_400950 28 28 PT_400077 GU_400950 28 28 PT_400078 GU_401010 28 28 PT_400078 GU_401011 28 28 PT_400072 GU_40111 28 28 PT_400072 GU_40111 28 28 PT_500024 GU_500040 33 33 PT_500024 GU_500041 28 28 PT_500027 GU_500130 75 75 PT_500027 GU_500140 75 75 PT_500027 GU_500130 75 75 PT_500027 GU_500130 29 29 PT_500040 GU_500281 29 29 PT_500040 GU_500282 30 30 PT_500045 GU_500282 29 29 PT_500045 <			29	29
PT_400064 GU_400780 29 29 PT_400076 GU_400930 58 58 PT_400077 GU_400930 58 58 PT_400077 GU_400950 28 28 PT_400078 GU_40110 28 28 PT_400078 GU_40111 28 28 PT_400078 GU_401400 28 28 PT_400078 GU_40160 28 28 PT_500024 GU_500040 33 33 PT_500027 GU_500130 75 75 PT_500027 GU_500140 75 75 PT_500027 GU_500140 75 75 PT_500040 GU_500281 29 29 PT_500040 GU_500282 30 30 PT_500040 GU_500283 29 29 PT_500045 GU_500821 29 29 PT_500045 GU_500822 28 28 PT_500045 GU_500823 29 29	PT 400064		29	29
PT_400064 GU_400780 29 29 PT_400076 GU_400930 58 58 PT_400077 GU_400930 58 58 PT_400077 GU_400950 28 28 PT_400078 GU_40110 28 28 PT_400078 GU_40111 28 28 PT_400078 GU_401400 28 28 PT_400078 GU_40160 28 28 PT_500024 GU_500040 33 33 PT_500027 GU_500130 75 75 PT_500027 GU_500140 75 75 PT_500027 GU_500140 75 75 PT_500040 GU_500281 29 29 PT_500040 GU_500282 30 30 PT_500040 GU_500283 29 29 PT_500045 GU_500821 29 29 PT_500045 GU_500822 28 28 PT_500045 GU_500823 29 29				
PT_400064 GU_400781 29 29 PT_400075 GU_400930 58 58 PT_400077 GU_400950 28 28 PT_400078 GU_401010 28 28 PT_400172 GU_401860 28 28 PT_400172 GU_401860 28 28 PT_500024 GU_500040 33 33 PT_500027 GU_500130 75 75 PT_50027 GU_500131 75 75 PT_500027 GU_500130 75 75 PT_500027 GU_500130 75 75 PT_500040 GU_501281 29 29 PT_500040 GU_500281 29 29 PT_500040 GU_500283 29 29 PT_500040 GU_500284 29 29 PT_500045 GU_500820 29 29 PT_500045 GU_500823 29 29 PT_500045 GU_500823 29 29 PT_500045 GU_500823 29 29 PT_500045				29
PT_400075 GU_400930 58 58 PT_400077 GU_400950 28 28 PT_400078 GU_401010 28 28 PT_400078 GU_401011 28 28 PT_400078 GU_401860 28 28 PT_500024 GU_50040 33 33 PT_500027 GU_500130 75 75 PT_500027 GU_500131 75 75 PT_500027 GU_500140 75 75 PT_500027 GU_500130 75 75 PT_500027 GU_500140 75 75 PT_500040 GU_500281 29 29 PT_500040 GU_500282 30 30 PT_500040 GU_500282 29 29 PT_500040 GU_500282 29 29 PT_500040 GU_500282 29 29 PT_500045 GU_500821 29 29 PT_500045 GU_500823 29 29 PT_500045 GU_500825 29 29 PT_500045				
PT_400077 GU_400950 28 28 PT_400078 GU_401010 28 28 PT_400078 GU_401011 28 28 PT_400172 GU_401860 28 28 PT_500024 GU_500040 33 33 PT_500027 GU_500101 28 28 PT_500027 GU_500130 75 75 PT_500027 GU_500140 75 75 PT_500027 GU_501350 29 29 PT_500040 GU_500281 29 29 PT_500040 GU_500282 30 30 PT_500040 GU_500283 29 29 PT_500040 GU_500284 29 29 PT_500040 GU_500284 29 29 PT_500045 GU_500820 29 29 PT_500045 GU_500823 29 29 PT_500045 GU_500824 29 29 PT_500045 GU_500824 29 29 PT_500045 GU_500825 29 29 PT_500045				
PT_400078 GU_401010 28 28 PT_400078 GU_401011 28 28 PT_400172 GU_401860 28 28 PT_500024 GU_500040 33 33 PT_500024 GU_500041 28 28 PT_500027 GU_500130 75 75 PT_500027 GU_500131 75 75 PT_500027 GU_500140 75 75 PT_500027 GU_501350 29 29 PT_500040 GU_500281 29 29 PT_500040 GU_500282 30 30 PT_500040 GU_500283 29 29 PT_500040 GU_500284 29 29 PT_500045 GU_500820 29 29 PT_500045 GU_500821 29 29 PT_500045 GU_500823 29 29 PT_500045 GU_500824 29 29 PT_500045 GU_500825 29 29 PT_500045 GU_500825 29 29 PT_500050				
PT_400172 GU_401860 28 28 PT_500024 GU_500040 33 33 PT_500024 GU_500041 28 28 PT_500027 GU_500130 75 75 PT_500027 GU_500131 75 75 PT_500027 GU_500140 75 75 PT_500027 GU_501350 29 29 PT_500040 GU_500281 29 29 PT_500040 GU_500282 30 30 PT_500040 GU_500282 30 30 PT_500040 GU_500283 29 29 PT_500040 GU_500284 29 29 PT_500045 GU_500284 29 29 PT_500045 GU_500820 29 29 PT_500045 GU_500821 29 29 PT_500045 GU_500822 28 28 PT_500045 GU_500823 29 29 PT_500045 GU_500824 29 29 PT_500045 GU_500825 29 29 PT_500045	PT 400078	GU 401010	28	28
PT_500024 GU_500040 33 33 PT_500024 GU_500041 28 28 PT_500027 GU_500130 75 75 PT_500027 GU_500131 75 75 PT_500027 GU_500140 75 75 PT_500027 GU_500140 75 75 PT_500027 GU_500140 75 75 PT_500040 GU_500281 29 29 PT_500040 GU_500282 30 30 PT_500040 GU_500283 29 29 PT_500040 GU_500284 29 29 PT_500040 GU_500284 29 29 PT_500045 GU_500820 29 29 PT_500045 GU_500821 29 29 PT_500045 GU_500823 29 29 PT_500045 GU_500823 29 29 PT_500045 GU_500825 29 29 PT_500045 GU_500904 48 48 PT_500050 GU_501050 28 28 PT_500050	PT_400078	GU_401011	28	28
PT_500024 GU_500041 28 28 PT_500027 GU_500130 75 75 PT_500027 GU_500131 75 75 PT_500027 GU_500140 75 75 PT_500027 GU_501350 29 29 PT_500040 GU_500281 29 29 PT_500040 GU_500282 30 30 PT_500040 GU_500283 29 29 PT_500040 GU_500283 29 29 PT_500040 GU_500284 29 29 PT_500045 GU_500820 29 29 PT_500045 GU_500821 29 29 PT_500045 GU_500823 29 29 PT_500045 GU_500823 29 29 PT_500045 GU_500824 29 29 PT_500045 GU_500825 29 29 PT_500045 GU_501040 28 28 PT_500050 GU_501050 28 28 PT_500050 GU_501150 28 28 PT_500050	PT_400172	GU_401860	28	28
PT 500027 GU_500130 75 75 PT_500027 GU_500131 75 75 PT_500027 GU_50140 75 75 PT_500034 GU_501350 29 29 PT_500040 GU_500281 29 29 PT_500040 GU_500282 30 30 PT_500040 GU_500283 29 29 PT_500040 GU_500283 29 29 PT_500040 GU_500284 29 29 PT_500040 GU_500284 29 29 PT_500045 GU_500820 29 29 PT_500045 GU_500821 29 29 PT_500045 GU_500823 29 29 PT_500045 GU_500823 29 29 PT_500045 GU_500825 29 29 PT_500045 GU_500825 29 29 PT_500045 GU_501040 28 28 PT_500050 GU_501050 28 28 PT_500050 GU_501150 28 28 PT_500050	PT_500024	GU_500040	33	33
PT_500027GU_5001317575PT_500027GU_501407575PT_50034GU_5013502929PT_50040GU_5002812929PT_50040GU_5002823030PT_50040GU_5002832929PT_50040GU_5002842929PT_50040GU_5002842929PT_50045GU_5008202929PT_50045GU_5008212929PT_50045GU_5008222828PT_50045GU_5008232929PT_50045GU_5008242929PT_50045GU_5008252929PT_50048GU_5009044848PT_500050GU_5010402828PT_50050GU_5010502828PT_50050GU_5011502828PT_50050GU_5011302828PT_50053GU_5011302828PT_50066GU_5012102828	PT_500024	GU_500041	28	28
PT_500027GU_5001407575PT_500034GU_5013502929PT_500040GU_5002812929PT_500040GU_5002823030PT_500040GU_5002832929PT_500040GU_5002842929PT_500045GU_5008202929PT_500045GU_5008212929PT_500045GU_5008222828PT_500045GU_5008232929PT_500045GU_5008242929PT_500045GU_5008252929PT_500045GU_5008252929PT_500048GU_5009044848PT_500050GU_5010402828PT_500050GU_5011502828PT_500050GU_5011502828PT_500050GU_5011302828PT_500050GU_5011302828PT_500050GU_5011302828PT_500056GU_5011302828PT_500056GU_5011302828PT_500056GU_5011302828PT_500056GU_5011302828PT_500056GU_5011302828PT_500056GU_5012102828	PT_500027	GU_500130	75	75
PT_500034GU_5013502929PT_500040GU_5002812929PT_500040GU_5002823030PT_500040GU_5002832929PT_500040GU_5002842929PT_500045GU_5008202929PT_500045GU_5008212929PT_500045GU_5008222828PT_500045GU_5008232929PT_500045GU_5008232929PT_500045GU_5008242929PT_500045GU_5008252929PT_500048GU_5009044848PT_500050GU_5010402828PT_500050GU_5010502828PT_50050GU_5011502828PT_50050GU_5011302828PT_500053GU_5011302828PT_500066GU_5012102828PT_500066GU_5012102828	PT_500027	GU_500131	75	75
PT_500040 GU_500281 29 29 PT_500040 GU_500282 30 30 PT_500040 GU_500283 29 29 PT_500040 GU_500284 29 29 PT_500045 GU_500820 29 29 PT_500045 GU_500821 29 29 PT_500045 GU_500822 28 28 PT_500045 GU_500823 29 29 PT_500045 GU_500823 29 29 PT_500045 GU_500823 29 29 PT_500045 GU_500824 29 29 PT_500045 GU_500825 29 29 PT_500045 GU_500825 29 29 PT_500048 GU_501040 28 28 PT_500050 GU_501050 28 28 PT_500050 GU_501150 28 28 PT_500050 GU_501190 28 28 PT_500053 GU_501130 28 28 PT_500066 GU_501210 28 28	PT_500027	GU_500140	75	75
PT_500040 GU_500282 30 30 PT_500040 GU_500283 29 29 PT_500040 GU_500284 29 29 PT_500045 GU_500820 29 29 PT_500045 GU_500821 29 29 PT_500045 GU_500822 28 28 PT_500045 GU_500823 29 29 PT_500045 GU_500824 29 29 PT_500045 GU_500825 29 29 PT_500045 GU_500825 29 29 PT_500048 GU_500904 48 48 PT_500050 GU_501040 28 28 PT_500050 GU_501150 28 28 PT_500050 GU_501190 28 28 PT_500053 GU_501130 28 28 PT_500066 GU_501210 28 28	PT_500034	GU_501350	29	29
PT_500040 GU_500283 29 29 PT_500040 GU_500284 29 29 PT_500045 GU_500820 29 29 PT_500045 GU_500821 29 29 PT_500045 GU_500822 28 28 PT_500045 GU_500823 29 29 PT_500045 GU_500823 29 29 PT_500045 GU_500824 29 29 PT_500045 GU_500825 29 29 PT_500045 GU_500904 48 48 PT_500048 GU_501040 28 28 PT_500050 GU_501040 28 28 PT_500050 GU_501150 28 28 PT_500050 GU_501190 28 28 PT_500050 GU_501130 28 28 PT_500053 GU_501130 28 28 PT_500066 GU_501210 28 28	PT_500040	GU_500281	29	29
PT_500040GU_5002842929PT_500045GU_5008202929PT_500045GU_5008212929PT_500045GU_5008222828PT_500045GU_5008232929PT_500045GU_5008242929PT_500045GU_5008252929PT_500045GU_5009044848PT_500050GU_5010402828PT_500050GU_5011502828PT_500050GU_5011502828PT_500050GU_5011302828PT_500053GU_5011302828PT_500066GU_5012102828	PT_500040	GU_500282	30	30
PT_500045GU_5008202929PT_500045GU_5008212929PT_500045GU_5008222828PT_500045GU_5008232929PT_500045GU_5008242929PT_500045GU_5008252929PT_500048GU_5009044848PT_500050GU_5010402828PT_500050GU_5010502828PT_500050GU_5011502828PT_500050GU_5011302828PT_500053GU_5011302828PT_500066GU_5012102828PT_500066GU_5012102828	PT_500040	GU_500283	29	29
PT_500045GU_5008212929PT_500045GU_5008222828PT_500045GU_5008232929PT_500045GU_5008242929PT_500045GU_5008252929PT_500048GU_5009044848PT_500050GU_5010402828PT_500050GU_5010502828PT_500050GU_5011502828PT_500050GU_5011902828PT_500050GU_5011902828PT_500050GU_5011302828PT_500053GU_5011302828PT_500066GU_5012102828	PT_500040	GU_500284	29	29
PT_500045 GU_500822 28 28 PT_500045 GU_500823 29 29 PT_500045 GU_500824 29 29 PT_500045 GU_500825 29 29 PT_500045 GU_500825 29 29 PT_500045 GU_500904 48 48 PT_500050 GU_501040 28 28 PT_500050 GU_501050 28 28 PT_500050 GU_501150 28 28 PT_500050 GU_501190 28 28 PT_500053 GU_501130 28 28 PT_500066 GU_501210 28 28	PT_500045	GU_500820	29	29
PT_500045 GU_500823 29 29 PT_500045 GU_500824 29 29 PT_500045 GU_500825 29 29 PT_500048 GU_500904 48 48 PT_500050 GU_501040 28 28 PT_500050 GU_501050 28 28 PT_500050 GU_501150 28 28 PT_500050 GU_501190 28 28 PT_500053 GU_501130 28 28 PT_500066 GU_501210 28 28 PT_500066 GU_501210 28 28	PT_500045	GU_500821	29	29
PT_500045 GU_500824 29 29 PT_500045 GU_500825 29 29 PT_500048 GU_500904 48 48 PT_500050 GU_501040 28 28 PT_500050 GU_501050 28 28 PT_500050 GU_501150 28 28 PT_500050 GU_501150 28 28 PT_500050 GU_501190 28 28 PT_500053 GU_501130 28 28 PT_500066 GU_501210 28 28	PT_500045	GU_500822	28	28
PT_500045 GU_500825 29 29 PT_500048 GU_500904 48 48 PT_500050 GU_501040 28 28 PT_500050 GU_501050 28 28 PT_500050 GU_501150 28 28 PT_500050 GU_501150 28 28 PT_500050 GU_501190 28 28 PT_500053 GU_501130 28 28 PT_500066 GU_501210 28 28	PT_500045	GU_500823	29	29
PT_500048 GU_500904 48 48 PT_500050 GU_501040 28 28 PT_500050 GU_501050 28 28 PT_500050 GU_501150 28 28 PT_500050 GU_501190 28 28 PT_500050 GU_501190 28 28 PT_500053 GU_501130 28 28 PT_500066 GU_501210 28 28	PT_500045	GU_500824	29	29
PT_500050 GU_501040 28 28 PT_500050 GU_501050 28 28 PT_500050 GU_501150 28 28 PT_500050 GU_501190 28 28 PT_500050 GU_501190 28 28 PT_500053 GU_501130 28 28 PT_500066 GU_501210 28 28	PT_500045	GU_500825	29	29
PT_500050 GU_501050 28 28 PT_500050 GU_501150 28 28 PT_500050 GU_501190 28 28 PT_500053 GU_501130 28 28 PT_500066 GU_501210 28 28	PT_500048	GU_500904	48	48
PT_500050 GU_501150 28 28 PT_500050 GU_501190 28 28 PT_500053 GU_501130 28 28 PT_500066 GU_501210 28 28	PT_500050	GU_501040	28	28
PT_500050 GU_501190 28 28 PT_500053 GU_501130 28 28 PT_500066 GU_501210 28 28	PT_500050	GU_501050	28	28
PT_500053 GU_501130 28 28 PT_500066 GU_501210 28 28	PT_500050	GU_501150	28	28
PT_500066 GU_501210 28 28	PT_500050	GU_501190	28	28
	PT_500053	GU_501130	28	28
PT_500089 GU_501360 4 4	PT_500066	GU_501210	28	28
	PT_500089	GU_501360	4	4

-	1		-		
PT_500083	I_NIMOYLE	45		45	
PT_400021	I_ROIEWIC	28		28	
PT_500075	I_NIMOYLE	35		35	
PT_500024	I_NIMOYLE	31		31	
PT_500021	I_NIMOYLE	28		28	
PT_500087	I_NIMOYLE	3		3	
PT_400163	I_ROIEWIC	83		83	
PT_500069	I_NIMOYLE	84		84	
PT_500031	I_NIMOYLE	28		28	
PT_400157	I_ROIEWIC	31		31	
PT_500058	I_NIMOYLE	25		25	
PT_400096	I_ROIEWIC	84		84	
PT_400113	I_ROIEWIC	27		27	
PT_500037	I_NIMOYLE	28		28	
PT_400136	I_ROIEWIC	54		54	
PT_400115	I_ROIEWIC	28		28	
PT_500081	I_NIMOYLE	29		29	
PT_400168	I_ROIEWIC	72		72	
PT_400037	I_ROIEWIC	3		3	
PT_400108	I_ROIEWIC	66		66	
PT_500070	I_NIMOYLE	65		65	
PT_400170	I_ROIEWIC	8		8	
PT_400171	I_ROIEWIC	3		3	
PT_400099	I_ROIEWIC	44		44	
PT_400030	I_ROIEWIC	28		28	
PT_500088	I_NIMOYLE	17		17	
PT_500092	I_NIMOYLE	4		4	
PT_400144	DSU_401660		6	6	
PT_400124	DSU_401490		2	2	
PT_400090	DSU_401850		28	28	
PT_400090	DSU_401800		28	28	
PT_500064	DSU_501200		20	20	
PT_500078	DSU_501330		6	6	
PT_500099	DSU_501460		24	24	
PT_400111	DSU_401390		28	28	
PT_500067	DSU_501380		28	28	
PT_400106	DSU_401330		1	1	
PT_400116	DSU_401870		27	27	
PT_400124	DSU_401880		28	28	
PT_400133	DSU_401530		28	28	
PT_500098	DSU_501450		28	28	
PT_400021	GU_400021		28	28	
PT_400021	GU_400050		28	28	
PT_400021	GU_400060		28	28	
PT_400021	GU_400070		28	28	
PT_400021	GU_400080		28	28	
PT_400021	GU_400591		28	28	
PT_400021	GU_400600		28	28	
PT_400021	GU_400910		28	28	
 PT_400021	GU_400920		28	28	
PT_400021	GU_401080		28	28	
PT_400021	GU_401380		28	28	
		I			

PT_400021	GU_401600	28	28
PT_400021	GU_401640	 28	28
PT_400025	GU_400130	28	28
PT_400032	GU_400430	1	1
PT_400034	GU_400940	1	1
PT_400034	GU_401090	1	1
PT_400034	GU_401440	1	1
PT_400038	GU_400550	28	28
PT_400050	GU_400650	28	28
PT_400050	GU_400660	28	28
PT_400050	GU_401000	28	28
PT_400050	GU_401060	28	28
PT_400050	GU_401150	28	28
PT_400050	GU_401240	28	28
PT_400050	GU_401250	28	28
PT_400050	GU_401280	28	28
PT_400050	GU_401290	28	28
PT_400050	GU_401360	28	28
PT_400050	GU_401790	28	28
PT_400054	GU_400620	1	1
PT_400055	GU_400630	1	1
PT_400062	GU_400730	28	28
PT_400062	GU_400731	28	28
PT_400062	GU_400840	28	28
PT_400066	GU_401540	28	28
PT_400066	GU_401820	28	28
PT_400077	GU_400950	1	1
PT_400082	GU_401100	28	28
PT_400087	GU_401230	28	28
PT_400148	GU_401690	28	28
PT_400150	GU_401700	28	28
PT_400151	GU_401770	28	28
PT_400151	GU_401780	28	28
PT_400152	GU_401710	28	28
PT_400152	GU_401720	28	28
PT_400152	GU_401730	28	28
PT_400152	GU_401740	28	28
PT_400152	GU_401750	28	28
PT_400152	GU_401760	28	28
PT_500021	GU_500010	28	28
PT_500021	GU_500740	28	28
 PT_500021	 GU_501160	28	28
PT_500032	GU_500211	28	28
 PT_500032		28	28
 PT_500032	GU_501280	28	28
 PT_500032	GU_501290	28	28
PT_500039	GU_500270	28	28
PT_500044	GU_500720	28	28
PT_500047	GU_500790	28	28
PT_500050	GU_501040	1	1
PT_500050	GU_501050	1	1
PT_500050	GU_501150	1	1
PI_500050	GU_501150	1	1

	Percentage	67.70%	0.00%	32.30%	100.00%
	Total	3961	0	1890	5851
PT_500074	GU_501250			28	28
PT_500073	GU_501230			28	28
PT_500066	GU_501210			1	1
PT_500062	GU_501180			28	28
PT_500061	GU_501170			28	28
PT_500050	GU_501190			1	1

Table 24 – Commercial Offer Data Used

Appendix G: Total Charges and Payments Data

The tables below list historical values for Total Charges and Total Payments in the SEM by month and currency since start of the SEM.

- Month of inclusion based on invoice date.
- Amounts are after application of Settlement Reallocation.

Market		Energy	Capacity	Market Operator	M+4 Energy	M+4 Capacity	M+4 Market Operator	M+13 Energy	M+13 Capacity	M+13 Market Operator	Ad-hoc Energy	Ad-hoc Capacity	Ad-hoc Market Operator	Total
Feb-16	ROI	£44,227,777.74	£22,236,309.33	£1,235,987.38	£320,699.87	£111,578.50	£2,310.47	£168,670.97	£16,768.91	£473.10	£0.00	£0.00	£0.00	68,320,576.27
	NI	£16,675,395.96	£6,086,547.11	£1,187,219.91	£53,340.80	£16,688.72	£277.65	£11,014.82	£3,948.74	£76.07	£0.00	£0.00	£0.00	24,034,509.78
Mar-16	ROI	£46,479,736.23	£21,810,284.94	£1,247,077.11	£218,253.91	£0.00	£2,241.73	£325,512.38	£0.00	£184.01	£10,658.28	£0.00	£0.00	70,093,948.59
	NI	£18,169,780.86	£5,723,642.36	£307,019.09	£92,518.83	£0.00	£1,042.35	£18,464.14	£0.00	£90.30	£35.07	£0.00	£0.00	24,312,593.00
Apr-16	ROI	£49,184,916.98	£15,501,521.21	£1,127,381.20	£270,121.81	£95,679.82	£3,486.64	£68,851.15	£18,608.43	£470.47	£0.00	£0.00	£0.00	66,271,037.71
	NI	£17,362,464.69	£4,104,501.10	£265,764.31	£105,262.33	£39,607.51	£1,261.76	£60,590.82	£22,415.09	£387.37	£0.00	£0.00	£0.00	21,962,254.98
May-16	ROI	£49,184,916.98	£15,501,521.21	£1,127,381.20	£270,121.81	£95,679.82	£3,486.64	£68,851.15	£18,608.43	£470.47	£0.00	£0.00	£0.00	66,271,037.71
	NI	£17,362,464.69	£4,104,501.10	£265, 764.31	£105,262.33	£39,607.51	£1,261.76	£60,590.82	£22,415.09	£387.37	£0.00	£0.00	£0.00	21,962,254.98
	ROI	£68, 417, 749. 71	£27,553,403.45	£786,234.64	£143,736.91	£161,777.77	£822.69	£56,371.33	£22,936.28	£671.74	£0.00	£0.00	£0.00	97,143,704.52
Jun-16	NI	£26,623,159.66	£8,331,870.29	£208,457.12	£84,873.05	£12,863.18	£479.73	£65, 781.22	£10,545.70	£290.27	£0.00	£0.00	£0.00	35,338,320.22
	ROI	£57,935,825.17	£17,094,463.29	£1,471,499.46	£416,561.74	£228,953.88	£5,030.22	£478,630.27	£28,077.61	£475.98	£105,568.09	£0.00	£0.00	77,765,085.71
Jul-16	NI	£21,413,999.73	£4,706,369.93	£356,309.07	£111,802.15	£87,327.04	£1,297.05	£47,648.29	£20,761.72	£299.44	£20, 454. 46	£0.00	£0.00	26,766,268.88
	ROI	£53,990,805.17	£17,305,691.08	£1,082,679.75	£206,642.80	£45,575.08	£1,900.74	£45,391.41	£12,311.23	£322.89	£0.00	£0.00	£0.00	72,691,320.15
Aug-16	NI	£13,463,141.18	£3,676,029.87	£272,060.88	£22,683.94	£6,912.45	£294.54	£2,906.60	£2,273.87	£18.25	£0.00	£0.00	£0.00	17,446,321.58
	ROI	£60,365,808.65	£17,305,691.08	£1,381,850.46	£313,754.10	£83,238.29	£3,816.76	£47,911.41	£8,968.97	£354.53	£0.00	£2,861.23	£0.00	79,514,255.48
Sep-16	NI	£17,693,943.87	£3,676,029.87	£349,566.95	£32,666.66	£7,720.07	£412.92	£4,847.16	£1,188.42	£33.50	£0.00	£532.20	£0.00	21,766,941.62
	ROI	£64,937,764.02	£20,215,673.79	£813,429.31	£334,853.66	£96,213.40	£3,776.71	£47,334.32	£14,216.75	£359.61	£0.00	£0.00	£0.00	86,463,621.57
Oct-16	NI	£25,730,620.36	£4,935,559.58	£220,252.61	£81,663.62	£17,690.00	£978.05	£11,878.35	£2,104.44	£85.45	£0.00	£0.00	£0.00	31,000,832.46
	ROI	£79,083,041.86	£26,426,844.27	£746,953.39	£256,783.77	£97,150.99	£3,451.80	£77,643.02	£35,169.15	£618.36	£325,964.05	£0.00	£0.00	107,053,620.66
Nov-16	NI	£30,128,694.39	£6,448,578.49	£206,907.51	£173,676.38	£60,271.90	£2,148.44	£42,708.63	£23,836.40	£422.17	£834.57	£0.00	£0.00	37,088,078.88
	ROI	£91,892,862.67	£27,754,182.60	£986, 254. 46	£431,619.50	£110,272.39	£6,055.55	£98,070.16	£32,223.23	£1,076.34	£505,299.63	£0.00	£0.00	121,817,916.53
Dec-16	NI	£33,787,693.11	£6,963,652.60	£260,893.62	£238,761.61	£53, 464. 74	£2,658.52	£27,575.46	£12,836.78	£304.21	£775.23	£0.00	£0.00	41,348,615.88
	ROI	£71,678,885.81	£27,768,345.87	£756,389.76	£157,498.92	£96,027.36	£2,212.62	£63,104.42	£38,920.56	£719.17	£0.00	£0.00	£0.00	100,562,104.49
Jan-17	NI	£24,623,245.15	£6,418,062.31	£203,136.05	£105,611.21	£32,330.86	£1,272.30	£50,004.40	£12,723.31	£166.24	£0.00	£0.00	£0.00	31,446,551.83
	ROI	£68, 417, 749. 71	£27,553,403.45	£786,234.64	£143,736.91	£161,777.77	£822.69	£56,371.33	£22,936.28	£671.74	£0.00	£0.00	£0.00	97,143,704.52
Feb-17	NI	£26,623,159.66	£8,331,870.29	£208,457.12	£84,873.05	£12,863.18	£479.73	£65,781.22	£10,545.70	£290.27	£0.00	£0.00	£0.00	35,338,320.22

Table 24 – Total Charges by Month

Mark	et	Energy	Capacity	M+4 Energy	M+4 Capacity	M+4 Market Operator	M+13 Energy	M+13 Capacity	M+13 Market Operator	Ad-hoc Energy	Ad-hoc Capacity	Ad-hoc Market Operator	Total
Feb-16	ROI	€45,263,558.04	€22,785,032.30	€71,204.73	€469,504.52	€120,827.10	€2,298.60	€168,670.97	€17,161.82	€409.35	€0.00	€0.00	€68,898,667.43
LED-TO	NI	€16,138,572.90	€5,672,214.93	€22,437.26	€24,123.83	€9,213.97	-€275.84	€11,014.82	€3,591.14	€59.13	€0.00	€0.00	€21,880,952.14
Mar-16	ROI	€45,576,733.11	€21,729,626.52	€256,964.95	€0.00	€2,213.11	€34,217.09	€0.00	€140.55	€104,929.14	€0.00	€69.37	€67,704,893.84
INIAI-10	NI	€17,860,759.81	€5,776,150.05	€92,747.29	€0.00	€556.70	€16,666.86	€0.00	€79.45	€2.26	€0.00	€20.36	€23,746,982.78
Apr-16	ROI	€42,783,609.22	€14,666,602.66	€270,868.61	€95, 779. 49	€3,486.64	€70,280.71	€18,875.44	€440.06	€0.00	€0.00	€0.00	€57,909,942.83
Apr-10	NI	€17,390,686.96	€4,751,740.09	€105,176.58	€39,633.85	€1,261.80	€59,561.31	€22,324.84	€380.36	€0.00	€0.00	€0.00	€22,370,765.79
	ROI	€42,783,609.22	€14,666,602.66	€270,868.61	€95,779.49	€3,486.64	€70,280.71	€18,875.44	€440.06	€0.00	€0.00	€0.00	€57,909,942.83
May-16	NI	€17,390,686.96	€4,751,740.09	€105,176.58	€39,633.85	€1,261.80	€59,561.31	€22,324.84	€380.36	€0.00	€0.00	€0.00	€22,370,765.79
	ROI	€72,035,479.90	€27,979,553.27	€155,130.29	€146,308.11	€822.54	€52,898.05	€23,287.43	€672.03	€0.00	€0.00	€0.00	€100,394,151.62
Jun-16	NI	€27,677,996.42	€8,012,556.21	€84,963.22	€26,404.97	€479.76	€26,710.73	€10,373.95	€304.45	€0.00	€0.00	€0.00	€35,839,789.71
	ROI	€53,840,170.28	€17,104,842.75	€415,112.37	€247,294.27	€5,027.94	€81,626.06	€27,799.39	€410.18	€208,424.28	€0.00	€0.00	€71,930,707.52
Jul-16	NI	€20,282,958.20	€4,658,773.71	€111,871.11	€72,753.11	€1,297.25	€52,180.96	€20,969.56	€283.82	€27,450.94	€0.00	€0.00	€25,228,538.66
	ROI	€47,925,137.80	€17,191,335.52	€205,102.11	€45,376.26	€1,900.83	€46,132.09	€12,064.34	€323.00	€0.00	€0.00	€0.00	€65,427,371.95
Aug-16	NI	€13,904,887.07	€3,784,287.20	€26,983.41	€6,959.89	€294.55	€2,874.89	€2,261.38	€18.45	€0.00	€0.00	€0.00	€17,728,566.84
	ROI	€57,725,046.88	€17,191,335.52	€316,785.33	€82,962.59	€4,207.29	€47,913.59	€8,957.12	€354.44	€0.00	€295.52	€0.00	€75,377,858.28
Sep-16	NI	€15,918,157.70	€3,784,287.20	€32,790.23	€7,927.66	€416.78	€4,847.59	€1,185.01	€33.38	€0.00	€2,875.40	€0.00	€19,752,520.95
	ROI	€69,972,953.07	€20,863,182.68	€338,586.57	€95,502.31	€4,333.45	€87,892.25	€14,736.13	€359.59	€0.00	€0.00	€0.00	€91,377,546.05
Oct-16	NI	€25,586,214.40	€4,376,394.83	€77,787.35	€18,365.43	€977.30	€11,874.98	€1,647.25	€85.65	€0.00	€0.00	€0.00	€30,073,347.19
	ROI	€83,487,123.38	€26,395,539.72	€257,668.44	€80,165.18	€3,418.32	€94,355.82	€39,305.46	€618.26	€301,690.28	€0.00	€72.04	€110,659,956.90
Nov-16	NI	€31,306,401.54	€6,468,679.78	€173,737.66	€74,786.08	€2,148.38	€43,017.39	€20,271.13	€422.26	€832.79	€0.00	€0.00	€38,090,297.01
	ROI	€95,266,581.65	€27,572,460.28	€447,482.30	€114,736.82	€6,025.28	€97,017.33	€32,733.66	€1,076.70	€496,715.14	€0.00	€1,512.38	€124,036,341.54
Dec-16	NI	€35,841,749.90	€6,989,191.13	€197,537.73	€49,301.94	€2,219.49	€25,889.47	€12,309.63	€304.11	€87.68	€0.00	€0.00	€43,118,591.08
	ROI	€75,626,838.95	€26,766,502.24	€158,454.05	€90,014.92	€2,220.87	€57,510.67	€43,928.85	€718.84	€0.00	€0.00	€0.00	€102,746,189.39
Jan-17	NI	€25,518,177.37	€7,218,837.74	€105,159.01	€37,420.47	€1,201.46	€13,624.71	€8,406.28	€166.14	€0.00	€0.00	€0.00	€32,902,993.18
	ROI	€72,035,479.90	€27,979,553.27	€155,130.29	€146,308.11	€822.54	€52,898.05	€23,287.43	€672.03	€0.00	€0.00	€0.00	€100,394,151.62
Feb-17	NI	€27,677,996.42	€8,012,556.21	€84,963.22	€26,404.97	€479.76	€26,710.73	€10,373.95	€304.45	€0.00	€0.00	€0.00	€35,839,789.71

Table 25 - Total Payments by Month

Appendix H: Full Balancing Costs

Historical figures for full Balancing Costs of both the Trading and Capacity Markets, for the current financial year (October to September), are provided below. Information related to periods before this is available in previous Monthly Market Operator Reports.

- Positive values indicate Payments were greater than Charges.
- Negative values indicate Charges were greater than Payments.

Trading Market

Date Of Invoice	Week No	SEM Balancing Costs	VAT Balancing Costs	
02/10/2015	38	-€1,655,942.38	€ 162,994.80	
09/10/2015	39	-€1,135,216.68	€177,381.90	
16/10/2015	40	€507,903.08	€106,382.04	
23/10/2015	41	€681,099.48	€131,096.53	
30/10/2015	42	€405,933.93	-€25,867.40	
06/11/2015	43	€559,788.60	€38,427.78	
13/11/2015	44	-€49,013.58	€13,013.70	
20/11/2015	45	€760,249.70	€98,639.75	
27/11/2015	46	€808,399.38	€71,687.58	
04/12/2015	47	€466,243.69	-€300,749.94	
11/12/2015	48	€897,437.38	-€534,740.45	
18/12/2015	49	€141,592.08	-€388,379.01	
30/12/2015	50	€878,459.85	-€160,949.17	
05/01/2016	51	€838,626.05	-€0	
08/01/2016	52	€1,134,591.97	-€0	
03/01/2016	1	€615,047.23	-€0	
22/01/2016	2	€1,273,552.21	-€0	
29/01/2016	3	€1,174,521.30	-€0	
05/02/2016	4	€504,528.98	-€0	
12/02/2016	5	€856,861.27	-€0	
19/02/2016	6	€92,167.26	-€0	
26/02/2016	7	€255,104.63	-€0	
04/03/2016	8	-€265,963.47	-€0	
11/03/2016	9	€256,130.58	-€0	
21/03/2016	10	-€13,382.85	-€0	
25/03/2016	11	€531,976.18	-€0	
01/04/2016	12	-€35,023.74	-€0	
08/04/2016	13	-€2,353.02	-€0	
15/04/2016	14	-€1,306,455.65	-€0	
22/04/2016	15	-€1,078,232.88	-€0	
29/04/2016	16	-€316,904.19	-€0	
06/05/2016	17	€225,399.35	-€0	
13/05/2016	18	-€852,085.24	-€0	
20/05/2016	19	-€1,030,542.65	-€0	
27/05/2016	20	-€835,814.27	-€0	
03/06/2016	21	-€1,224,851.34	-€0	
10/06/2016	22	-€1,362,326.06	-€0	
17/06/2016	23	-€334,215.24	-€0	
24/06/2016	24	-€735,443.16	-€0	
01/07/2016	25	-€875,900.06 -€0		
08/07/2016	26	-€911,184.06	-€0	
15/07/2016	27	-€1,059,451.72	-€0	

Date Of Invoice	Week No	SEM Balancing Costs	VAT Balancing Costs
22/07/2016	28	-€859,485.92	-€0
29/07/2016	29	-€407,934.96	-€0
05/08/2016	30	-€186,586.75	-€0
12/08/2016	31	-€117,429.10	-€0
19/08/2016	32	-€511,694.11	-€0
26/08/2016	33	-€338,852.43	-€0
02/09/2016	34	-€945,476.51	-€0
09/09/2016	35	-€544,556.24	-€0
16/09/2016	36	-€636,434.36	-€0
23/09/2016	37	-€1,029,609.73	-€0
30/09/2016	38	€15,000.54	-€0
7/10/2016	39	€224,128.80	-€0
14/10/2016	40	€4,791,387.54	-€0
21/10/2016	41	€1,447,919.59	-€0
28/10/2016	42	€968,340.03	-€0
04/11/2016	43	€949,596.13	-€0
11/11/2016	44	€965,954.97	-€0
18/11/2016	45	€3,223,731.55	-€0
25/11/2016	46	€1,696,852.72	-€0
02/12/2016	47	€1,750,562.49	-€0
09/11/2016	48	€1,701,789.33	-€0
16/12/2016	49	€1,977,683.44	-€0
23/12/2016	50	€1,018,317.35	-€0
30/12/2016	51	€2,542,783.75	-€0
06/01/2017	52	€2,133,795.88	-€0
13/01/2017	1	€1,890,580.08	-€0
20/01/2017	2	€2,124,557.97	-€0
27/01/2017	3	€1,716,277.00	-€0
03/02/2017	4	€1,885,524.05	-€0
10/02/2017	5	€2,343,110.28	-€0
17/02/2017	6	€2,386,227.52	-€0
24/02/2017	7	€1,550,781.62	-€0

Table 25 – Full Balancing Costs for Trading Charges and Payments

Note: SEM Balancing Costs are provided based on daily exchange rates; VAT Balancing Costs are based on the Invoicing Date Trading Day exchange rate. VAT Balancing costs exclude Currency Cost related VAT.

Capacity Market

Invoice Month	SEM Balancing Costs	VAT Balancing Costs
October 2015	-€340.35	-€ 7,800.91
November 2015	-€386.53	€20,938.81
December 2015	-€421.62	€0
January 2016	-€365.96	€0
February 2016	-€324.58	€0

Invoice Month	SEM Balancing Costs	VAT Balancing Costs
March 2016	-€349.99	€0
April 2016	-€246.89	€0
May 2016	-€232.99	€0
June 2016	-€251.6	€0
July 2016	-€202.38	€0
August 2016	-€250.61	€0
September 2016	-€263.46	€0
October 2016	-€373.17	€0
November 2016	-€395.27	€0
December 2016	-€400.31	€0
January 2017	-€345.12	€0
February 2017	-€284.026	€0

 Table 26 - Balancing Costs for Capacity Settlement

Note: SEM Capacity Balancing Costs and VAT Balancing Costs are provided based on Annual Capacity exchange rate. VAT Balancing costs exclude Currency Cost related VAT.

Appendix I: MSP Algorithms

The Market Operator has two different certified solvers used to determine Unit Commitment. These solvers use the Lagrangian Relaxation (LR) and Mixed Integer Programming (MIP) methodologies.

The primary algorithm used in the SEM is Lagrangian Relaxation (LR). Under certain schedule outcomes this solution is compared to results achieved using MIP. The SEMO policy on the use of MIP has been updated and is available from the SEMO website <u>here</u>.

Historical information on runs and dates where the MIP algorithm has been used for published results is provided below.

Month	Ex-Ante	Ex-Ante 2	Ex-Post Indicative	Ex-Post Initial	Within Day
October 2015	<u>-</u>	Ξ	<u> </u>	<u>-</u>	<u>04/10/2015</u>
November 2015	<u>16/11/2015</u>	<u>30/11/2015</u>	<u>26/11/2015</u>	<u>-</u>	-
December 2015	-	08/12/2015 17/12/2015 21/12/2015	08/12/2015 10/12/2015 11/12/2015 14/12/2015	<u>14/12/2015</u> <u>17/12/2015</u>	-
January 2016	-	<u>05/02/2016</u> <u>13/01/2016</u>	<u>07/01/2016</u> <u>08/01/2016</u>	<u>08/02/2016</u> <u>26/01/2016</u>	-
February 2016	<u>-</u>	-	<u>-</u>	-	<u>10/02/2016</u>
<u>March 2016</u>	<u>-</u>	<u>28/03/2016</u>	<u>10/03/2016</u>	<u>10/03/2016</u>	=
<u>April 2016</u>	-	-	<u>-</u>	-	=
<u>May 2016</u>	<u>-</u>	-	<u>-</u>	-	<u>-</u>

Month	Ex-Ante	Ex-Ante 2	Ex-Post Indicative	Ex-Post Initial	Within Day
<u>June 2016</u>	<u>-</u>	<u>-</u>	<u>-</u>	<u>15/06/2016</u>	-
<u>July 2016</u>	<u>-</u>	<u>-</u>	<u>-</u>	1	-
<u>Aug 2016</u>	Ξ.	=	Ξ.	<u>16/08/2016</u>	-
<u>Sept 2016</u>	<u>-</u>	<u>10/09/2016</u> <u>11/09/2016</u> <u>14/09/2016</u>	Ξ	<u>04/09/2016</u> <u>11/09/2016</u>	<u>11/09/2016</u> 24/09/2016
<u>Oct 2016</u>	<u>-</u>	<u>03/10/2016</u> 26/10/2016	02/10/2016 12/10/2016 24/10/2016 28/10/2016	04/10/2016 07/10/2016 08/10/2016 24/10/2016 25/10/2016	01/10/2016 25/10/2016 26/10/2016 28/10/2016
<u>Nov 2016</u>	=	<u>25/11/2016</u>	=	<u>01/11/2016</u> <u>17/11/2016</u>	<u>10/11/2016</u> 23/11/2016 29/11/2016 30/11/2016
<u>Dec 2016</u>	<u>08/12/2016</u>	06/12/2016 08/12/2016 13/12/2016 15/12/2016 21/12/2016	01/12/2016 12/12/2016 15/12/2016 15/12/2016	04/12/2016 16/12/2016 18/12/2016 20/12/2016 22/12/2016	<u>08/12/2016</u> <u>09/12/2016</u>
Jan 2017	<u>29/01/2017</u> <u>31/01/2017</u>	03/01/2017 26/01/2017 29/01/2017 31/01/2017		01/01/2017 23/01/2017 28/01/2017 30/01/2017	<u>12/01/2017</u> <u>31/01/2017</u>
<u>Feb 2017</u>		06/02/2017 13/02/2017 19/02/2017	04/02/2017 08/02/2017 17/02/2017 28/02/2071	01/02/2017 05/02/2017 08/02/2017 11/02/2017	04/02/2017 07/02/2017 20/02/2017 25/02/2017

Table 27 - MIP Algorithms

Operational Date	Trade Date	Run Type	LR Peak SMP	MIP Peak SMP	Published
08/10/2015	04/10/2015	EP2	€1,000	€71.89	MIP
15/11/2015	16/11/2015	EA1	€524.42	€207.35	MIP
27/11/2015	26/11/2015	EP1	€1,000	€219.39	MIP
29/11/2015	30/11/2015	EA2	€1,000	€169.45	MIP

07/12/2015 $08/12/2015$ $EA2$ $€1,000$ $€279.06$ MIP $09/12/2015$ $08/12/2015$ $EP1$ $€1,000$ $€279.06$ MIP $11/12/2015$ $10/12/2015$ $EP1$ $€1,000$ $€279.06$ MIP $12/12/2015$ $11/12/2015$ $EP1$ $€1,000$ $€279.06$ MIP $15/12/2015$ $11/12/2015$ $EP1$ $€1,000$ $€279.06$ MIP $16/12/2015$ $11/12/2015$ $EP2$ $€1,000$ $€279.06$ MIP $18/12/2015$ $11/12/2015$ $EP2$ $€1,000$ $€239.06$ MIP $20/12/2015$ $21/12/2015$ $EP2$ $€1,000$ $€151.53$ MIP $21/12/2015$ $17/12/2015$ $EP2$ $€513.81$ $€412.60$ MIP $04/01/2016$ $05/01/2016$ $EP2$ $€1,000$ $€279.06$ MIP $09/01/2016$ $08/01/2016$ $EP1$ $€1,000$ $€279.06$ MIP $12/01/2016$ $08/01/2016$ $EP2$ $€1,000$ $€279.06$ MIP $12/01/2016$ $08/01/2016$ $EP2$ $€1,000$ $€279.06$ MIP $10/02/2016$ $10/02/2016$ $EP2$ $€1,000$ $€170.51$ MIP $11/03/2016$ $10/03/2016$ $EP2$ $€1,000$ $€170.51$ MIP $11/03/2016$ $10/03/2016$ $EP2$ $€1,000$ $€170.58$ MIP $11/03/2016$ $10/03/2016$ $EP2$ $€1,000$ $€179.85$ MIP $11/03/2016$ $10/03/2016$ $EP2$ $€1,000$ $€179.36$ MIP $10/09/2016$							
11/12/2015 $10/12/2015$ $EP1$ $€1,000$ $€279.06$ MIP $12/12/2015$ $11/12/2015$ $EP1$ $€1,000$ $€255.40$ MIP $15/12/2015$ $14/12/2015$ $EP1$ $€1,000$ $€203.01$ MIP $16/12/2015$ $11/12/2015$ $EP2$ $€1,000$ $€203.01$ MIP $18/12/2015$ $11/12/2015$ $EP2$ $€1,000$ $€435.61$ MIP $20/12/2015$ $21/12/2015$ $EP2$ $€513.81$ $€412.60$ MIP $04/01/2016$ $05/01/2016$ $EP2$ $€1,000$ $€10.00$ MIP $08/01/2016$ $07/01/2016$ $EP1$ $€1,000$ $€279.06$ MIP $12/01/2016$ $07/01/2016$ $EP2$ $€1,000$ $€279.06$ MIP $12/01/2016$ $08/01/2016$ $EP2$ $€1,000$ $€279.06$ MIP $12/01/2016$ $08/01/2016$ $EP2$ $€1,000$ $€279.06$ MIP $10/02/2016$ $10/02/2016$ $EP2$ $€1,000$ $€176.75$ MIP $11/03/2016$ $10/03/2016$ $EP2$ $€1,000$ $€179.38$ MIP $14/03/2016$ $10/03/2016$ $EP2$ $€1,000$ $€179.38$ MIP $14/03/2016$ $15/06/2016$ $EP2$ $€1,000$ $€179.38$ MIP $10/09/2016$ $15/06/2016$ $EP2$ $€1,000$ $€179.38$ MIP $10/09/2016$ $10/09/2016$ $EP2$ $€1,000$ $€179.38$ MIP $10/09/2016$ $10/09/2016$ $EP2$ $€1,000$ $€179.38$ MIP $10/09/2016$ <	07/12/2015	08/12/2015	EA2	€1,000	€279.06	MIP	
$12/12/2015$ $11/12/2015$ $EP1$ $\in 1,000$ $\in 255.40$ MIP $15/12/2015$ $14/12/2015$ $EP1$ $\in 1,000$ $\in 279.06$ MIP $16/12/2015$ $17/12/2015$ $EA2$ $\in 1,000$ $\in 203.01$ MIP $18/12/2015$ $14/12/2015$ $EP2$ $\in 1,000$ $\in 435.61$ MIP $20/12/2015$ $21/12/2015$ $EA2$ $\in 1,000$ $\in 151.53$ MIP $21/12/2015$ $17/12/2015$ $EP2$ $\in 513.81$ $\in 412.60$ MIP $04/01/2016$ $05/01/2016$ $EA2$ $\in 1,000$ $\in 207.75$ MIP $08/01/2016$ $08/01/2016$ $EP1$ $\in 1,000$ $\in 279.06$ MIP $12/01/2016$ $08/01/2016$ $EP2$ $\in 1,000$ $\in 279.06$ MIP $12/01/2016$ $08/01/2016$ $EP2$ $\in 1,000$ $\in 279.06$ MIP $10/02/2016$ $10/02/2016$ $EP2$ $\in 1,000$ $\in 279.06$ MIP $10/02/2016$ $10/02/2016$ $EP2$ $\in 1,000$ $\in 279.06$ MIP $11/03/2016$ $10/02/2016$ $EP2$ $\in 1,000$ $\in 179.38$ MIP $11/03/2016$ $10/02/2016$ $EP2$ $\in 1,000$ $\in 79.76$ MIP $20/08/2016$ $10/09/2016$ $EP2$ $(E100)$ $\in 37.82$	09/12/2015	08/12/2015	EP1	€1,000	€238.81	MIP	
$15/12/2015$ $14/12/2015$ $EP1$ $\in 1,000$ $\in 279.06$ MIP $16/12/2015$ $17/12/2015$ $EA2$ $\in 1,000$ $\in 203.01$ MIP $18/12/2015$ $14/12/2015$ $EP2$ $\in 1,000$ $\in 435.61$ MIP $20/12/2015$ $21/12/2015$ $EA2$ $\in 1,000$ $\in 151.53$ MIP $21/12/2015$ $17/12/2015$ $EP2$ $\in 513.81$ $\in 412.60$ MIP $04/01/2016$ $05/01/2016$ $EA2$ $\in 1,000$ $\in 1,000$ MIP $08/01/2016$ $07/01/2016$ $EP1$ $\in 1,000$ $\in 207.75$ MIP $09/01/2016$ $08/01/2016$ $EP1$ $\in 1,000$ $\in 279.06$ MIP $12/01/2016$ $08/01/2016$ $EP2$ $\in 1,000$ $\in 279.06$ MIP $12/01/2016$ $08/01/2016$ $EP2$ $\in 1,000$ $\in 279.06$ MIP $10/02/2016$ $08/01/2016$ $EP2$ $\in 1,000$ $\in 279.06$ MIP $11/03/2016$ $10/02/2016$ WD1 $\in 1,000$ $\in 179.85$ MIP $11/03/2016$ $10/03/2016$ $EP2$ $\in 1,000$ $\in 179.85$ MIP $11/03/2016$ $10/03/2016$ $EP2$ $\in 1,000$ $\in 279.06$ MIP $20/08/2016$ $10/09/2016$ $EP2$ $(E100)$ $\in 279.06$ MIP $20/08/2016$ $10/09/2016$ $EP2$ $(E100)$ $\in 279.06$ MIP $20/08/2016$ $10/09/2016$ $EP2$ $(E100)$ $\in 279.06$ MIP $10/09/2016$ $10/09/2016$ $EP2$ $(E100)$ $\in 276.76$ MIP<	11/12/2015	10/12/2015	EP1	€1,000	€279.06	MIP	
$16/12/2015$ $17/12/2015$ $EA2$ $\in 1,000$ $\in 203.01$ MIP $18/12/2015$ $14/12/2015$ $EP2$ $\in 1,000$ $\in 435.61$ MIP $20/12/2015$ $21/12/2015$ $EA2$ $\in 1,000$ $\in 151.53$ MIP $21/12/2015$ $17/12/2015$ $EP2$ $\in 513.81$ $\in 4412.60$ MIP $04/01/2016$ $05/01/2016$ $EP1$ $\in 1,000$ $\in 1,000$ MIP $08/01/2016$ $07/01/2016$ $EP1$ $\in 1,000$ $\in 207.75$ MIP $09/01/2016$ $08/01/2016$ $EP1$ $\in 1,000$ $\in 279.06$ MIP $12/01/2016$ $08/01/2016$ $EP2$ $\in 1,000$ $\in 279.06$ MIP $12/01/2016$ $08/01/2016$ $EP2$ $\in 1,000$ $\in 279.06$ MIP $10/02/2016$ $08/01/2016$ $EP2$ $\in 1,000$ $\in 179.85$ MIP $10/02/2016$ $10/02/2016$ $WD1$ $\in 1,000$ $\in 179.85$ MIP $14/03/2016$ $10/03/2016$ $EP2$ $\in 1,000$ $\in 179.85$ MIP $14/03/2016$ $10/03/2016$ $EP2$ $\in 1,000$ $\in 279.06$ MIP $20/08/2016$ $16/08/2016$ $EP2$ $(1,000)$ $\in 77.16$ MIP $20/08/2016$ $10/09/2016$ $EP2$ $(1,000)$ $\in 279.06$ MIP $20/08/2016$ $10/09/2016$ $EP2$ $(1,000)$ $\in 77.66$ MIP $20/08/2016$ $10/09/2016$ $EP2$ $(1,000)$ $\in 276.07$ MIP $11/09/2016$ $11/09/2016$ $EP2$ (1000) $\in 76.76$ M	12/12/2015	11/12/2015	EP1	€1,000	€255.40	MIP	
$18/12/2015$ $14/12/2015$ $EP2$ $\in 1,000$ $\in 435.61$ MIP $20/12/2015$ $21/12/2015$ $EA2$ $\in 1,000$ $\in 151.53$ MIP $21/12/2015$ $17/12/2015$ $EP2$ $\in 513.81$ $\in 4412.60$ MIP $04/01/2016$ $05/01/2016$ $EA2$ $\in 1,000$ $\in 1,000$ MIP $08/01/2016$ $07/01/2016$ $EP1$ $\in 1,000$ $\in 207.75$ MIP $09/01/2016$ $08/01/2016$ $EP1$ $\in 1,000$ $\in 279.06$ MIP $12/01/2016$ $13/01/2016$ $EA2$ $\in 1,000$ $\in 279.06$ MIP $12/01/2016$ $08/01/2016$ $EP2$ $\in 1,000$ $\in 279.06$ MIP $12/01/2016$ $08/01/2016$ $EP2$ $\in 1,000$ $\in 279.06$ MIP $10/02/2016$ $10/02/2016$ WD1 $\in 1,000$ $\in 176.75$ MIP $11/03/2016$ $10/02/2016$ WD1 $\in 1,000$ $\in 179.38$ MIP $11/03/2016$ $10/03/2016$ EP2 $\in 1,000$ $\in 179.38$ MIP $27/03/2016$ $28/03/2016$ EA2 $\in 1,000$ $\in 279.06$ MIP $20/08/2016$ $15/06/2016$ EP2 $\in 1,000$ $\in 37.82$ MIP $20/08/2016$ $10/09/2016$ EP2 $(1,000)$ $\in 37.82$ MIP $10/09/2016$ $11/09/2016$ EA2 $(\in 100)$ $\in 37.82$ MIP $10/09/2016$ $11/09/2016$ EA2 $(\in 100)$ $\in 67.67$ MIP $10/09/2016$ $11/09/2016$ EA2 $(\in 100)$ $(\in 67.67$ MIP <t< td=""><td>15/12/2015</td><td>14/12/2015</td><td>EP1</td><td>€1,000</td><td>€279.06</td><td>MIP</td><td></td></t<>	15/12/2015	14/12/2015	EP1	€1,000	€279.06	MIP	
$20/12/2015$ $21/12/2015$ $EA2$ $\in 1,000$ $\in 151.53$ MIP $21/12/2015$ $17/12/2015$ $EP2$ $\in 513.81$ $\in 412.60$ MIP $04/01/2016$ $05/01/2016$ $EA2$ $\in 1,000$ $\in 1,000$ MIP $08/01/2016$ $07/01/2016$ $EP1$ $\in 1,000$ $\in 207.75$ MIP $09/01/2016$ $08/01/2016$ $EP1$ $\in 1,000$ $\in 279.06$ MIP $12/01/2016$ $13/01/2016$ $EA2$ $\in 1,000$ $\in 279.06$ MIP $12/01/2016$ $08/01/2016$ $EP2$ $\in 1,000$ $\in 279.06$ MIP $10/02/2016$ $08/01/2016$ $EP2$ $\in 1,000$ $\in 279.06$ MIP $10/02/2016$ $10/02/2016$ KD1 $\in 1,000$ $\in 176.75$ MIP $11/03/2016$ $10/02/2016$ KD1 $\in 1,000$ $\in 179.85$ MIP $11/03/2016$ $10/03/2016$ EP2 $\in 1,000$ $\in 179.38$ MIP $27/03/2016$ $28/03/2016$ EA2 $\in 1,000$ $\in 179.38$ MIP $27/03/2016$ $15/06/2016$ EP2 $\in 1,000$ $\in 37.82$ MIP $20/08/2016$ $16/08/2016$ EP2 (100) $\in 37.82$ MIP $20/08/2016$ $10/09/2016$ EA2 $(\in 100)$ $\in 37.82$ MIP $10/09/2016$ $11/09/2016$ EA2 $(\in 100)$ $\in 67.67$ MIP $10/09/2016$ $11/09/2016$ EA2 $(\in 100)$ $\in 67.67$ MIP $11/09/2016$ $11/09/2016$ EA2 $(\in 100)$ $\in 67.67$ MIP $11/0$	16/12/2015	17/12/2015	EA2	€1,000	€203.01	MIP	
$21/12/2015$ $17/12/2015$ EP2 $\in 513.81$ $\in 412.60$ MIP $04/01/2016$ $05/01/2016$ EA2 $\in 1,000$ $\in 1,000$ MIP $08/01/2016$ $07/01/2016$ EP1 $\in 1,000$ $\in 207.75$ MIP $09/01/2016$ $08/01/2016$ EP1 $\in 1,000$ $\in 279.06$ MIP $12/01/2016$ $13/01/2016$ EA2 $\in 1,000$ $\in 279.06$ MIP $12/01/2016$ $08/01/2016$ EP2 $\in 1,000$ $\in 279.06$ MIP $30/01/2016$ $26/01/2016$ EP2 $\in 1,000$ $\in 279.06$ MIP $10/02/2016$ $10/02/2016$ WD1 $\in 1,000$ $\in 179.35$ MIP $11/03/2016$ $10/03/2016$ EP1 $\in 1,000$ $\in 179.35$ MIP $14/03/2016$ $10/03/2016$ EP2 $\in 1,000$ $\in 179.38$ MIP $27/03/2016$ $28/03/2016$ EA2 $\in 1,000$ $\in 279.06$ MIP $90/09/2016$ $16/08/2016$ EP2 $(1,000)$ $\in 37.82$ MIP $09/09/2016$ $10/09/2016$ EA2 $(\in 100)$ $\in 37.82$ MIP $09/09/2016$ $10/09/2016$ EA2 $(\in 100)$ $\in 28.68$ MIP $11/09/2016$ $11/09/2016$ EA2 $(\in 100)$ $\in 67.67$ MIP $13/09/2016$ $14/09/2016$ EA2 $(\in 100)$ $\in 7.67$ MIP $10/09/2016$ $11/09/2016$ EA2 $(\in 100)$ $\in 7.67$ MIP $10/09/2016$ $11/09/2016$ EA2 $(\in 100)$ $\in 7.67$ MIP $10/09/2016$ 1	18/12/2015	14/12/2015	EP2	€1,000	€435.61	MIP	
$04/01/2016$ $05/01/2016$ $EA2$ $\pounds 1,000$ $\pounds 1,000$ MIP $08/01/2016$ $07/01/2016$ $EP1$ $\pounds 1,000$ $\pounds 207.75$ MIP $09/01/2016$ $08/01/2016$ $EP1$ $\pounds 1,000$ $\pounds 279.06$ MIP $12/01/2016$ $13/01/2016$ $EA2$ $\pounds 1,000$ $\pounds 279.06$ MIP $12/01/2016$ $08/01/2016$ $EP2$ $\pounds 1,000$ $\pounds 279.06$ MIP $10/02/2016$ $08/01/2016$ $EP2$ $\pounds 1,000$ $\pounds 279.06$ MIP $10/02/2016$ $10/02/2016$ WD1 $\pounds 1,000$ $\pounds 279.06$ MIP $11/03/2016$ $10/02/2016$ WD1 $\pounds 1,000$ $\pounds 279.06$ MIP $11/03/2016$ $10/03/2016$ EP2 $\pounds 1,000$ $\pounds 179.38$ MIP $11/03/2016$ $10/03/2016$ EP2 $\pounds 1,000$ $\pounds 179.38$ MIP $27/03/2016$ $28/03/2016$ EA2 $\pounds 1,000$ $\pounds 279.06$ MIP $19/06/2016$ $15/06/2016$ EP2 $\pounds 1,000$ $\pounds 279.06$ MIP $20/08/2016$ $10/09/2016$ EA2 $\pounds 1,000$ $\pounds 37.82$ MIP $09/09/2016$ $10/09/2016$ EA2 $\pounds 1,000$ $\pounds 37.82$ MIP $11/09/2016$ $11/09/2016$ EA2 $\pounds 1,000$ $\pounds 37.82$ MIP $11/09/2016$ $11/09/2016$ EA2 $\pounds 1,000$ $\pounds 46.98$ MIP $11/09/2016$ $11/09/2016$ EA2 $\pounds 1,000$ $\pounds 79.61$ MIP $24/09/2016$ $24/09/2016$ WD1 $(\pounds 100)$ $\pounds 79.61$ MIP $21/09/2$	20/12/2015	21/12/2015	EA2	€1,000	€151.53	MIP	
$08/01/2016$ $07/01/2016$ $P1$ $\pounds 1,000$ $\pounds 207.75$ MIP $09/01/2016$ $08/01/2016$ $P1$ $\pounds 1,000$ $\pounds 279.06$ MIP $12/01/2016$ $13/01/2016$ $EA2$ $\pounds 1,000$ $\pounds 170.51$ MIP $12/01/2016$ $08/01/2016$ $EP2$ $\pounds 1,000$ $\pounds 279.06$ MIP $30/01/2016$ $26/01/2016$ $EP2$ $\pounds 1,000$ $\pounds 279.06$ MIP $10/02/2016$ $10/02/2016$ WD1 $\pounds 1,000$ $\pounds 179.35$ MIP $11/03/2016$ $10/03/2016$ $EP2$ $\pounds 1,000$ $\pounds 179.38$ MIP $14/03/2016$ $10/03/2016$ $EP2$ $\pounds 1,000$ $\pounds 179.38$ MIP $27/03/2016$ $28/03/2016$ $EA2$ $\pounds 1,000$ $\pounds 179.38$ MIP $20/08/2016$ $15/06/2016$ $EP2$ $\pounds 1,000$ $\pounds 279.06$ MIP $20/08/2016$ $16/08/2016$ $EP2$ $\pounds 1,000$ $\pounds 279.06$ MIP $09/09/2016$ $10/09/2016$ $EP2$ $\pounds 1,000$ $\pounds 37.82$ MIP $09/09/2016$ $10/09/2016$ $EA2$ $\pounds 548.34$ $\pounds 1,000.00$ MIP $11/09/2016$ $11/09/2016$ $EA2$ $\pounds 1,000$ $\pounds 8.68$ MIP $11/09/2016$ $11/09/2016$ $EA2$ $\pounds 1,000$ $\pounds 79.61$ MIP $11/09/2016$ $11/09/2016$ $EA2$ $\pounds 1,000$ $\pounds 4.6.98$ MIP $11/09/2016$ $11/09/2016$ $EA2$ $(\pounds 100)$ $\pounds 18.66$ MIP $10/09/2016$ $11/09/2016$ $EA2$ $(\pounds 100)$ $\pounds 18.967$ MIP<	21/12/2015	17/12/2015	EP2	€513.81	€412.60	MIP	
$09/01/2016$ $08/01/2016$ $EP1$ $\pounds 1,000$ $\pounds 279.06$ MIP $12/01/2016$ $13/01/2016$ $EA2$ $\pounds 1,000$ $\pounds 170.51$ MIP $12/01/2016$ $08/01/2016$ $EP2$ $\pounds 1,000$ $\pounds 279.06$ MIP $30/01/2016$ $26/01/2016$ $EP2$ $\pounds 1,000$ $\pounds 279.06$ MIP $10/02/2016$ $10/02/2016$ WD1 $\pounds 1,000$ $\pounds 279.06$ MIP $11/03/2016$ $10/02/2016$ WD1 $\pounds 1,000$ $\pounds 179.35$ MIP $11/03/2016$ $10/03/2016$ EP2 $\pounds 1,000$ $\pounds 179.38$ MIP $27/03/2016$ $28/03/2016$ EA2 $\pounds 1,000$ $\pounds 179.38$ MIP $20/08/2016$ $15/06/2016$ EP2 $\pounds 1,000$ $\pounds 279.06$ MIP $20/08/2016$ $16/08/2016$ EP2 $\pounds 1,000$ $\pounds 279.06$ MIP $09/09/2016$ $10/09/2016$ EP2 $\pounds 1,000$ $\pounds 279.06$ MIP $09/09/2016$ $10/09/2016$ EP2 $\pounds 1,000$ $\pounds 279.06$ MIP $11/09/2016$ $11/09/2016$ EA2 $\pounds 1,000$ $\pounds 37.82$ MIP $11/09/2016$ $11/09/2016$ EA2 $\pounds 1,000$ $\pounds 37.82$ MIP $11/09/2016$ $11/09/2016$ EA2 $\pounds 1,000$ $\pounds 4.98$ MIP $10/09/2016$ <td>04/01/2016</td> <td>05/01/2016</td> <td>EA2</td> <td>€1,000</td> <td>€1,000</td> <td>MIP</td> <td></td>	04/01/2016	05/01/2016	EA2	€1,000	€1,000	MIP	
$12/01/2016$ $13/01/2016$ $EA2$ $\pounds 1,000$ $\pounds 170.51$ MIP $12/01/2016$ $08/01/2016$ $EP2$ $\pounds 1,000$ $\pounds 279.06$ MIP $30/01/2016$ $26/01/2016$ $EP2$ $\pounds 1,000$ $\pounds 207.85$ MIP $10/02/2016$ $10/02/2016$ WD1 $\pounds 1,000$ $\pounds 176.75$ MIP $11/03/2016$ $10/03/2016$ $EP1$ $\pounds 1,000$ $\pounds 179.38$ MIP $14/03/2016$ $10/03/2016$ $EP2$ $\pounds 1,000$ $\pounds 179.38$ MIP $27/03/2016$ $28/03/2016$ $EA2$ $\pounds 1,000$ $\pounds 179.38$ MIP $20/08/2016$ $15/06/2016$ $EP2$ $\pounds 1,000$ $\pounds 279.06$ MIP $20/08/2016$ $16/08/2016$ $EP2$ $\pounds 1,000$ $\pounds 279.06$ MIP $20/08/2016$ $16/08/2016$ $EP2$ $\pounds 1,000$ $\pounds 279.06$ MIP $20/08/2016$ $10/09/2016$ $EP2$ $\pounds 1,000$ $\pounds 279.06$ MIP $20/08/2016$ $10/09/2016$ $EP2$ $\pounds 1,000$ $\pounds 279.06$ MIP $20/08/2016$ $10/09/2016$ $EP2$ $(\pounds 100)$ $\pounds 37.82$ MIP $20/08/2016$ $10/09/2016$ $EA2$ $\pounds 1,000$ $\pounds 37.82$ MIP $10/09/2016$ $11/09/2016$ $EA2$ $(\pounds 100)$ $\pounds 37.82$ MIP $11/09/2016$ $11/09/2016$ $EA2$ $(\pounds 100)$ $\pounds 67.67$ MIP $11/09/2016$ $11/09/2016$ $EA2$ $(\pounds 100)$ $\pounds 46.98$ MIP $24/09/2016$ $24/09/2016$ WD1 $(\pounds 100)$ $\pounds 37.67$ MIP	08/01/2016	07/01/2016	EP1	€1,000	€207.75	MIP	
$12/01/2016$ $08/01/2016$ $EP2$ $\in 1,000$ $\in 279.06$ MIP $30/01/2016$ $26/01/2016$ $EP2$ $\in 1,000$ $\in 207.85$ MIP $10/02/2016$ $10/02/2016$ $WD1$ $\in 1,000$ $\in 176.75$ MIP $11/03/2016$ $10/03/2016$ $EP1$ $\in 1,000$ $\in 179.85$ MIP $14/03/2016$ $10/03/2016$ $EP2$ $\in 1,000$ $\in 179.38$ MIP $27/03/2016$ $28/03/2016$ $EA2$ $\in 1,000$ $\in 179.38$ MIP $19/06/2016$ $15/06/2016$ $EP2$ $\in 1,000$ $\in 279.06$ MIP $20/08/2016$ $15/06/2016$ $EP2$ $\in 1,000$ $\in 279.06$ MIP $20/08/2016$ $16/08/2016$ $EP2$ $(1,000)$ $\in 97.16$ MIP $08/09/2016$ $04/09/2016$ $EP2$ $(1,000)$ $\in 37.82$ MIP $09/09/2016$ $10/09/2016$ $EA2$ (100) $\in 37.82$ MIP $11/09/2016$ $11/09/2016$ $EA2$ $(1,000)$ $\in 76.76$ MIP $13/09/2016$ $11/09/2016$ $EA2$ $(1,000)$ $\in 189.67$ MIP $24/09/2016$ $24/09/2016$ WD1 (100) $\in 79.61$ MIP $01/10/2016$ $01/10/2016$ WD1 (100) $\in 77.66$ MIP $03/10/2016$ $02/10/2016$ EP2 (100) $\in 213.50$ MIP $03/10/2016$ $02/10/2016$ EP2 $(670.56$ $\in 530.47$ MIP $03/10/2016$ $04/10/2016$ EP2 $(779.29$ $\in 27.06$ MIP 1	09/01/2016	08/01/2016	EP1	€1,000	€279.06	MIP	
30/01/2016 $26/01/2016$ $EP2$ €1,000€207.85MIP $10/02/2016$ WD1€1,000€176.75MIP $11/03/2016$ $10/03/2016$ EP1€1,000€179.85MIP $14/03/2016$ $10/03/2016$ EP2€1,000€179.85MIP $27/03/2016$ $28/03/2016$ EA2€1,000€179.38MIP $27/03/2016$ $28/03/2016$ EA2€1,000€179.38MIP $20/08/2016$ $15/06/2016$ EP2€1,000€279.06MIP $20/08/2016$ $16/08/2016$ EP2€1,000€97.16MIP $20/08/2016$ $16/08/2016$ EP2(€100)€37.82MIP $20/08/2016$ $10/09/2016$ EA2€548.34€1,000.00MIP $10/09/2016$ $11/09/2016$ EA2(€100)€28.68MIP $11/09/2016$ $11/09/2016$ EA2€1,000€46.98MIP $13/09/2016$ $14/09/2016$ EP2(€100)€189.67MIP $24/09/2016$ $24/09/2016$ WD1(€100)€79.61MIP $02/10/2016$ $03/10/2016$ EA2(€100)€213.50MIP $03/10/2016$ $02/10/2016$ EP2€670.56€530.47MIP $11/10/2016$ $07/10/2016$ EP2€779.29€279.06MIP $11/10/2016$ $07/10/2016$ EP2€761.10€271.73MIP	12/01/2016	13/01/2016	EA2	€1,000	€170.51	MIP	
10/02/2016 $10/02/2016$ WD1€1,000€176.75MIP $11/03/2016$ $10/03/2016$ EP1€1,000€179.85MIP $14/03/2016$ $10/03/2016$ EP2€1,000€179.38MIP $27/03/2016$ $28/03/2016$ EA2€1,000€114.04MIP $19/06/2016$ $15/06/2016$ EP2€1,000€279.06MIP $20/08/2016$ $16/08/2016$ EP2€1,000€97.16MIP $20/08/2016$ $16/08/2016$ EP2€1,000€37.82MIP $08/09/2016$ $04/09/2016$ EP2(€100)€37.82MIP $09/09/2016$ $10/09/2016$ EA2€548.34€1,000.00MIP $10/09/2016$ $11/09/2016$ EA2(€100)€28.68MIP $11/09/2016$ $11/09/2016$ EA2€1,000€46.98MIP $13/09/2016$ $14/09/2016$ EA2€1,000€46.98MIP $24/09/2016$ $24/09/2016$ WD1(€100)€79.61MIP $01/10/2016$ $03/10/2016$ EA2(€100)€213.50MIP $03/10/2016$ $02/10/2016$ EP2€670.56€530.47MIP $03/10/2016$ $04/10/2016$ EP2€779.29€279.06MIP $11/10/2016$ $07/10/2016$ EP2€761.10€271.73MIP	12/01/2016	08/01/2016	EP2	€1,000	€279.06	MIP	
11/03/2016 $10/03/2016$ EP1 $€1,000$ $€179.85$ MIP $14/03/2016$ $10/03/2016$ EP2 $€1,000$ $€179.38$ MIP $27/03/2016$ $28/03/2016$ EA2 $€1,000$ $€114.04$ MIP $19/06/2016$ $15/06/2016$ EP2 $€1,000$ $€279.06$ MIP $20/08/2016$ $16/08/2016$ EP2 $€1,000$ $€97.16$ MIP $08/09/2016$ $04/09/2016$ EP2 $€1000$ $€37.82$ MIP $09/09/2016$ $10/09/2016$ EA2 $€548.34$ $€1,000.00$ MIP $10/09/2016$ $11/09/2016$ EA2 $€1000$ $€28.68$ MIP $11/09/2016$ $11/09/2016$ EA2 $€1,000$ $€46.98$ MIP $13/09/2016$ $14/09/2016$ EA2 $€1000$ $€189.67$ MIP $24/09/2016$ $24/09/2016$ WD1 $(€100)$ $€79.61$ MIP $02/10/2016$ $03/10/2016$ WD1 $€29.67$ $€174.47$ MIP $02/10/2016$ $03/10/2016$ EA2 $(€100)$ $€213.50$ MIP $03/10/2016$ $02/10/2016$ EP1 $(€100)$ $€67.66$ MIP $08/10/2016$ $04/10/2016$ EP2 $€779.29$ $€279.06$ MIP $11/10/2016$ $07/10/2016$ EP2 $€761.10$ $€271.73$ MIP	30/01/2016	26/01/2016	EP2	€1,000	€207.85	MIP	
14/03/2016 $10/03/2016$ $EP2$ $€1,000$ $€179.38$ MIP $27/03/2016$ $28/03/2016$ $EA2$ $€1,000$ $€114.04$ MIP $19/06/2016$ $15/06/2016$ $EP2$ $€1,000$ $€279.06$ MIP $20/08/2016$ $16/08/2016$ $EP2$ $€1,000$ $€97.16$ MIP $08/09/2016$ $04/09/2016$ $EP2$ $€1,000$ $€37.82$ MIP $09/09/2016$ $10/09/2016$ $EA2$ $€548.34$ $€1,000.00$ MIP $10/09/2016$ $11/09/2016$ $EA2$ $€1000$ $€28.68$ MIP $11/09/2016$ $11/09/2016$ $EA2$ $€1,000$ $€46.98$ MIP $13/09/2016$ $14/09/2016$ $EA2$ $€1000$ $€189.67$ MIP $24/09/2016$ $24/09/2016$ WD1 $(€100)$ $€79.61$ MIP $01/10/2016$ $03/10/2016$ EA2 $(€100)$ $€213.50$ MIP $03/10/2016$ $02/10/2016$ EP1 $(€100)$ $€67.66$ MIP $03/10/2016$ $04/10/2016$ EP2 $€670.56$ $€530.47$ MIP $11/10/2016$ $07/10/2016$ EP2 $€779.29$ $€279.06$ MIP $12/10/2016$ $08/10/2016$ EP2 $€761.10$ $€271.73$ MIP	10/02/2016	10/02/2016	WD1	€1,000	€176.75	MIP	
$27/03/2016$ $28/03/2016$ $EA2$ $\in 1,000$ $\in 114.04$ MIP $19/06/2016$ $15/06/2016$ $EP2$ $\in 1,000$ $\in 279.06$ MIP $20/08/2016$ $16/08/2016$ $EP2$ $\in 1,000$ $\in 97.16$ MIP $08/09/2016$ $04/09/2016$ $EP2$ $(\in 100)$ $\in 37.82$ MIP $09/09/2016$ $10/09/2016$ $EA2$ $(\in 100)$ $\in 28.68$ MIP $10/09/2016$ $11/09/2016$ $EA2$ $(\in 100)$ $\in 28.68$ MIP $11/09/2016$ $11/09/2016$ $EA2$ $(\in 100)$ $\in 67.67$ MIP $13/09/2016$ $14/09/2016$ $EA2$ $(\in 100)$ $\in 189.67$ MIP $15/09/2016$ $11/09/2016$ $EP2$ $((100))$ $(\in 79.61)$ MIP $01/10/2016$ $01/10/2016$ WD1 $((100))$ $(\in 79.61)$ MIP $01/10/2016$ $01/10/2016$ WD1 $((100))$ $(\in 79.61)$ MIP $03/10/2016$ $02/10/2016$ EP2 $((100))$ $(\in 213.50)$ MIP $03/10/2016$ $02/10/2016$ EP2 $((100))$ $(\in 67.66)$ MIP $03/10/2016$ $04/10/2016$ EP2 $((100))$ $((100))$ $((100))$ $((100))$ $08/10/2016$ $04/10/2016$ EP2 $((100))$ $((100))$ $((100))$ $((100))$ $03/10/2016$ $02/10/2016$ EP2 $((100))$ $((100))$ $((10))$ $03/10/2016$ $04/10/2016$ EP2 $((100))$ $((10)))$ $((10))$ $03/10/2016$ $04/10/2016$ EP2 <t< td=""><td>11/03/2016</td><td>10/03/2016</td><td>EP1</td><td>€1,000</td><td>€179.85</td><td>MIP</td><td></td></t<>	11/03/2016	10/03/2016	EP1	€1,000	€179.85	MIP	
19/06/201615/06/2016EP2 \in 1,000 \in 279.06MIP20/08/201616/08/2016EP2 \in 1,000 \in 97.16MIP08/09/201604/09/2016EP2 $(\in$ 100) \in 37.82MIP09/09/201610/09/2016EA2 \in 548.34 \in 1,000.00MIP10/09/201611/09/2016EA2 $(\in$ 100) \in 28.68MIP11/09/201611/09/2016WD1 $(\in$ 100) \in 67.67MIP13/09/201614/09/2016EA2 \in 1,000 \in 446.98MIP15/09/201611/09/2016EP2 $(\in$ 100) \in 79.61MIP24/09/201624/09/2016WD1 $(\in$ 100) \in 79.61MIP01/10/201601/10/2016WD1 \in 629.67 \in 174.47MIP03/10/201602/10/2016EP2 $(\in$ 100) \in 213.50MIP03/10/201602/10/2016EP2 \in 670.56 \in 530.47MIP11/10/201607/10/2016EP2 \notin 779.29 \notin 279.06MIP12/10/201608/10/2016EP2 \notin 761.10 \notin 271.73MIP	14/03/2016	10/03/2016	EP2	€1,000	€179.38	MIP	
$20/08/2016$ $16/08/2016$ $EP2$ $\pounds 1,000$ $\pounds 97.16$ MIP $08/09/2016$ $04/09/2016$ $EP2$ $(\pounds 100)$ $\pounds 37.82$ MIP $09/09/2016$ $10/09/2016$ $EA2$ $\pounds 548.34$ $\pounds 1,000.00$ MIP $10/09/2016$ $11/09/2016$ $EA2$ $(\pounds 100)$ $\pounds 28.68$ MIP $11/09/2016$ $11/09/2016$ $EA2$ $(\pounds 100)$ $\pounds 67.67$ MIP $13/09/2016$ $14/09/2016$ $EA2$ $\pounds 1,000$ $\pounds 46.98$ MIP $15/09/2016$ $11/09/2016$ $EP2$ $(\pounds 100)$ $\pounds 189.67$ MIP $24/09/2016$ $24/09/2016$ WD1 $(\pounds 100)$ $\pounds 79.61$ MIP $01/10/2016$ $01/10/2016$ WD1 $\pounds 629.67$ $\pounds 174.47$ MIP $02/10/2016$ $02/10/2016$ EP1 $(\pounds 100)$ $\pounds 67.66$ MIP $03/10/2016$ $02/10/2016$ EP1 $(\pounds 100)$ $\pounds 67.66$ MIP $03/10/2016$ $04/10/2016$ EP2 $\pounds 670.56$ $\pounds 530.47$ MIP $11/10/2016$ $07/10/2016$ EP2 $\pounds 779.29$ $\pounds 279.06$ MIP $12/10/2016$ $08/10/2016$ EP2 $\pounds 761.10$ $\pounds 271.73$ MIP	27/03/2016	28/03/2016	EA2	€1,000	€114.04	MIP	
08/09/2016 $04/09/2016$ $EP2$ $(€100)$ $€37.82$ MIP $09/09/2016$ $10/09/2016$ $EA2$ $€548.34$ $€1,000.00$ MIP $10/09/2016$ $11/09/2016$ $EA2$ $(€100)$ $€28.68$ MIP $11/09/2016$ $11/09/2016$ WD1 $(€100)$ $€67.67$ MIP $13/09/2016$ $14/09/2016$ $EA2$ $€1,000$ $€46.98$ MIP $15/09/2016$ $11/09/2016$ EP2 $(€100)$ $€189.67$ MIP $24/09/2016$ $24/09/2016$ WD1 $(€100)$ $€79.61$ MIP $01/10/2016$ $01/10/2016$ WD1 $€629.67$ $€174.47$ MIP $02/10/2016$ $02/10/2016$ EP2 $(€100)$ $€7.66$ MIP $03/10/2016$ $02/10/2016$ EP1 $(€100)$ $€7.66$ MIP $08/10/2016$ $07/10/2016$ EP2 $€779.29$ $€279.06$ MIP $12/10/2016$ $08/10/2016$ EP2 $€761.10$ $€271.73$ MIP	19/06/2016	15/06/2016	EP2	€1,000	€279.06	MIP	
09/09/2016 10/09/2016 EA2 €548.34 €1,000.00 MIP 10/09/2016 11/09/2016 EA2 (€100) €28.68 MIP 11/09/2016 11/09/2016 WD1 (€100) €67.67 MIP 13/09/2016 14/09/2016 EA2 €1,000 €46.98 MIP 15/09/2016 11/09/2016 EP2 (€100) €189.67 MIP 24/09/2016 24/09/2016 WD1 (€100) €79.61 MIP 01/10/2016 01/10/2016 WD1 €629.67 €174.47 MIP 02/10/2016 03/10/2016 EA2 (€100) €67.66 MIP 03/10/2016 02/10/2016 EP1 (€100) €67.66 MIP 08/10/2016 04/10/2016 EP2 €670.56 €530.47 MIP 11/10/2016 07/10/2016 EP2 €779.29 €279.06 MIP 12/10/2016 08/10/2016 EP2 €761.10 €271.73 MIP	20/08/2016	16/08/2016	EP2	€1,000	€97.16	MIP	
10/09/2016 $11/09/2016$ EA2(€100)€28.68MIP $11/09/2016$ $11/09/2016$ WD1(€100)€67.67MIP $13/09/2016$ $14/09/2016$ EA2€1,000€46.98MIP $15/09/2016$ $11/09/2016$ EP2(€100)€189.67MIP $24/09/2016$ $24/09/2016$ WD1(€100)€79.61MIP $01/10/2016$ $01/10/2016$ WD1€629.67€174.47MIP $02/10/2016$ $03/10/2016$ EA2(€100)€213.50MIP $03/10/2016$ $02/10/2016$ EP1(€100)€67.66MIP $08/10/2016$ $04/10/2016$ EP2€670.56€530.47MIP $11/10/2016$ $07/10/2016$ EP2€779.29€279.06MIP $12/10/2016$ $08/10/2016$ EP2€761.10€271.73MIP	08/09/2016	04/09/2016	EP2	(€100)	€37.82	MIP	
11/09/2016 11/09/2016 WD1 (€100) €67.67 MIP 13/09/2016 14/09/2016 EA2 €1,000 €46.98 MIP 15/09/2016 11/09/2016 EP2 (€100) €189.67 MIP 24/09/2016 24/09/2016 WD1 (€100) €79.61 MIP 01/10/2016 01/10/2016 WD1 (€100) €79.61 MIP 02/10/2016 03/10/2016 EA2 (€100) €213.50 MIP 03/10/2016 02/10/2016 EP1 (€100) €67.66 MIP 08/10/2016 04/10/2016 EP2 €670.56 €530.47 MIP 11/10/2016 07/10/2016 EP2 €779.29 €279.06 MIP 12/10/2016 08/10/2016 EP2 €761.10 €271.73 MIP	09/09/2016	10/09/2016	EA2	€548.34	€1,000.00	MIP	
$13/09/2016$ $14/09/2016$ $EA2$ $\pounds 1,000$ $\pounds 46.98$ MIP $15/09/2016$ $11/09/2016$ $EP2$ $(\pounds 100)$ $\pounds 189.67$ MIP $24/09/2016$ $24/09/2016$ WD1 $(\pounds 100)$ $\pounds 79.61$ MIP $01/10/2016$ $01/10/2016$ WD1 $\pounds 629.67$ $\pounds 174.47$ MIP $02/10/2016$ $03/10/2016$ EA2 $(\pounds 100)$ $\pounds 213.50$ MIP $03/10/2016$ $02/10/2016$ EP1 $(\pounds 100)$ $\pounds 67.66$ MIP $08/10/2016$ $04/10/2016$ EP2 $\pounds 670.56$ $\pounds 530.47$ MIP $11/10/2016$ $07/10/2016$ EP2 $\pounds 779.29$ $\pounds 279.06$ MIP $12/10/2016$ $08/10/2016$ EP2 $\pounds 761.10$ $\pounds 271.73$ MIP	10/09/2016	11/09/2016	EA2	(€100)	€28.68	MIP	
15/09/2016 $11/09/2016$ EP2 $(€100)$ $€189.67$ MIP $24/09/2016$ $24/09/2016$ WD1 $(€100)$ $€79.61$ MIP $01/10/2016$ $01/10/2016$ WD1 $€629.67$ $€174.47$ MIP $02/10/2016$ $03/10/2016$ EA2 $(€100)$ $€213.50$ MIP $03/10/2016$ $02/10/2016$ EP1 $(€100)$ $€67.66$ MIP $08/10/2016$ $04/10/2016$ EP2 $€670.56$ $€530.47$ MIP $11/10/2016$ $07/10/2016$ EP2 $€779.29$ $€279.06$ MIP $12/10/2016$ $08/10/2016$ EP2 $€761.10$ $€271.73$ MIP	11/09/2016	11/09/2016	WD1	(€100)	€67.67	MIP	
24/09/2016 24/09/2016 WD1 (€100) €79.61 MIP 01/10/2016 01/10/2016 WD1 €629.67 €174.47 MIP 02/10/2016 03/10/2016 EA2 (€100) €213.50 MIP 03/10/2016 02/10/2016 EP1 (€100) €67.66 MIP 08/10/2016 04/10/2016 EP2 €670.56 €530.47 MIP 11/10/2016 07/10/2016 EP2 €779.29 €279.06 MIP 12/10/2016 08/10/2016 EP2 €761.10 €271.73 MIP	13/09/2016	14/09/2016	EA2	€1,000	€46.98	MIP	
01/10/2016 01/10/2016 WD1 €629.67 €174.47 MIP 02/10/2016 03/10/2016 EA2 (€100) €213.50 MIP 03/10/2016 02/10/2016 EP1 (€100) €67.66 MIP 08/10/2016 04/10/2016 EP2 €670.56 €530.47 MIP 11/10/2016 07/10/2016 EP2 €779.29 €279.06 MIP 12/10/2016 08/10/2016 EP2 €761.10 €271.73 MIP	15/09/2016	11/09/2016	EP2	(€100)	€189.67	MIP	
02/10/2016 03/10/2016 EA2 (€100) €213.50 MIP 03/10/2016 02/10/2016 EP1 (€100) €67.66 MIP 08/10/2016 04/10/2016 EP2 €670.56 €530.47 MIP 11/10/2016 07/10/2016 EP2 €779.29 €279.06 MIP 12/10/2016 08/10/2016 EP2 €761.10 €271.73 MIP	24/09/2016	24/09/2016	WD1	(€100)	€79.61	MIP	
03/10/2016 02/10/2016 EP1 (€100) €67.66 MIP 08/10/2016 04/10/2016 EP2 €670.56 €530.47 MIP 11/10/2016 07/10/2016 EP2 €779.29 €279.06 MIP 12/10/2016 08/10/2016 EP2 €761.10 €271.73 MIP	01/10/2016	01/10/2016	WD1	€629.67	€174.47	MIP	
08/10/2016 04/10/2016 EP2 €670.56 €530.47 MIP 11/10/2016 07/10/2016 EP2 €779.29 €279.06 MIP 12/10/2016 08/10/2016 EP2 €761.10 €271.73 MIP	02/10/2016	03/10/2016	EA2	(€100)	€213.50	MIP	
11/10/2016 07/10/2016 EP2 €779.29 €279.06 MIP 12/10/2016 08/10/2016 EP2 €761.10 €271.73 MIP	03/10/2016	02/10/2016	EP1	(€100)	€67.66	MIP	
12/10/2016 08/10/2016 EP2 €761.10 €271.73 MIP	08/10/2016	04/10/2016	EP2	€670.56	€530.47	MIP	
	11/10/2016	07/10/2016	EP2	€779.29	€279.06	MIP	
13/10/2016 12/10/2016 FP1 €536.13 €536.13 MIP	12/10/2016	08/10/2016	EP2	€761.10	€271.73	MIP	
	13/10/2016	12/10/2016	EP1	€536.13	€536.13	MIP	
25/10/2016 26/10/2016 EA2 €1,000 €176.89 MIP	25/10/2016	26/10/2016	EA2	€1,000	€176.89	MIP	
25/10/2016 24/10/2016 EP1 €778.40 €542.17 MIP	25/10/2016	24/10/2016	EP1	€778.40	€542.17	MIP	
25/10/2016 25/10/2016 WD1 €780.67 €184.41 MIP	25/10/2016	25/10/2016	WD1	€780.67	€184.41	MIP	
26/10/2016 26/10/2016 WD1 €520.07 €520.07 MIP	26/10/2016	26/10/2016	WD1	€520.07	€520.07	MIP	
28/10/2016 24/10/2016 EP2 €778.25 €542.17 MIP	28/10/2016	24/10/2016	EP2	€778.25			
28/10/2016 28/10/2016 WD1 €523.46 €185.11 MIP	28/10/2016	28/10/2016	WD1	€523.46	€185.11	MIP	
29/10/2016 28/10/2016 EP1 €514.56 €226.86 MIP	29/10/2016	28/10/2016	EP1	€514.56	€226.86	MIP	
29/10/2016 25/10/2016 EP2 €780.46 €436.68 MIP	29/10/2016	25/10/2016	EP2	€780.46	€436.68	MIP	
05/11/2016 01/11/2016 EP2 €512.48 €218.59 MIP	05/11/2016	01/11/2016	EP2	€512.48	€218.59	MIP	
10/11/2016 10/11/2016 WD1 €536.74 €190.70 MIP	10/11/2016	10/11/2016	WD1	€536.74	€190.70	MIP	

21/11/2016	17/11/2016		€531.95	€227.60	MIP
23/11/2016	23/11/2016	WD1	€536.74	€228.93	MIP
24/11/2016	23/11/2016	EA2	€1,000	€373.29	MIP
29/11/2016	29/11/2016	WD1	€541.87	€541.87	MIP
30/11/2016	29/11/2016	EA2	€552.76	€181.28	MIP
30/11/2016	29/11/2016	EP1	€541.87	€270.18	MIP
01/12/2016	30/11/2016	EP1	€541.59	€207.75	MIP
04/12/2016	30/11/2016	EP2	€541.59	€207.75	MIP
06/12/2016	07/12/2016	EA1	€1,000	€111.24	MIP
08/12/2016	08/12/2016	WD1	(€100)	€191.23	MIP
08/12/2016	09/12/2016	EA1	€940.08	€213.49	MIP
08/12/2016	09/12/2016	EA2	€1,000	€227.15	MIP
09/12/2016	09/12/2016	WD1	€544.89	€226.90	MIP
12/12/2016	13/12/2016	EP1	€550.08	€550.08	MIP
13/12/2016	14/12/2016	EA2	€1,000	€221.53	MIP
15/12/2016	16/12/2016	EA2	€1,000	€97.99	MIP
15/12/2016	14/12/2016	EP1	€551.72	€257.90	MIP
15/12/2016	14/12/2016	EP1	€577.68	€557.94	MIP
16/12/2016	12/12/2016	EP2	€564.56	€550.08	MIP
18/12/2016	14/12/2016	EP2	€551.72	€551.72	MIP
20/12/2016	16/12/2016	EP2	€1,000	€551.25	MIP
21/12/2016	22/12/2016	EA2	€1,000	€188.21	MIP
22/12/2016	18/12/2016	EP2	€552.30	€375.21	MIP
01/01/2017	31/12/2016	EP1	€581.16	€238.04	MIP
03/01/2017	04/01/2017	EA2	€1,000	€250.11	MIP
12/01/2017	08/01/2017	EP2	€-100	€-100	MIP
19/01/2017	18/01/2017	EA2	€1,000	€187.49	MIP
23/01/2017	22/01/2017	EP1	€546.36	€111.81	MIP
26/01/2017	27/01/2017	EA2	€1000	€225.25	MIP
26/01/2017	22/01/2017	EP2	€546.36	€101.73	MIP
28/01/2017	27/01/2017	EP1	€544.22	€544.22	MIP
30/01/2017	31/01/2017	EA2	€1000	€236.42	MIP
30/01/2017	29/01/2017	EP1	€553.05	€553.05	MIP
31/01/2017	31/01/2017	WD1	€554.03	€554.03	MIP
31/01/2017	27/01/2017	EP2	€544.22	€544.22	MIP
01/02/2017	28/01/2017	EP2	€553.13	€553.38	MIP
04/02/2017	04/02/2017	WD1	€582.64	€553.37	MIP
04/02/2017	03/02/2017		€533.92	€547.30	
05/02/2017	04/02/2017	EP1	€564.61	€553.37	MIP
06/02/2017	07/02/2017		€1,000	€122.43	
07/02/2017	07/02/2017	WD1	€552.98	€205.26	
08/02/2017	07/02/2017		€552.98	€552.98	
08/02/2017	04/02/2017		€553.37	€553.37	
11/02/2017	07/02/2017		€552.98	€552.98	
13/02/2017	14/02/2017		€1,000	€264.26	
13/02/2017	14/02/2017	EAZ	€1,000	£264.26	IVIIP

17/02/2	017 16/02/2017	EP1	€542.10	€542.10	MIP
20/02/2	017 20/02/2017	WD1	€1,000	€239.91	MIP
19/02/2	017 20/02/2017	EA2	€1,000	€103.71	MIP
25/02/2	017 25/02/2017	WD1	€543.19	€219.91	MIP
28/02/2	017 27/02/2017	EP1	€596.85	€328.07	MIP

Table 28 - MIP Vs LR Peak Price Comparison